



# Hyperconverged Infrastructure Data Centers

**Demystifying HCI** 

ciscopress.com

Sam Halabi

## FREE SAMPLE CHAPTER

SHARE WITH OTHERS

in

## Hyperconverged Infrastructure Data Centers

## **Demystifying HCI**

Sam Halabi

**Cisco Press** 

## Hyperconverged Infrastructure Data Centers

Sam Halabi

Copyright© 2019 Bassam Halabi

Published by: Cisco Press

All rights reserved. No part of this book may be reproduced or transmitted in any form or by any means, electronic or mechanical, including photocopying, recording, or by any information storage and retrieval system, without written permission from the publisher, except for the inclusion of brief quotations in a review.

01 18

Library of Congress Control Number: 2018959195

ISBN-13: 978-1-58714-510-0 ISBN-10: 1-58714-510-3

#### Warning and Disclaimer

This book is designed to provide information about hyperconverged infrastructure data centers. Every effort has been made to make this book as complete and as accurate as possible, but no warranty or fitness is implied.

The information is provided on an "as is" basis. The author, Cisco Press, and Cisco Systems, Inc. shall have neither liability nor responsibility to any person or entity with respect to any loss or damages arising from the information contained in this book or from the use of the discs or programs that may accompany it.

The opinions expressed in this book belong to the author and are not necessarily those of Cisco Systems, Inc.

#### **Trademark Acknowledgments**

All terms mentioned in this book that are known to be trademarks or service marks have been appropriately capitalized. Cisco Press or Cisco Systems, Inc., cannot attest to the accuracy of this information. Use of a term in this book should not be regarded as affecting the validity of any trademark or service mark.

#### **Feedback Information**

At Cisco Press, our goal is to create in-depth technical books of the highest quality and value. Each book is crafted with care and precision, undergoing rigorous development that involves the unique expertise of members from the professional technical community.

Readers' feedback is a natural continuation of this process. If you have any comments regarding how we could improve the quality of this book, or otherwise alter it to better suit your needs, you can contact us through email at feedback@ciscopress.com. Please make sure to include the book title and ISBN in your message.

We greatly appreciate your assistance.

Editor-in-Chief: Mark Taub	Technical Editors: Mallik Mahalingam,
Alliances Manager, Cisco Press: Arezou Gol	Aaron Kapacinskas
Product Line Manager: Brett Bartow	Editorial Assistant: Cindy J. Teeters
Managing Editor: Sandra Schroeder	Cover Designer: Chuti Prasertsith
Development Editor: Marianne Bartow	Composition: codemantra
Senior Project Editor: Lori Lyons	Indexer: Erika Millen
,	Proofreader: Lori Eby
Copy Editor: Gill Editorial Services	-

## About the Author

Sam Halabi is a well-known industry figure with many years of experience in the field of information technology, multicloud, hyperconvergence, enterprise software, and data networking. Sam is a trusted advisor, capable of establishing close relationships with customers at the executive level, linking complex technologies with business benefits. Sam has worked at major companies in the United States and international markets, where he led sales, presales, consulting, marketing, and business development efforts targeting enterprises building scalable data centers. Sam is the founder of VirtuService (www.virtuservice.com), a provider of customer service, and IT consulting in private, hybrid, public cloud, and multicloud.

Sam has authored many Cisco Press books, including the bestsellers *Internet Routing Architectures* and *Metro Ethernet*.

Follow Sam Halabi on Twitter @VirtuService.

## **About the Technical Reviewers**

Aaron Kapacinskas attended the University of California at San Diego for his undergraduate education in Mechanical Engineering. He subsequently attended Stanford University where he obtained his master's degree.

He is currently a Senior Technical Marketing Engineer at Cisco Systems, Inc., focusing on hyperconverged infrastructure as it relates to stretched deployments in synchronous replication, as well as security-related items for complex HCI deployments. He has written the *Cisco HyperFlex Hardening Guide* along with numerous white papers covering topics from encryption, native replication, and metro-level DR deployments, and is currently under patent review related to Cisco's HX replication technology.

**Mallik Mahalingam** is a Distinguished Engineer and CTO of HyperFlex product at Cisco, where he leads the technological and production direction for HyperFlex product-line.

Prior to Cisco, Mallik co-founded Springpath Inc., in 2012. Springpath built the software that was branded as Cisco HyperFlex, and he ran the company as its CEO and CTO until its acquisition by Cisco in 2017.

Prior to founding Springpath, Mallik led the core vSphere networking team at VMware, and built several features including VXLAN. As an early member of the VMware R&D team, which he joined in 2002, he built several networking and storage products during his decade of stay at VMware.

Mallik has developed several server technologies and products for enterprise markets over his 28 years of industry experience. He holds close to 80 US Patents and six published papers in leading academic conferences and journals.

## Dedication

I would like to dedicate this book to my wonderful family, who continues to endure the agonizing process of book writing.

To my beautiful wife Roula: Thank you for your support and constant encouragement and for taking on double chores so I could finish this book.

To my wonderful sons, Joe and Jason: I am very proud of your academic accomplishments in the field of computer engineering, and I thank you for keeping me plugged into the latest technologies.

Last but not least, to my loving mother Josephine: Thank you for your persistence in asking me every day whether the book was done—that by itself was a huge incentive to finish writing it.

## Acknowledgments

Special thanks to Mallik Mahalingam, CTO of the HyperFlex product and formerly cofounder and CEO of Springpath. Mallik's deep knowledge of hyperconvergence was insightful, especially in the architecture of software-defined storage and distributed file systems. I would like to thank Aaron Kapacinskas from the Cisco HyperFlex Product Management team for taking the time to thoroughly review the book and keep me up to speed on the latest in the HyperFlex development. Many thanks to Michel Khouderchah from the Cisco security business group for his input on hyperconvergence and for encouraging me to write the book. Also, special thanks to my brother Mitri Halabi for his support in the areas of data networking, hyperconvergence, and multicloud; your deep knowledge and guidance were very instrumental. Much research for this book was done by sifting through heaps of design guides, specifications, and videos, so many thanks go to all of the technology professionals out there. I do reference their work where appropriate.

This book couldn't have been possible without the support of many people on the Cisco Press team. Brett Bartow, product-line manager Pearson IT Professional Group, was instrumental in sponsoring the book and driving it to execution. Sandra Schroeder, managing editor and design manager, was masterful with book graphics. Marianne Bartow, development editor, did a wonderful job in the technical review cycle; it was a pleasure working with you. Lori Lyons, senior project editor, thank you for leading the book to success through the production cycle. Finally, many thanks to the numerous Cisco Press unknown soldiers working behind the scenes to make this book happen.

## **Contents at a Glance**

Introduction xxiv

PART I	Basics of Data Center Networking and Storage 1
Chapter 1	Data Networks: Existing Designs 3
Chapter 2	Storage Networks: Existing Designs 19
PART II	Evolution in Host Hardware and Software 63
Chapter 3	Host Hardware Evolution 65
Chapter 4	Server Virtualization 77
Chapter 5	Software-Defined Storage 95
PART III	Hyperconverged Infrastructure 105
Chapter 6	Converged Infrastructure 107
Chapter 7	HCI Functionality 117
Chapter 8	HCI Business Benefits and Use Cases 135
PART IV	Cisco HyperFlex 151
Chapter 9	Cisco HyperFlex 153
Chapter 10	Deploying, Provisioning, and Managing HyperFlex 197
Chapter 11	HyperFlex Workload Optimization and Efficiency 211
PART V	Alternative HCI Implementations 221
Chapter 12	VMware vSAN 223
Chapter 13	Nutanix Enterprise Cloud Platform 255
Chapter 14	Open Source—Compute and Storage 289
PART VI	Hyperconverged Networking 305
Chapter 15	Software-Defined Networking and Open Source 307
Chapter 16	VMware NSX 335
Chapter 17	Application-Centric Infrastructure 351

#### PART VII Public, Private, Hybrid, and Multicloud 393

- Chapter 18 The Public Cloud 395
- Chapter 19 The Private Cloud 423
- Chapter 20 Hybrid Cloud and Multicloud 439

Glossary 451

Index 475

## Contents

Introduction xxiv

PART I	Basics of Data Center Networking and Storage 1
Chapter 1	Data Networks: Existing Designs 3
	Information Technology Equipment of a Data Center 4
	Network Equipment 4
	Networking Services 4
	Traffic Redirection and Optimization 5
	Security 5
	Multitier Data Networking Architecture 6
	Logical Server Grouping 8
	Challenges of Existing Designs 9
	Oversubscription Between the Tiers 9
	Large Flat L2 Networks with Stretched VLANs 10
	Traffic Hopping Between Tiers, Inducing Latency 11
	Inter-VLAN Routing via SVI 12
	Complexity of Mechanisms Used for IPv4 Address Scarcity 12
	Private VLANs 13
	Flooding of Broadcast, Unknown Unicast, and Multicast (BUM) Traffic 15
	Loop Prevention Via Spanning Tree 16
	Firewall Overload 17
	Looking Ahead 18
Chapter 2	Storage Networks: Existing Designs 19
	The Storage View of Multitier Designs 20
	Types of Disk Drives 21
	Hard Disk Drives 22
	SATA Drives 22
	SAS Drives 23
	SAS Self-Encrypting Drives 23
	FC Drives 23
	Solid-State Drives 23
	Disk Performance 23
	Throughput or Transfer Speed 24
	Access Time 24
	Latency and IOPS 24

RAID 26 RAID 0 26 RAID 1 26 RAID 1+0 26 RAID 0+1 27 RAID 5 28 RAID 6 29 Storage Controllers 30 Logical Unit Numbers 31 Logical Volume Manager 33 Block-, File-, and Object-Level Storage 35 Block-Level Storage 35 File-Level Storage 35 Object-Based Storage 36 Storage-to-Server Connectivity 37 Direct-Attached Storage (DAS) 38 Network-Attached Storage 39 Storage Area Networks 40 Fibre Channel SANs 41 Fibre Channel Addressing 42 Fibre Channel Zoning 43 LUN Masking 43 Fibre Channel Switching 44 Multipathing 44 iSCSI SANs 46 iSCSI Addressing 47 iSCSI Network Segmentation 48 iSCSI LUN Masking 48 *iSCSI Multipathing* 48 Fibre Channel over Ethernet SANs 49 Storage Efficiency Technologies 50 Thin Provisioning 50 Snapshots 51 Traditional or Physical Snapshots 52 Copy on Write Versus Redirect on Write Logical Snapshots 52 Cloning 55

	Replication 55 Deduplication 55 File-Level or Object-Level Deduplication 56 Deduplication at the Block Level 56 Target- Versus Source-Based Deduplication 57 Inline- Versus Post-Process Deduplication 58 Local Versus Global Deduplication 58 Data Compression 58 Disk Encryption 59 Storage Tiering 59
	Caching Storage Arrays 60 Looking Ahead 61
PART II	Evolution in Host Hardware and Software 63
Chapter 3	<ul> <li>Host Hardware Evolution 65</li> <li>Advancements in Compute 65</li> <li>x86 Standard Architecture 66</li> <li>Single-, Multi-, and Many-Cores CPUs 66</li> <li>Physical Cores Versus Virtual Cores Versus Logical Cores 67</li> <li>Virtual CPU 68</li> <li>Evolution in Host Bus Interconnect 70</li> <li>Non-Volatile Memory Express 71</li> <li>Emergence of Flash-Based Products 72</li> <li>Enhancement in Flash Technology 73</li> <li>New Breed of Storage Arrays Falls Short 73</li> <li>All-Flash Arrays 73</li> <li>Hybrid Arrays 74</li> <li>Host-Based Caching 75</li> <li>Looking Ahead 75</li> </ul>
Chapter 4	Server Virtualization77The Virtualization Layer78Type 1 Hypervisor79Type 2 Hypervisor80Docker Containers80Datastores82

Virtual Machine Creation 84 LUN Configuration 84 Datastore Configuration 84 New VM Creation 84 Guest OS Assignment 85 vCPU Assignment 85 Memory Allocation 85 Adding the Network Interface Card and SCSI Controller 85 Assigning a Virtual Disk 85 Power On and OS Installation 86 Virtualization Services 86 Clusters of Servers or Nodes 86 VM Migration 87 High Availability 88 Fault Tolerance 89 Compute Load Balancing 89 Storage Migration 90 Storage Load Balancing 90 Provisioning and Management 90 Virtual Switching 90 Looking Ahead 93 References 93 Software-Defined Storage 95 SDS Objectives 96 Preserving the Legacy and Offering New Features 97 vSphere APIs for Storage Awareness (VASA) and VVols 99 Creating More Granular Volumes with VVols 100 Learning Storage Array Capabilities Through VASA 102 Integration with Storage Policy–Based Management 103 Looking Ahead 104

PART III Hyperconverged Infrastructure 105

#### Chapter 6 Converged Infrastructure 107

Chapter 5

Cisco UCS—The First Step in Convergence 108 The Converged Systems 112 Pros of Converged Systems 114 Converged Systems Cons 114 Looking Ahead 116

#### Chapter 7 HCI Functionality 117

Distributed DAS Architecture 118 Distributed Controllers 119 Scale-Out Architecture 120 HCI Performance 120 Resiliency Against Hardware Failures via Replication 121 File Systems 122 Change in the Provisioning Model 124 Hardware Acceleration 125 Networking Integration 125 Networking Policies 126 Networking Automation 126 Advanced Data Storage Functionality 127 Deduplication and Compression 128 Erasure Coding 128 Replication and Backup for Disaster Recovery 129 HCI Security 130 HCI Provisioning, Management, and Monitoring 131 Looking Ahead 133 Chapter 8 HCI Business Benefits and Use Cases 135 HCI Business Benefits 136 Fast Deployment 136 Easier-to-Scale Infrastructure 136 Enhanced IT Operational Model 137 Easier System Management 138 Public Cloud Agility in a Private Cloud 138 Higher Availability at Lower Costs 139 Low-Entry Cost Structure 139 Reduced Total Cost of Ownership 140 HCI Use Cases 140 Server Virtualization 140 DevOps 141 Virtual Desktop Infrastructure 141 Problems of VDI with Legacy Storage 143

How HCI Helps VDI 144
Remote Office Business Office (ROBO) 144
Edge Computing 146
Tier-1 Enterprise Class Applications 146
Data Protection and Disaster Recovery 148
Looking Ahead 149

#### PART IV Cisco HyperFlex 151

#### Chapter 9 Cisco HyperFlex 153

HyperFlex Physical Components 154 Cisco HyperFlex Hybrid Nodes 156 Cisco HyperFlex All-Flash Nodes 156 Cisco HyperFlex Edge Nodes 157 Cisco HyperFlex Compute-Only Nodes 157 Cisco USC Fabric Interconnect 157 Cisco UCS 6200 and 6300 Fabric Interconnect 158 Cisco UCS 6248UP 48-Port FI 158 Cisco UCS 6296UP 96-Port FI 158 Cisco UCS 6332 32-Port FI 158 Cisco UCS 6332-16UP 40-Port FI 158 Cisco C220/C240 M4/M5 Rack Servers 158 Cisco VIC MLOM Interface Card 159 Cisco UCS 5108 Blade Chassis 159 Cisco UCS B200 Blade Server 159 Cisco UCS XP Fabric Extender 159 HyperFlex Performance Benchmarks 160 Integration with UCS 162 Logical Network Design 162 Service Templates and Profiles 164 vNIC Templates 166 HyperFlex Integration with External Storage 167 Cisco's HX Data Platform 168 HX Data Platform Controller 169 HyperFlex in VMware ESXi Environment 170 HyperFlex in Hyper-V Environment 171 Docker Containers Support and Volume Driver 172

HyperFlex Data Distribution 174 HyperFlex Data Striping 176 Data Protection with Replication Factor 178 Cluster Resiliency 179 Logical Availability Zones 181 Details of Read and Write Operations 181 Log-Structured File System 181 Data Virtualization 182 The Lifecycle of a Write Operation 183 Destaging and Data Optimization 185 *The Lifecycle of a Read Operation* 186 Advanced Data Services 187 Deduplication and Compression 187 Snapshots 188 Cloning 189 Asynchronous Native Replication for DR with Remote Clusters 189 Synchronous Native Replication for DR with Stretched Clusters 190 Integration with Third-Party Backup Tools 191 HyperFlex Security 192 Securing Data-at-Rest 192 **Operational Security** 193 Complying with Security Regulations and Certifications 194 Management Security 194 Looking Ahead 195 References 195 Chapter 10 Deploying, Provisioning, and Managing HyperFlex 197 Installation Phase 197 HyperFlex Workload Profiler 199 HyperFlex Sizer 199 Management Provisioning and Monitoring 199 Cisco HyperFlex Connect HTML5 Management 200 Dashboard 200 Monitor 200 Analyze 200 Protect 201 Manage 202

VMware vSphere Management Plug-In 203 Summary Tab 203 Monitor Tab 203 Manage Tab 204 Cisco Intersight 204 Claiming the Nodes 205 Looking Ahead 209 References 210

#### Chapter 11 HyperFlex Workload Optimization and Efficiency 211

Enterprise Workload Issues 211 HyperFlex with Cisco Tetration 212 Data Collection 214 Tetration Analytics Cluster 214 Open Access 215 Using the Data 215 Cisco Workload Optimizer 216 Cisco AppDynamics 217 Looking Ahead 219 References 219

#### PART V Alternative HCI Implementations 221

#### Chapter 12 VMware vSAN 223

vSAN Physical Components 224 vSAN Hyperconvergence Software 225 The Object File System 226 vSAN Datastore 228 vSAN Storage Policies 228 Caching 232 I/O Operation Details 232 vSAN Advanced Functionality 233 Data Integrity 234 Data Encryption 234 Deduplication and Compression 235 Erasure Coding 236 Snapshots 236 Cloning 236

vSAN Replication for Disaster Recovery via Stretched Clusters 238 vSAN Backup for Disaster Recovery 241 Integration with Legacy SAN and NAS 243 vSAN iSCSI Target 243 vSAN and VVols 243 SMB and NFS Support 244 Persistent Storage for Containers 244 vSAN Management 244 Graphical Interfaces 244 Ease of Installation 245 Cloud-Connected Health Checks 245 Performance Diagnostics 245 VMware Update Manager 245 vSAN vRealize Operations and Log Insight 245 Thoughts on vSAN Versus HyperFlex 246 Hardware Comparison 247 Scaling Up 247 vSAN In-Kernel Versus Controller-Based Solutions 248 Distributed Versus Not-So-Distributed File System 249 One-to-One Versus Many-to-Many Rebuild 250 Implementations of Compute-Only Nodes 250 Advanced Data Services 251 Management Software 252 Networking 252 Looking Ahead 253 References 253 Chapter 13 Nutanix Enterprise Cloud Platform 255 Nutanix Enterprise Cloud Platform 256 ECP Hyperconvergence Software 257 Distributed Storage Fabric 257 Nutanix Cluster Components 258 Physical Drive Breakdown 260 I/O Path 261 Write I/O 261 Read I/O 262

Data Protection 262 Metadata 263 Availability Domains 263 Data Path Resiliency 264 Nutanix Advanced Functionality 264 Deduplication 264 Data Compression 265 Erasure Coding 266 Disk Balancing 266 Storage Tiering 267 Snapshots and Clones 268 Shadow Clones 269 Era Database Services 269 Backup and Restore, Replication, and Disaster Recovery 270 Metro Availability: Stretch Clustering 271 Data At Rest Encryption 272 Nutanix Acropolis Block Services 272 Nutanix Acropolis File Services 273 Support for Hyper-V 274 Docker Containers 275 Provisioning, Managing, and Monitoring 275 Infrastructure Management 276 Operational Insight 277 Nutanix Tools 278 Calm Orchestration Tool 278 The Nutanix Competitive Landscape 279 Hardware Comparison 280 Distributed Architecture 281 Log-Structured Versus Write-in-Place File System 282 Data Tiering 282 Deduplication 283 Arguments Against Post-Process Deduplication 283 Arguments Against Inline Deduplication 284 Data Locality 285 Pros of Data Locality 285 Cons of Data Locality 286 Looking Ahead 287 Reference 287

Chapter 14	Open Source—Compute and Storage 289 OpenStack 290 Nova 294 Cinder Block Storage 296 Swift 297 Proxy Server 298 Ceph 300 Looking Ahead 303 References 303
PART VI	Hyperconverged Networking 305
Chapter 15	Software-Defined Networking and Open Source 307 The SDN Background 308 The Overlay and Microsegmentation Edge 309 Host-Based Networking 310 Switch-Based Networking 312 The Switching Fabric 313 The Underlay Network 315 The Overlay Network 315 Microsegmentation in the Data Center 319 Networking Open Source Initiatives 320 Neutron 320 Neutron Server 320 Neutron Plug-Ins 321 Agents 321 OVS Architecture 322 OVN—The Open Source SDN 324 Open vSwitch 325 OVN 326 OVN Higb-Level Architecture 327 Improvements over OVS and Neutron Integration 328 State of Vendors with Open Source 331 Looking Ahead 332 References 333

#### Chapter 16 VMware NSX 335

Setting and Enforcing Policies in NSX 336 Security Groups 336 Security Policy 337 Policy Enforcement 338 The NSX Manager and Controller Cluster 339 NSX Manager 339 The NSX Controller Cluster 340 Enhancements for vDS 341 Flooding Avoidance 342 NSX L2 Switching and L3 Routing 343 NSX L2 Switching 343 NSX IP Routing 343 Distributed Logical Router 343 Handling of Multidestination Traffic 346 Basic Multicast Model with No Optimization 347 Unicast Method of Replication 348 Looking Ahead 350 Reference 350

#### Chapter 17 Application-Centric Infrastructure 351

Cisco Application-Centric Infrastructure 352 ACI Microsegmentation Constructs 353 The Endpoint Groups 353 Application Network Profile 355 Service Graphs 358 ACI Tetration Model 360 Cisco Application Policy Infrastructure Controller 360 ACI Domains 362 Virtual Machine Manager Domain 362 Physical and External Domains 364 Physical Domains 365 External Domains 365 The ACI Fabric Switching and Routing Constructs 365 Tenant 366 VRF 366 Bridge Domain 366 EPG 366

Virtual and Physical Connectivity to the ACI Fabric 367 Virtual Connectivity to the Fabric 367 Physical Connectivity to the Fabric 368 The ACI Switching and Routing Terminology 369 The ACI Underlay Network 371 Handling External Routes 372 ACI Fabric Load Balancing 373 The ACI Overlay and VXLAN 373 The VXLAN Instance ID 376 L2 Switching in the Overlay 378 L3 Switching/Routing in the Overlay 380 Multicast in the Overlay Versus Multicast in the Underlay 383 ACI Multi-PoD 383 ACI Multi-Site 384 ACI Anywhere 386 High-Level Comparison Between ACI and NSX 386 Policy Setting 387 Policy Enforcement 388 Performance Requirement for VXLAN 388 Control Plane 389 Performance of Data Forwarding 390 Automation and Visibility in the Fabric 390 Networking Learning Curve 391 Looking Ahead 392 References 392 Public, Private, Hybrid, and Multicloud 393 Chapter 18 The Public Cloud 395 The Cloud Services 395 Infrastructure as a Service 396 Platform as a Service 397 Software as a Service 397 Amazon Web Services 398 AWS Global Infrastructure with Regions and Availability Zones 399 Networking 401 Storage 404 AWS S3 Storage 405

#### Amazon Elastic Block Storage 406

PART VII

Launching Multitier Applications in AWS 409 Compute Instances 409 Amazon Machine Images 410 Security Groups 410 Identity and Access Management 411 Launching an EC2 Instance 412 Adding Volumes 414 Auto Scaling 414 Cloud Monitoring 416 Cloud Automation 416 Infrastructure as a Code 417 Software Development Kits 420 Looking Ahead 421 References 421

#### Chapter 19 The Private Cloud 423

What Is a Private Cloud? 423
Convergence and Hyperconvergence 425
Automation and Orchestration 425
Cisco UCS Director 427
UCS Director Policies 427
Virtual Data Center 429
Orchestration Concepts 430
Catalogs 431
Integration Between UCSD and HyperFlex 431
UCSD Interfaces 433
APIs and Infrastructure as a Code 434
Looking Ahead 437
References 437

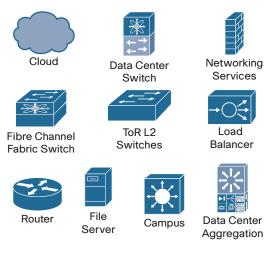
#### Chapter 20 Hybrid Cloud and Multicloud 439

Why Hybrid Cloud? 440 Why Multicloud? 442 Cisco CloudCenter 446 Looking Ahead 450 References 450

#### Glossary 451

Index 475

## **Icons Used in This Book**



## **Command Syntax Conventions**

The conventions used to present command syntax in this book are the same conventions used in Cisco's Command Reference. The Command Reference describes these conventions as follows:

- Boldface indicates commands and keywords that are entered literally as shown. In actual configuration examples and output (not general command syntax), boldface indicates commands that are manually input by the user (such as a show command).
- *Italics* indicate arguments for which you supply actual values.
- Vertical bars () separate alternative, mutually exclusive elements.
- Square brackets [] indicate optional elements.
- Braces { } indicate a required choice.
- Braces within brackets [{ }] indicate a required choice within an optional element.

**Note** This book covers multiple operating systems, and a differentiation of icons and router names indicates the appropriate OS that is being referenced. IOS and IOS XE use router names like **R1** and **R2** and are referenced by the IOS router icon. IOS XR routers will use router names like **XR1** and **XR2** and are referenced by the IOS XR router icon.

## Introduction

Hyperconverged infrastructure (HCI) is the integration of different technologies such as compute, storage and storage networking, virtualization, data networking, and automation, all under the umbrella of software-defined storage (SDS) and software-defined networking (SDN). Legacy data centers are normally built by system administrators, networking engineers, storage administrators, software virtualization engineers, and network management engineers, all working within their own area of expertise. This creates different silo groups within the same IT organization trying to optimize their own set of tasks without much visibility into the other groups. In essence, the IT professionals are segmented and find pride in being the experts in their own tasks. So here comes HCI with a paradigm shift that integrates all the different technology fields into one product—hence, the need for cross-technology knowledge.

This book approaches the HCI topic from the point of view that any individual working this field needs to have enough knowledge in all the different areas, including storage, storage networking, compute, virtualization, switching and routing, and automation. The book explains each area in the context of a legacy data center design, detailing the problem statement for the particular technology and how HCI solves the problem and to what extent. The *Hyperconverged Infrastructure Data Centers* book will be the bible for IT professionals, technical folk, and management in all technology areas. It will guide them through the decision process to move in the HCI direction.

Despite this being a Cisco Press book, this book tries to be vendor neutral by objectively comparing and contrasting the Cisco HyperFlex approach with other vendor implementations. The SDS and the distributed storage file systems that the Cisco HyperFlex HX Data platform has adopted, VMware vSAN and Nutanix Enterprise Cloud software, are described. A compare and contrast between the different SDN solutions—such as Cisco application-centric infrastructure (ACI), VMware network virtualization and security platform (NSX), and the open source Open vSwitch (OVS)/Open Virtual Network (OVN) and OpenStack are also described. This gives you enough ammunition to ask the right questions when choosing an HCI solution.

Aside from describing HCI in detail, a key aspect of this book is a comparison between HCI and public cloud services from Amazon Web Services (AWS). This book helps IT professionals, chief information officers (CIOs), and information technology (IT) managers in their decision to move into an on-premise HCI deployment versus a public cloud deployment. It describes in detail and from a technical and business aspect the pros and cons for building on-premise versus outsourcing. This book also covers products such as the Cisco CloudCenter, which facilitate the migration into a multicloud environment.

Last but not least, this book goes into detail about automation and software management by gathering information from different HCI vendors and approaching the topic from a vendor-neutral angle, allowing the reader to make a decision on existing and needed automation functionality.

## **Goals and Methods**

CIOs and IT professionals who want to simplify their IT and networking environment are now challenged with the decision of whether to move fully into the cloud, build their own HCI data centers, or both. Making such decisions depends on factors that include the scale and complexity of the CIO's and IT professionals' existing setup, the level of control over their own resources, security, availability of IT and networking resources, level of expertise, and overall fixed and recurring costs.

Because many new vendors are introducing products that offer HCI and are challenging the existing network design, the new technologies are becoming confusing to IT professionals who are trying to move into next-generation architectures while maintaining a current setup that is generating revenue. This book walks the reader step by step through the existing data center setups and the issues faced in scaling current designs. The book explains all HCI elements in detail and how to achieve high availability (HA) and scale in dealing with compute, storage, networking, and virtualization requirements. As automation becomes a key benefit of HCI, this book compares the automation functions and tools of HCI with cloud offerings from the likes of AWS and others. The objective is to provide IT administrators with a solid knowledge base across all technology areas and compare and contrast HCI offerings from different vendors. This gives you the tools to ask the right questions when you embark on the transformation of your data center into private and hybrid clouds.

## Who Should Read This Book?

HCI is the integration of compute, storage, networking, virtualization, and automation that is driven by software. In general, IT professionals are divided in their areas of expertise. Individuals are spread into focus areas that overlap:

- Servers and virtualization
- Storage
- Backup and disaster recovery (DR)
- Storage networking
- Switching and routing
- Security
- Software applications
- Automation
- DevOps

Because HCI offers a unified platform that combines all these areas in one system, the coverage between the areas will blur. Although HCI will simplify the implementation of each area, cross-knowledge between these areas is essential. This means that the audience

of this book is the sum of all system administrators, storage administrators, networking engineers, software virtualization engineers, and network management engineers. Also, because the book touches on the business aspects of HCI and the pros and cons of moving from private clouds to public clouds, IT managers and CIOs will benefit from understanding the impact that HCI has on the transformation of their data centers and the speed of deploying highly available applications.

## How This Book Is Organized

For those readers who are familiar with the author's writing style from his previous bestseller books, including *Internet Routing Architectures*, Sam Halabi emphasizes easy reading and making the difficult look easy. This book goes through a smooth progression of the topics in a storytelling style. Many of the basic concepts are laid out in advance, so you do not miss a beat and feel comfortable progressing through the chapters. It is recommended that you read the chapters in order so that you get the full benefit of this book.

Networking, storage, compute, virtualization, and automation are not easy topics and are getting more complex every day. Not only are system administrators, networking engineers, storage engineers, and virtualization engineers asked to become multifunctional, they also need to become programmers. The learning curve is huge, and many people aren't sure where to start.

Sam Halabi has put a lot of effort into putting you on the right track and giving you the launch pad into tackling HCI. His many years of experience in both vendor and system integration tracking across different technology areas make a difficult topic such as HCI sound simple. The advantages you see from this book follow:

- An easy reading style with no marketing fluff or heavy technical jargon
- Progression through the chapters from easy to advanced topics
- Comprehensive coverage of the topic at both technical and business levels
- First book to address storage, compute, virtualization, networking, and automation in detail under one umbrella to bridge the technology gap between the different IT departments
- Benefit to IT professionals trying to evaluate whether to move in the HCI direction
- Benefit to IT management, CIO, and chief technology officer (CTO) in evaluating HCI versus the public cloud
- Coverage of the latest HCI functionality
- Discussion of automation as it compares to cloud offerings such as AWS
- Comparing and contrasting of different implementations objectively and with vendor neutrality

## **Book Structure**

The book is organized into seven parts.

#### PART I: Basics of Data Center Networking and Storage

**Chapter 1, "Data Networks: Existing Designs":** This chapter describes the different networking equipment that constitutes the data center and discusses the challenges of the existing designs in meeting the needs of application-aware data centers. It covers challenges with the three-tier architecture, including oversubscription between the tiers, stretching VLANs over large L2 networks, latency of traffic crossing tiers, flooding of broadcast traffic, complexity in dealing with IPv4 address scarcity, loop prevention, and firewall overload.

**Chapter 2, "Storage Networks: Existing Designs":** This chapter presents an essential background of the different storage technologies and terminology. It describes the threetier storage network and discusses fundamental topics such as disk drives, disk speed throughput and latency, and input/output operations per second (IOPS). The chapter familiarizes you with redundant array of independent disks (RAID) systems, storage controllers, and logical unit numbers (LUNs). Block-, file-, and object-level storage are discussed, as are the different storage architectures of storage area network (SAN) with iSCSI and fibre channel, network-attached storage (NAS), and direct-attached storage (DAS). You will see an overview of storage efficiency technologies, such as thin and thick provisioning, deduplication and compression, snapshots replication and cloning, caching, disk encryption, and storage tiering.

#### PART II: Evolution in Host Hardware and Software

**Chapter 3, "Host Hardware Evolution":** Advances in processing power make an individual server more powerful than the traditional storage controllers. This chapter covers the terminology of central processing unit (CPU), virtual cores, logical cores, and virtual CPUs. It discusses the latest advancement in host bus interconnect with technologies such as Peripheral Component Interconnect express (PCIe) and Non-Volatile Memory express (NVMe). The evolution in flash memory and cache and the emergence of a new generation of flash-based storage products are covered as well.

**Chapter 4, "Server Virtualization":** This chapter gives an overview of software virtualization, hypervisors, and the difference between virtual machines (VMs) and containers. It discusses the concepts of datastores and logical volumes and shows the steps in the creation of a VM. Different virtualization services such as VM migration are explored to provide HA and fault tolerance and to provide load distribution. The chapter also explores the concepts of standard and distributed virtual switches in providing VMs with all the networking attributes of a physical switch. The definition of networking and storage policies at the VM level puts the application at the center of attention.

**Chapter 5**, **"Software-Defined Storage":** This chapter introduces SDS and its objectives in decoupling storage software from hardware. Some early implementations of SDS are discussed, but they do not meet the goals of hyperconvergence. You will also learn about some important topics such as vSphere APIs for storage awareness (VASA) and Virtual

Volumes (VVols). Such architectures, although fit in a legacy converged model with storage arrays, pave the way for giving the application better visibility into the storage capabilities and putting the application in the driver seat.

#### PART III: Hyperconverged Infrastructure

**Chapter 6, "Converged Infrastructure":** This chapter introduces the Cisco Unified Computing System (UCS) and how it changed the server, compute, and networking landscape. It led to the emergence of what is called converged infrastructure (CI). The objective of CI is to simplify data center rollouts and management with better integration between the different products that make up the converged solution. The pros and cons of deploying CI are presented to give you a feel for why the data center transformation into hyperconvergence is a must.

**Chapter 7, "HCI Functionality":** This chapter defines HCI and delves into its functionality. A detailed description of the HCI physical and logical distributed architecture is covered. Distributed data controllers create a scale-out architecture that moves away from the legacy centralized storage architecture. Data replication provides hardware resiliency and data protection. The chapter introduces the log-structured file system (LFS) and its benefits for HCI. Advanced HCI functionalities are introduced, and you learn how services such as backup and disaster recovery are native to the architecture. You also get a feel for the new provisioning, deployment, and management model that simplifies the deployment of applications and setting of policies.

**Chapter 8, "HCI Business Benefits and Use Cases":** This chapter discusses HCI business benefits as seen by CIOs and IT managers who want justification for moving from a legacy SAN and converged environment to hyperconverged. The chapter discusses the multitude of HCI use cases ranging from simple server virtualization to more complex environments. It includes details about sample applications such as DevOps, virtual desktops, remote office business office (ROBO), edge computing, tier-1 enterprise-class applications, backup, and disaster recovery.

#### PART IV: Cisco HyperFlex

**Chapter 9, "Cisco HyperFlex":** The chapter gives an overview of the Cisco HyperFlex platform and its physical components. It discusses the integration between HyperFlex and UCS through the use of service profiles and templates. A detailed description of the HX Data Platform is presented, which covers the data platform controller, support for VMware ESXi, Microsoft Hyper-V, and Docker containers. The chapter also covers data distribution in the cache and capacity layers, and the life of read and write input/output (I/O). HyperFlex Advanced Data Services including deduplication and compression, snapshots, clones, synchronous replication for backup and disaster recovery, and integration with

third-party backup software vendors are described. Also discussed is HyperFlex security with the use of self-encrypting drives and the adoption of industry security standards.

**Chapter 10, "Deploying, Provisioning, and Managing HyperFlex":** This chapter covers the deployment provisioning and management of the HyperFlex platform. It includes reference tools to help with sizing the platform depending on the workload. Different software products are used to help in managing all aspects of deploying and monitoring the data services from inside the private data center as well as from the public cloud.

**Chapter 11, "HyperFlex Workload Optimization and Efficiency":** This chapter describes the different issues that face enterprise workloads, including reactive mode to growth, lack of visibility into their applications, overprovisioning, and cloud creep. Better visibility into the traffic flows and the service chain between the applications is done using the Cisco Tetration platform. The Cisco Workload Optimizer (CWOM) automation tool monitors the performance consumption of applications and matches the resources with the needs of the application. Cisco AppDynamics is an application and business monitoring platform that allows enterprises to monitor their business applications and transactions and make sure they are delivering the best performance. The platform gives root cause analysis of performance issues at the code level.

#### PART V: Alternative HCI Implementations

**Chapter 12, "VMware vSAN":** vSAN is VMware's hyperconverged software product. This chapter describes vSAN's hardware implementation, including ready nodes and integrated systems. It also introduces the vSAN hyperconvergence software, including the object file system and the input/output (I/O) operation within the cache and capacity layers. The vSAN advanced data services, such as deduplication, compression, erasure coding (EC), snapshots and clones, disaster recovery, and backup are discussed as well. In addition, the chapter covers the integration of vSAN with legacy SAN and NAS. You will also see a high-level comparison between HyperFlex and vSAN, pointing out architectural differences and giving you enough ammunition to ask the right questions from your vendors.

**Chapter 13, "Nutanix Enterprise Cloud Platform":** This chapter describes the Nutanix Enterprise Cloud Platform software components. The distributed storage fabric, read/ write I/O path, and data protection techniques are discussed. Similar to HyperFlex and vSAN, you will see a detailed description of the advanced data services, including deduplication, compression, EC, and support for backup and disaster recovery. The chapter also covers a competitive landscape, comparing the Nutanix architecture with HyperFlex, highlighting pros and cons in different areas.

Chapter 14, "Open Source—Compute and Storage": This chapter gives an overview of the open source approaches to hyperconvergence. It presents a description of OpenStack and the different components that are relevant to HCI, including Nova for Compute, Cinder for block storage, and Swift for object storage. Also, a description of important open source initiatives such as Ceph for combined block, file, and object services is presented.

#### PART VI: Hyperconverged Networking

Chapter 15, "Software-Defined Networking and Open Source": This chapter discusses SDN and its background and adoption in today's networking implementations. Hostbased and switch-based networking options are presented, with a discussion of how they compete for the networking landscape. The chapter covers the benefits of the new leaf/ spine 2-tier networking architecture. The Overlay/Virtual Extensible LAN (VXLAN), and Underlay networking models are covered, as is the important topic of microsegmentation. Open source networking via implementations from OpenStack Neutron, open source OVS, and Open Virtual Network (OVN) are also discussed.

**Chapter 16, "VMware NSX":** This chapter introduces VMware Network Virtualization and Security platform (NSX). This is VMware's solution for bringing automation, policy, and security into the networking environment. You will see a description of the NSX components, including the NSX manager and controllers cluster. In addition, you will read about the vSphere distributed switch (vDS) enhancements in support of VXLAN. Alternatively, VMware introduced a host-based networking solution by implementing IP routing using the concept of a distributed logical router (DLR) and an edge services gateway (ESG).

**Chapter 17, "Application-Centric Infrastructure":** The Cisco ACI is a measure to introduce a level of automation into setting and enforcing policies at the application level as well as configuring the switch fabric to support the connectivity requirements of the applications in the data center. This chapter describes how ACI works and presents the microsegmentation constructs, including endpoint groups (EPGs), application network profiles (ANPs), and bridge domains (BDs). The chapter covers the Application Virtual Switch (AVS) and the ACI switching and routing constructs, including overlay/VXLAN and underlay. ACI Multi-Point of Delivery (Multi-PoD), ACI Multi-Site, and ACI Anywhere concepts are also discussed. The chapter ends with a comprehensive comparison between Cisco ACI and VMware NSX, highlighting similarities and differences.

#### PART VII: Public, Private, Hybrid, and Multicloud

**Chapter 18, "The Public Cloud":** This chapter defines the different cloud models, such as infrastructure as a service (IaaS), platform as a service (PaaS), and software as a service (SaaS). It introduces services from AWS and highlights the AWS networking, storage, and compute capabilities. A description of how to launch a multitier application in AWS is presented, including initiating compute instances, identity and access management (IAM), security groups, storage, and monitoring. The chapter also covers the topic of cloud automation and the notion of infrastructure as a code.

**Chapter 19, "The Private Cloud":** This chapter describes, through the use of automation and orchestration, how to transform hyperconverged data centers into private clouds. It covers the characteristics and different models of a private cloud, distinguishing between automation and orchestration. Examples are drawn from the Cisco UCS Director (UCSD) and how it defines storage, compute, and networking policies to create service catalogs. Also discussed are the interaction between UCSD and HyperFlex and the creation of infrastructure as a code.

**Chapter 20, "Hybrid Cloud and Multicloud":** This chapter concludes the book with a definition of the hybrid cloud and multicloud and a description of the use cases and benefits. It draws on products from Cisco Systems to allow the ease of migration of applications and services between the different clouds. The chapter briefly presents the Cisco CloudCenter and its ability to decouple the application from the underlying cloud and orchestrating applications over private as well as public clouds. Finally, this chapter summarizes the HyperFlex hyperconvergence ecosystem and how it integrates with CloudCenter.

## **Figure Credits**

Figures 9-3 and 9-4 "Hyperconverged Infrastructure with Consistent High Performance for Virtual Machines." Tony Palmer and Kerry Dolan, March 2017, The Enterprise Strategy Group, Inc.

Figures 9-5, 9-9 © Cisco Systems, Inc.

Figures 10-1 to 10-3 © Cisco Systems, Inc.

Figure 10-4 VSphere Web Client © 2018 VMware, Inc.

Figures 10-5 to 10-8 © Cisco Systems, Inc.

Figure 11-1 © Cisco Systems, Inc.

Figures 17-4, 17-5, 17-10, 17-14 to 17-16, © Cisco Systems, Inc.

Figures 18-1 to 18-8 Amazon Web Services, Inc.

Figure 19-3 © Cisco Systems, Inc.

## PART I

# Basics of Data Center Networking and Storage

#### Chapter 1 Data Networks: Existing Designs

#### Chapter 2 Storage Networks: Existing Designs

Data Center Networking and Storage went through many evolutions. However, when discussing the latest and greatest technologies, many assume that enterprises already went through major overhauls and that the network is on par with the latest on the market. The fact is that marketing always superseded engineering by leaps. While it is easy to draw the most efficient architectures in PowerPoint, it takes months of planning before network, compute, and storage professionals can attempt a network change. And when the decision is made, it takes many more months, or maybe years, before a network goes through a major overhaul. Add to this the many justifications to management on why new equipment is needed and why tweaking the current network does not do the job.

The point is that many networks are still built with older technologies and are not to the point of adopting newer technologies. So before getting into hyperconvergence, it helps to go back to the basics of data center designs—from both a networking and storage perspectives—to understand some of the existing challenges and why you need to move to newer architectures.

Chapter 1 discusses the data networks, existing designs, starting by listing the networking components, discussing multitier architectures, and exploring the existing networking challenges. While this might be basic for a networking engineer, virtualization and storage engineers will appreciate some of the networking intricacies.

Chapter 2 covers the storage multitier architecture and storage basics from types of disks, storage networking alternatives, the different storage file systems, and the data services deployed by enterprises. While this chapter might be familiar to storage engineers, some of the basics are not so obvious to virtualization and networking engineers.

This page intentionally left blank

# Chapter 1

# Data Networks: Existing Designs

This chapter covers the following key topics:

- Information Technology Equipment of a Data Center: A highlight of networking equipment that constitutes the data center. This includes network equipment such as switches and routers, network services equipment including traffic optimization with load balancers, wide area network (WAN) optimizers, and security equipment such as firewalls.
- Multitier Data Networking Architecture: Describes the three-tier data networking architecture from access to aggregation and core. It discusses the placement of networking services and the logical server grouping for multitier applications.
- Challenges of Existing Designs: Discusses challenges with the three-tier architecture, such as oversubscription between the tiers, stretching virtual local area networks (VLANs) over large L2 networks, latency of traffic crossing tiers, flooding of broadcast traffic, complexity in dealing with IPv4 address scarcity, loop prevention, and firewall overload.

The existing networking designs in today's data centers, with all their flaws, served their purpose providing robust infrastructures. Some of the largest data centers were built based on networking architectures that are now called *legacy*. However, the shift in traffic patterns, the introduction of server virtualization, and the introduction of multitier applications challenge the existing designs. This chapter discusses the existing network equipment and services and how they are deployed. It also goes into detail about the challenges of the current designs in scaling to meet the needs of application-aware data centers.

# Information Technology Equipment of a Data Center

There are different types of data centers depending on their particular usage. Enterprise data centers normally house customer-facing applications such as web servers as well as the applications and services needed for the day-to-day operation of the enterprise. Such applications include email servers, enterprise resource planning (ERP), customer relationship management (CRM), and relational databases. Other larger data centers operated by cloud service providers (CSPs) house many software applications that are sold as a service to enterprises and consumers that connect to the data center over the Internet or private lines. Although data centers differ in size and functionality, the basic blocks for compute, storage, networking, and software applications remain the same. Although data centers contain many elements, such as facility management, physical security, power, cooling, and so on, this book covers only the information technology (IT) equipment of the data center in the context of data center convergence and hyperconvergence, which is defined later. The basic IT equipment of a data center falls under the categories of network equipment and networking services.

### **Network Equipment**

Network equipment encompasses the basic switching and routing equipment of two layers:

- Layer 2 (L2): Switches that work at the Media Access Control (MAC) and VLAN levels
- Layer 3 (L3): Switches and routers that work at the Internet Protocol (IP) level

This chapter does not go into the details of switching and routing, but Chapter 15, "Software-Defined Networking and Open Source," discusses underlay and overlay networks that essentially combine L2 and L3 networking to allow the mobility of applications between different servers and virtual machines.

It is worth noting that the word *networking* normally describes both data networking and storage networking. The difference between data networking and storage networking becomes clearer in the next sections.

In the context of data networking, switches and routers have different types of interfaces—ranging from Fast Ethernet to 1 Gigabit Ethernet (GE), 10 GE, 25 GE, 40 GE, 50 GE, and 100 GE—that connect the local area network (LAN). In the context of storage networking, switches also have 2 Gbps, 4 Gbps, and 8 Gbps fibre channel (FC) interfaces that connect the storage area network (SAN).

### **Networking Services**

Networking services in the data center are standalone appliances, software running on hardware modules inside network equipment, or software running inside servers. Because data centers are moving toward a hyperconverged space, most of these services will eventually move from standalone appliances and become more integrated into the hyperconverged equipment. Networking services are grouped as either traffic redirection and optimization or security.

#### Traffic Redirection and Optimization

Traffic redirection involves redirecting the traffic to a certain target based on certain criteria, such as port numbers inside the Transmission Control Protocol (TCP) / Internet Protocol (IP) packets, or based on actual traffic content, or other. There are a lot of products in this space that offer different functionality such as load balancing, WAN optimization, content switching and caching, TCP optimization, Secure Sockets Layer (SSL) offload, data compression, and so on. A sample of such products includes load balancers and WAN optimizers.

#### Load Balancers

Server load balancing (SLB) distributes traffic across multiple servers to get better server utilization and higher availability for applications. Applications are normally spread over multiple servers in the same data center or multiple data centers for higher fault tolerance. The client trying to reach an application points only to one target—such as a URL or an IP address that is directed to the load balancer. Once the traffic reaches the LB, it distributes the traffic to different servers according to the rules or criteria. LBs work at layer 4 (L4) to balance traffic based on information in transport and session layer protocols, such as IP, TCP, File Transfer Protocol (FTP), and User Datagram Protocol (UDP), or they work at layer 7 (L7) based on information in application layer protocols, such as on Hypertext Transfer Protocol (HTTP) headers and cookies. LBs balance traffic based on various algorithms, such as round robin, response time, and sending traffic to healthy servers only.

#### WAN Optimizers

WAN optimizers efficiently carry traffic over WAN links. Because most data centers are connected through the WAN to service providers or to other data centers in the case of large enterprises or CSPs, it becomes crucial to make the most of the WAN link bandwidth. The WAN optimizers make sure that traffic is prioritized and bandwidth is adequately allocated. They also perform data compression, traffic shaping, and data deduplication.

#### Security

Securing the data and transactions between clients and a data center is extremely important, whether the access to the data center is done from the Internet toward an enterprise or from within the enterprise itself. The security terminology and functionality in the industry are overwhelming. Security is done via standalone appliances or software that covers these different areas:

- Packet firewalls
- Proxy firewalls
- Stateful inspection firewalls
- Next-generation firewalls that work at the application level

- VPN with encryption and decryption
- Network address translation (NAT)
- Intrusion detection systems (IDSs)
- Intrusion prevention systems (IPSs)
- Access key and token management
- Protection against denial of service (DoS) attacks

The term *unified threat management (UTM)* combines some of the functionality just mentioned into one product. For the purposes of this book, let's refer to the security functions as firewall (FW), which can encompass one or many of the functionalities. Now let's examine a sample description of the main FW functionality.

#### Firewall

FWs constitute the first entry point from the Internet into the data center, and they allow only authorized users to enter the data center while blocking unauthorized users. They are applied within the enterprise campus to secure traffic between the different departments of the same enterprise. They are also applied at the server level to allow appropriate access between clients, applications, and databases.

There are different types of firewalls. The most basic ones are packet-based firewalls that allow or deny traffic based on source and destination IP address, TCP port numbers, and direction of traffic. These are comparable with the access control lists (ACLs) on routers that basically deny or allow inbound or outbound traffic from an IP address and port. With the sophistication of attacks based on IP addresses and port numbers, more advanced firewalls do stateful inspection and track the progress of the full TCP session, not just the port number. Also, next-generation firewalls (NGFWs) work at the application level and track traffic based on the application itself. For example, an FW can track a Structured Query Language (SQL) session toward a database and allow or deny access based on an IP address and application type being SQL. Other applications of such firewalls are filtering traffic based on HTTP headers and the content itself.

As you move toward a hyperconverged data center where servers, storage, and network equipment are collapsed into one product, the layer where you apply networking services becomes important because it makes or breaks the network. Things can get complicated with virtualized environments where applications move around between different servers and security policies have to follow. As you'll see later, networking services are moving toward being applied at the application level.

## **Multitier Data Networking Architecture**

When networking (switching and routing) vendors talk about three-tier and two-tier designs, they are referring to how switches and routers are deployed in a data center. The traditional switching and routing layers in the legacy data center are as shown in Figure 1-1.

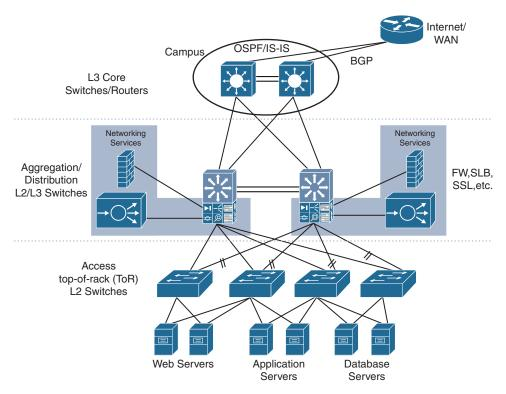


Figure 1-1 Networking View of Three-Tier Data Center

Access switches normally connect to the server network interface cards (NICs) and form the first level of data multiplexing. These are also called top-of-rack (ToR) switches because they sit on top of the rack connecting all Ethernet NICs coming from the servers within the same rack. Access switches are usually L2 switches, but they can also be L2/L3. The choice depends on cost and particular designs. L2 switches are a lot cheaper than L2/L3 switches because they deliver less functionality.

Aggregation switches, also called distribution switches, aggregate toward the core all Ethernet interfaces coming from the access switches. The aggregation switches normally work at L2. Traditionally, this layer existed because it reduced the number of "expensive" interfaces at the core router, it created a certain level of redundancy by having dual connections between the access switch and the aggregation layer (keeping in mind that aggregation switches are cheaper than core routers), and it shielded the core layer from L2 functionality. As shown later in this book, the newest designs can skip this layer and go directly from the access (now called leaf), to the core (now called spine). In this case, L3 functionality must start at access switches. The aggregation layer also offers connectivity to the networking services such as firewalls, load balancers, and others, as seen in Figure 1-1. The networking services are either standalone appliances or embedded inside the aggregation switches. Core switches/routers collect all interfaces coming from the aggregation layer and multiplex them toward the WAN or the campus LAN. Most layer 3 functionality—such as routing between subnets, running routing protocols such as Open Shortest Path First (OSPF), Intermediate System to Intermediate System (IS-IS), and Border Gateway Protocol (BGP)—is done at this layer. As discussed earlier, in the newest leaf and spine designs where there is no aggregation, the core switches connect directly to the access layer and support L2 and L3 functionality. The access switches have to do some L3 functionality as well.

### **Logical Server Grouping**

Servers are connected to access switches and grouped logically into multiple tiers, such as a web tier, an application tier, and a database tier. This distributes functionality over multiple servers, which gives higher availability to the application. Failure in one of the tiers does not affect the others. Also, a more distributed approach spreads each tier over multiple servers; for example, the web server actually runs on multiple servers located in the same data center or multiple data centers. If a web server is down, other servers absorb the load. The same distributed approach applies to application servers and database servers. As discussed earlier in this chapter, load balancers distribute the traffic between different servers based on L4 or L7 and different criteria. Figure 1-1 shows a web server, an application server, and a database server design, with load balancers distributing traffic between different servers and firewalls protecting traffic at the entry point to the data center and between the different application components.

Multitier designs require the existence of multiple servers within the same tier talking to each other and to the other tiers. This communication is normally done at L2 using a logical separation via VLANs. In the simplest form, an IP subnet is associated with a VLAN, and servers within the same subnet share the same VLAN ID and talk to each other via their MAC addresses. The VLAN is considered a broadcast domain and is isolated from other broadcast domains. This means that broadcast packets generated within a certain VLAN are contained within that VLAN. This is important in scaling the network as the number of servers and applications increase. In Figure 1-2, web servers, application servers, and database servers are grouped in different subnets, and each subnet is associated with a VLAN. There could be many web/app/database servers in the same subnet, but for simplicity, only one of each is illustrated here.

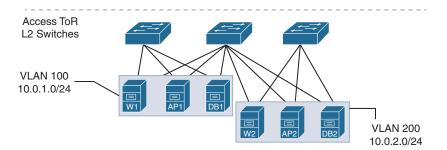


Figure 1-2 Logical Server Grouping

Servers house one or many NICs, and the NICs contain one or more Ethernet, 1 GE, 10 GE, or higher speed interfaces. The NICs are dual homed to the access switches for better redundancy and fault tolerance, and NIC ports work in active-active or active-passive modes. Servers within the same VLAN do not need to be connected to the same access switch or in the same rack; they can be connected to different access switches as long as the VLANs are extended across the network. Note that VLANs 100 and 200 stretch across the access and distribution switches.

As a simple example, subnet 10.0.1.0/24 is associated with VLAN 100 and contains web server 1 (W1), application server 1 (AP1), and database server 1 (DB1). Subnet 10.0.2.0/24 is associated with VLAN 200 and contains web servers, application servers, and database servers W2, AP2, and DB2, respectively.

### **Challenges of Existing Designs**

There are many challenges for the three-tier designs in scaling to meet the demands of today's web applications. Today's traffic patterns in the data center have changed. Traditionally, the bulk of the traffic was north-south, meaning from the Internet to the data center and from the data center to the Internet. This affects where the firewalls are placed and how VLANs are designed. With the continued growth in data and storage and with the introduction of virtualization and three-tier web/app/database architectures, traffic is shifting toward an east-west pattern that challenges the three-tier design. This presents the following challenges:

- Oversubscription between the tiers
- Large flat L2 networks with stretched VLANs
- Traffic hopping between tiers, inducing latency
- Complexity of mechanisms used for IP subnet scarcity
- Flooding of broadcast, unknown unicast, and multicast (BUM) traffic
- Loop prevention via spanning tree
- Firewall overload

These issues are described next.

#### **Oversubscription Between the Tiers**

One of the challenges of the three-tier architecture is due to oversubscription between the tiers. For example, 20 servers can be connected to an access switch via 1 GE interface, while the access switch is connected to the aggregation switch via a 10 GE interface. This constitutes a 2:1 oversubscription between the access and the aggregation layer. Traditionally, this created no problems because most of the traffic is north-south toward the Internet. Therefore, it was assumed that traffic is limited by the Internet WAN link, and oversubscription does not matter because there is ample bandwidth in the LAN. With the shift to east-west traffic, the bulk of traffic is now between the servers within the data center, so oversubscription between the access layer and the distribution layer becomes a problem. Access layer switches are normally dual homed into two aggregation layer switches. With the addition of servers, more access switches need to be deployed to accommodate the servers. In turn, more aggregation switches must be added to accommodate the access switches. Usually this is done in pods, where you duplicate the setup repeatedly. This is seen in Figure 1-3.

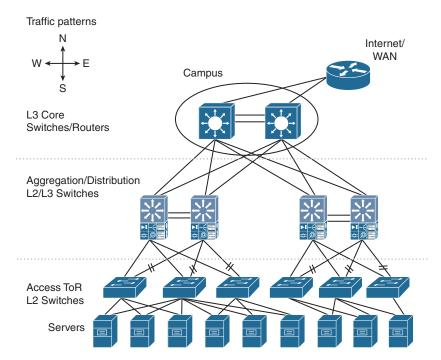


Figure 1-3 The Challenge of Scaling Three-Tier Designs

As you see, the addition of aggregation switches shifts the problem of oversubscription from access and aggregation to aggregation and core.

### Large Flat L2 Networks with Stretched VLANs

With multitier applications, traffic moves around between web servers, application servers, and databases. Also, with the introduction of server virtualization, virtual machines move around between different servers. When virtual machines move around, they have to maintain their IP addresses to maintain connectivity with their clients, so this movement happens within the same IP subnet. Because the virtual machines could land anywhere in the data center, and because the IP subnet is tied to the VLAN, VLANs must be stretched across the whole data center. Every access and distribution switch must be configured with all VLANs, and every server NIC must see traffic of all VLANs. This increases the L2 flat domain and causes inefficiencies as broadcast packets end up

touching every server and virtual machine in the data center. Mechanisms to limit L2 domains and flooding must be implemented to scale today's data centers.

### **Traffic Hopping Between Tiers, Inducing Latency**

Latency is introduced every time traffic crosses a switch or a router before it reaches the destination. The traffic path between nodes in the data center depends on whether the traffic is exchanged within the same VLAN (L2 switched) or exchanged between VLANs (L3 switched/routed).

Traffic exchanged within the same VLAN or subnet is normally switched at L2, whereas traffic exchanged between VLANs must cross an L3 boundary. Notice the following in Figure 1-4:

- Intra-VLAN east-west traffic between W1, AP1, and DB1 in VLAN 100 is L2 switched at the access layer. All are connected to switch 1 (SW1), and switch 2 (SW2) traffic is switched within those switches depending on what ports are blocked or unblocked by spanning tree.
- Intra-VLAN east-west traffic between W2, AP2, and DB2 in VLAN 200 is L2 switched at the access layer. All are connected to switch 2 (SW2), and switch 3 (SW3) traffic is switched within those switches depending on what ports are blocked or unblocked by spanning tree.
- Inter-VLAN east-west traffic between W1, AP1, and DB1 and W2, AP2, and DB2 goes to the aggregation layer to be L3 switched because traffic is crossing VLAN boundaries.

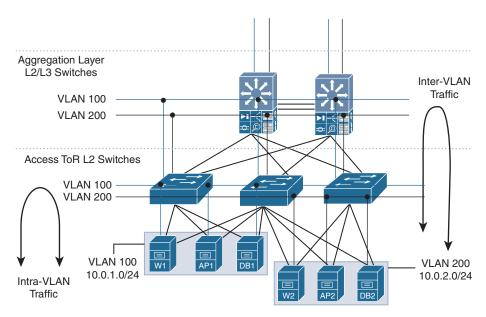


Figure 1-4 Traffic Hopping Between Tiers

Every time the traffic crosses a tier, latency is introduced, especially if the network is heavily oversubscribed. That's why it is beneficial to minimize the number of tiers and have traffic switched/routed without crossing many tiers. Legacy aggregation switches used to work at layer 2 and offload layer 3 to the L3 core; however, the latest aggregation switches support L2/L3 functions and route traffic between VLANs via mechanisms such as a switch virtual interface (SVI), which is described next.

#### Inter-VLAN Routing via SVI

An SVI is a logical interface within an L3 switch that doesn't belong to any physical port. An SVI interface is associated with a specific VLAN. L3 switches have IP L3 switching/ routing between VLANs. Think of them as logical routers that live within the switch and that have their connected SVI interfaces associated with the VLAN. This allows inter-VLAN routing on an L3 switch (see Figure 1-5).

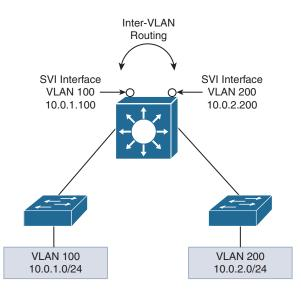


Figure 1-5 Inter-VLAN Routing via SVI

As shown earlier, traffic between VLAN 100, subnet 10.0.1.0/24, and VLAN 200 10.0.2.0/24 was L3 switched at the aggregation layer. To do so, two SVI interfaces must be defined: SVI interface for VLAN 100 with an IP address 10.0.1.100, and SVI interface for VLAN 200 with an IP address 10.0.2.200. When routing is turned on the L3 switch, traffic between the two subnets is routed. Servers within VLAN 100 use SVI 10.0.1.100 as their default gateway, and servers within VLAN 200 use SVI 10.0.2.200 as their default gateway.

### Complexity of Mechanisms Used for IPv4 Address Scarcity

Defining many subnets in a data center easily consumes the IP space that is allocated to an enterprise. IPv4 subnetting is a complex topic, and this chapter does not go into detail, but if you are starting to get lost with what 10.0.1.0/24 represents, here is a quick review.

A 10.0.1.0/24 indicates classless interdomain routing (CIDR). An IP address is 32 bits, such as a.b.c.d., where a, b, c, and d are 8 bits each. The /24 indicates that you are splitting the IP address, left to right, into a 24-bit network address and an 8-bit host address. A /24 means a subnet mask of 255.255.255.0. Therefore, 10.0.1.0/24 means that the network is 10.0.1 (24 bits) and the hosts take the last 8 bits. With 8 bits, you can have 2 to the power of 8 ( $2^8 = 255$ ) hosts, but you lose hosts 0 and 255, which have special meaning for local loopback and broadcast, respectively, and you end up with 253 hosts. 10.0.1.1 inside subnet 10.0.1.0/24 indicates host 1 inside subnet 10.0.1. You can try on your own what 10.0.1.0/27 results in.

IPv4 addresses are becoming scarce. There is a shift toward adopting IPv6 addressing, which provides a much bigger IP address space. However, so far not everyone is courageous enough to dabble into IPv6, and many enterprises still use IPv4 and mechanisms such as NAT. NAT allows the enterprise to use private IP addresses inside the enterprise and map to whatever public IP addresses they are allocated from a provider.

If a provider allocates the enterprise 128.0.1.0/27 (subnet mask 255.255.254), for example, the enterprise has practically one subnet 128.0.1.224 with 32 (2^5) hosts, but you lose 0 and 255, so the address range is from 128.0.1.225 to 128.0.1.254. Therefore, the maximum public IP addresses the enterprise has are 30 addresses inside one subnet.

If the enterprise chooses to divide the network into more subnets, it can use /29 to split the /27 range into 4 subnets (29–27 = 2, and 2^2=4) with 8 (32–29 = 3, and 2^3=8) hosts each. The subnets are 128.0.0.224, 128.0.0.232, 128.0.0.240, and 128.0.0.248. Each subnet has 8 hosts, but for every subnet, you lose 0 and 255, so you practically lose  $4\times 2 = 8$  IP addresses in the process.

As mentioned, most implementations today use private IP addresses internally and map these IP addresses to public IPs using NAT. The Internet Assigned Numbers Authority (IANA) reserved the following three CIDR blocks for private IP addresses: 10.0.0.0/8, 172.16.0.0/12, and 192.168.0.0/16. With the 128.0.1.0/27 allocation, an enterprise saves the 30 public addresses for accessing their servers publicly and uses as many private IP addresses and subnets internally.

However, early designs used what is called private VLANs to save on the IP space. Although this method is not straightforward and needs a lot of maintenance, it is still out there. This topic is covered briefly because it is revisited later in the book when discussing endpoint groups (EPGs) in Chapter 17, "Application-Centric Infrastructure."

#### Private VLANs

This is a mechanism that allows one VLAN, called a primary VLAN (PVLAN), to be split into multiple sub-VLANs, called secondary community VLANs. The IP address space within the PVLAN can now be spread over multiple secondary VLANs, which can be isolated from each other. In a way, this removes the restriction of having one subnet per VLAN, which gives more flexibility in IP address assignment. In the traditional northsouth type of traffic, this allows the same subnet to be segmented into sub-VLANs, where each sub-VLAN is its own broadcast domain, and flooding is limited. The secondary community VLANs allow hosts to talk to one another within the community. Any host from one secondary community VLAN that needs to talk to another secondary community VLAN must go through an L3 router for inter-VLAN routing. This is illustrated in Figure 1-6.

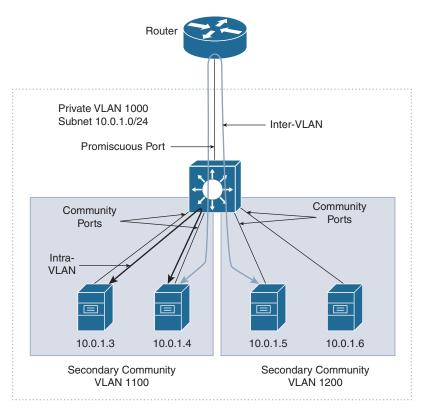


Figure 1-6 Primary and Secondary VLANs

The switch ports that connect to the hosts are community *switch ports*, whereas switch ports that connect to the router are called *promiscuous ports*. Ports within the same community talk to each other and to the promiscuous port. Ports between communities must go through the router. Note that hosts 10.0.1.3 and 10.0.1.4 belong to secondary community VLAN 1100, and hosts 10.0.1.5 and 10.0.1.6 belong to secondary community VLAN 1200. All of these hosts belong to the same IP subnet, but they are segmented by the secondary VLANs. So, although 10.0.1.4 talks directly to 10.0.1.3 through intra-VLAN switching, it needs to go through an L3 router to reach 10.0.1.5 or 10.0.1.6 through inter-VLAN routing.

The discussed example is simplistic. As you add multiple access switches and aggregation switches, you need to decide whether L3 routing is done in the aggregation layer or in the core layer. Also, as more and more sub-VLANs are created, such VLANs need to be

carried across the network and maintained on every switch. Although these methods give flexibility in decoupling subnets from VLANs, they also add extra overhead. When Cisco's implementation of EPGs is discussed, the decoupling of IP subnets from VLANs will become much clearer, and the whole deployment model will become automated as complexities are hidden from the end user.

### Flooding of Broadcast, Unknown Unicast, and Multicast (BUM) Traffic

A main issue of L2 networks is flooding of BUM traffic. Each station needs to have an IP address-to-MAC address mapping to send traffic to a certain IP address on a LAN. If a source station is trying to reach another destination station and it does not know its IP-to-MAC address mapping, an address resolution protocol (ARP) packet is sent to a broadcast address. If a VLAN is configured, then the broadcast address is flooded by a switch to all switch ports that belong to that VLAN. Whenever a device sees the ARP request for its own IP address, it responds to the source station with its MAC address. The source station that sent the original ARP request stores the IP-to-MAC address mapping in its ARP table, and from then on it uses the MAC address it learned to send traffic to the destination station. This is seen in Figure 1-7.

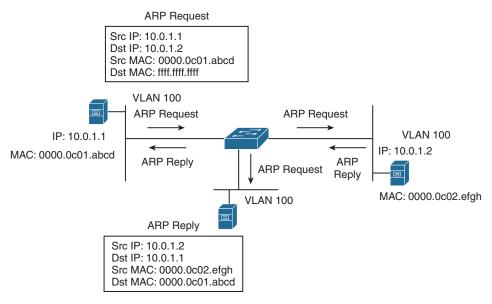


Figure 1-7 ARP Flooding

As seen in Figure 1-7, server 1 (S1) with IP 10.0.1.1 must send traffic to server 2 (S2) with IP 10.0.1.2, which is in the same subnet. The switch is configured to have subnet 10.0.1.0/24 mapped to VLAN 100. If S1 does not know the MAC address of S2, it sends an ARP request with a broadcast MAC address of ffff.ffff.ffff. If the switch does not

have the IP/MAC address mapping in its ARP table, it floods the ARP to all the ports that belong to VLAN 100. Once S2 sees the ARP, it responds with its MAC address 0000.0c02.efgh directly to S1 (0000.0c01.abcd). After that, S1, S2, and the switch update their own ARP tables.

ARP broadcast is one type of packet that is flooded. Other types could be unknown unicast or multicast. Say, for example, that S1 knows the MAC address of S2 and sends a packet to 0000.0c02.efgh; however, the switch flushed his ARP table and does not know the mapping. In that case, the switch floods that packet to all of its ports on VLAN 100 until a station replies; after that, the switch updates its ARP.

The problem of flooding consumes bandwidth, and many measures are taken to limit it. A side effect of flooding is broadcast storms that are created by loops, as discussed next.

### Loop Prevention Via Spanning Tree

The problem with L2 networks is in the potential of broadcast storms occurring in case of loops. Say that an ARP packet is flooded over all switch ports, and that packet finds its way back to the switch that flooded it because of a loop in the network. That broadcast packet circulates in the network forever. Spanning trees ensure that loops do not occur by blocking ports that contribute to the loop. This means that although some ports are active and passing traffic, others are blocked and not used. This is seen in Figure 1-8. Note that an ARP packet that is flooded by SW1 and then flooded by SW4 could return to SW1 and create a loop. To avoid this situation, spanning tree blocks the redundant paths to prevent loops from occurring and hence prevent potential broadcast storms.

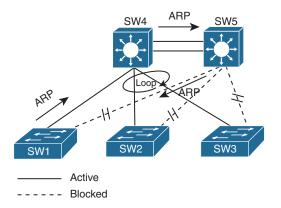


Figure 1-8 Loop Prevention Via Spanning Tree

The drawback is that expensive resources such as high-speed interfaces remain idle and unused. More efficient designs use every link and resource in the network.

#### **Firewall Overload**

Another issue with the existing three-tier design is that the firewalls that are traditionally connected to the aggregation layer become a catch for all traffic. These firewalls were originally meant to enforce policies on north-south traffic between the Internet and the data center. Because the traffic in the data center dramatically increased as east-west between the multiple application tiers, securing the data center from the inside is now essential. As such, policy enforcement for east-west traffic now must go through the same firewalls. This is seen in Figure 1-9. With practically all traffic going to the firewall, the firewall rules are enormous. Normally, administrators define such policies for a specific service, and when the service disappears, the policies remain in the firewall. For anyone who has worked with ACLs and setting firewall rules, it is well known that nobody dares to touch or delete a rule from the firewall for fear of breaking traffic or affecting an application. Moving into hyperconverged infrastructures and a two-tier design, you see how policy enforcement for applications shifts from being VLAN centric to application centric. Cisco's ACI and VMware's networking and security software product (NSX), covered later in this book, describe how policies are enforced in a hyperconverged environment.

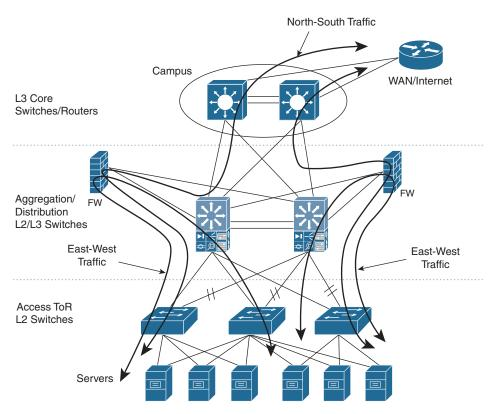


Figure 1-9 Firewall Overload

With so many issues in legacy data centers, newer data center designs are making modifications, including these:

- Moving away from the three-tier architecture to a two-tier leaf and spine architecture
- Moving L3 into the access layer and adopting L2 tunneling over L3 networks
- Implementing link aggregation technologies such as virtual port channel (vPC) and multichassis link aggregation (MLAG) to offer greater efficiency by making all links in the network active; traffic is load-balanced between different switches
- Moving firewall policies for east-west traffic from the aggregation layer to the access layer or directly attaching them to the application

The preceding enhancements and more are discussed in detail in Part VI of this book, "Hyperconverged Networking."

### **Looking Ahead**

If you look at the combined picture of data networking and storage networks, it is obvious that something must change. Storage traffic constitutes different protocols, such as Internet Small Computer System Interface (iSCSI), Network File System (NFS), Server Message Block (SMB), and others. Merging such protocols with data traffic over an oversubscribed infrastructure can have huge implications on the stability of storage access and the performance of applications. Also, networking in general needs to move from complex manual configuration to a more automated and dynamic way of network deployment. The advances in switching and routing hardware and software allow you to dramatically simplify the network and minimize the tiers. Advances in server virtualization have changed the way servers and compute are deployed in the data center, which challenges the existing storage networking designs. Hyperconvergence collapses the compute, networking, and storage tiers, offering a pay-as-you-grow approach to storage.

However, the basic needs of the enterprises do not change. Simplifying network deployments should not come at the expense of having highly available and robust networks. To understand the benefits of hyperconvergence, it helps to understand the current storage deployments and their challenges. You cannot solve a problem if you do not understand what the problem is.

Chapter 2, "Storage Networks: Existing Designs," discusses some storage basics that might be familiar to a storage administrator but challenging for a virtualization or a networking engineer. It covers the storage multitier architecture; block, file, and object file systems; storage connectivity; storage protocols and protection methods; and advanced storage functionality. Part II of this book, "Evolution in Host Hardware and Software," discusses the evolution in compute, storage, and networking that allows you to build next-generation hyperconverged data centers.

# Index

# A

ABS (Acropolis Block Services), 272 - 273acceleration, hardware, 125 access time, 24 Accolade Technology Inc., 311 **ACI** (application-centric infrastructure), 252, 312-313 ACI Anywhere, 386 APIC (Application Policy Infrastructure Controller). 360-361 domains external, 364-365 fabric connectivity, 367-369 physical, 364-365 switching and routing, 365-367, 369-371 VMM (Virtual Machine Manager), 362-364 microsegmentation constructs ANPs (application network profiles), 355–358

EPGs (endpoint groups), 353-355 service graphs, 358–359 tetration model, 360 multicast, 383 Multi-PoD (point of delivery), 383-384 Multi-Site, 384-386 NSX (network virtualization and security) compared to automation and visibility, 390-391 control plane, 389 data forwarding, 390 networking learning curve, 391 overview of, 386-387 policy setting and enforcement, 387-388 VXLAN performance, 388-389 overlay network L2 switching in, 378–380 L3 switching/routing, 380–383 overview of, 373–376 VNIDs (VXLAN Instance IDs), 376-378

overview of, 352-353 underlay network, 371-373 Acropolis Block Services, 272–273 Acropolis File Services, 273–274 Acropolis Hypervisor (AHV), 256 Acropolis OS (AOS), 274 ACS (atomic compare and swap), 263 active-active data centers, 148 address resolution protocol (ARP), 15, 315 addressing FC (fibre channel), 42 IP (Internet Protocol), 12–13 iSCSI (Internet Small Computer Interface), 47–48 MAC (media access control), 108 WWNN (World Wide Node Name), 108 advanced catalogs, 431 Advanced Host Controller Interface (AHCI), 71–72 Advanced Technology Attachment over Ethernet (AoE), 40, 50 agents, Neutron, 321-322 aggregation switches, 7 AHCI (Advanced Host Controller Interface), 71–72 AHV (Acropolis Hypervisor), 256 Alarms menu (Cisco Intersight), 209 all-flash arrays, 73-75 all-flash nodes, 156 allocation, memory, 85 alternative HCI implementations. See Nutanix ECP (Enterprise Cloud Platform); OpenStack; vSAN ALU (arithmetic logic unit), 66–67 Amazon Machine Images (AMI), 410 Amazon Web Services. See AWS (Amazon Web Services)

AMI (Amazon Machine Images), 410 ANPs (application network profiles), 355-358 Aodh. 293 AoE (Advanced Technology Attachment over Ethernet), 40, 50 AOS (Acropolis OS), 274 **APIC (Application Policy** Infrastructure Controller), 93, 360-361 APIs (application programming) interfaces) Cisco CloudCenter, 446 Cisco UCSD (USC Director) integration, 434-437 Neutron. 321 RESTful, 36, 215, 295, 297, 434–436 VMware vSAN, 244 AppDynamics, 217–219, 446 Appfog, 397 Application Mobility Fabric, 256–257 application network profiles (ANPs), 355-358 **Application Policy Infrastructure** Controller (APIC), 93, 360–361 application programming interfaces. See APIs (application programming interfaces) Application Virtual Switch (AVS), 93 application-centric infrastructure (ACI), 252, 312–313 application-specific integrated circuits (ASICs), 311 arithmetic logic unit (ALU), 66–67 ARP (Address Resolution Protocol), 15.315 arrays caching storage, 60–61 flash. 73–75 storage, 102

ASICs (application-specific integrated circuits). 311 asynchronous native replication for DR (NRDR), 189–190 atomic compare and swap (ACS), 263 automation ACI (application-centric infrastructure), 390–391 AWS (Amazon Web Services), 416 infrastructure as a code, 417 - 420SDKs (software development kits), 420–421 networking, 126-127 NSX (network virtualization and security platform), 390-391 private cloud, 425–427, 431–432 availability. See also HA (high availability) AWS (Amazon Web Services), 399-401 EBS (Elastic Block Storage), 409 Nutanix ECP (Enterprise Cloud Platform), 263–264 Avamar, 241–243 AVS (Application Virtual Switch), 93 AWS (Amazon Web Services) AMI (Amazon Machine Images), 410 availability zones, 399-401 cloud automation, 416 infrastructure as a code, 417-420 SDKs (software development kits), 420-421 cloud monitoring, 416 CloudFormation, 417–420 compute instances, 409 EC2 instances

auto scaling, 414–416 launching, 411-412 volumes, adding, 414 Glacier, 441–442 global infrastructure, 399-401 IAM (identity and access management), 411–412 networking, 401-404 overview of, 398-399 regions, 399-401 S3 (Simple Storage Service), 36 security groups, 410-411 storage EBS (Elastic Block Storage), 406-409 Glacier, 405 overview of, 404-405 RRS (Reduced Redundancy Storage), 405 S3 (Simple Storage Service), 405-406 Azure, 397

# B

B200 blade server, 159 backup, 129–130 Nutanix ECP (Enterprise Cloud Platform), 270–271 third-party backup tools, 191–192 VMware vSAN, 241–243 balancing. *See* load balancing Barbican, 292 bare-metal servers, 78–79, 396 BDs (bridge domains), 366 Berkeley Software Distribution (BSD), 312

BGP (Border Gateway Protocol), 8.308 block-level deduplication, 56-57 block-level storage, 35 blocks (Nutanix), 263-264 boot policy, 165 Border Gateway Protocol (BGP), 8.308 bridge domains (BDs), 366 Broadcom Ltd. 311 BSD (Berkeley Software Distribution), 312 buckets (S3), 405-406 BUM (broadcast, unknown unicast, and multicast) traffic, 15-16 business benefits deployment speed, 136 HA (high availability), 139 infrastructure scaling, 136–137 IT operational model, 137–138 low-entry cost structure, 139 overview of, 135-136 private cloud agility/flexibility, 138-139 system management, 138 TCO (total cost of ownership), 140 BW (Business Warehouse), 147

# С

cache vNode, 182 caching caching storage arrays, 60–61 host-based, 75 VMware vSAN, 232 Calm, 278–279 CAM (content-addressable memory), 308 Capacity Optimization Engine (COE), 265 CAPEX (capital expenditures), 127, 140, 212, 216, 399 Cassandra, 258, 260 catalogs (UCSD), 431, 432 Cavium Inc., 311 CBT (changed block tracking), 192.275 CCM (CloudCenter Manager), 448 CCO (CloudCenter orchestrator), 448 **CEE** (Converged Enhanced Ethernet), 49 Ceilometer, 293 CentOS KVM hypervisor, 256 central processing units. See CPUs (central processing units) centralized firewalls, 319 Ceph, 300–303 Cerebro, 259, 270 certifications, security, 194 CGs (consistency groups), 270 changed block tracking (CBT), 192, 275 Chef OpenStack, 292 CI (converged infrastructure), 108-116 Cinder Block Storage, 296–297 CIOs (chief information officers), 399, 442 Cisco 5108 UCS blade chassis, 159 - 160Cisco ACI (application-centric infrastructure), 312-313 Cisco AppDynamics, 217–219 Cisco application-centric infrastructure. See ACI (application-centric infrastructure)

Cisco AVS (Application Virtual Switch), 93 Cisco C220/C240 M4/M5 rack servers, 158-159 Cisco CloudCenter, 446–449 Cisco FlashStack, 112 Cisco FlexPod. 112 Cisco HyperFlex. See HyperFlex (HX) Cisco HyperFlex Connect HTML5 Management, 200–202 Cisco HyperFlex Data Platform. See HXDP (HX Data Platform) Cisco Intersight. See Intersight Cisco Nexus 1000v, 93, 321 Cisco TAC, Cisco Intersight integration with, 205 Cisco Tetration. See Tetration Cisco UCS (Unified Computing System). See UCS (Unified Computing System) Cisco Unified Computing System (UCS), 223 Cisco Validated Design (CVD), 331 Cisco VesraStack, 112 Cisco VIC MLOM interface cards, 159 Cisco VxBlock, 112 Cisco WebEx, 443 Cisco Workload Optimizer (CWOM), 216-217, 449 **Cisco/Unified Computing System** (UCS) Nexus, 321 classless interdomain routing (CIDR). See SVI (switch virtual interface) CLI (command-line interface), 244, 308 CliQr. See CloudCenter cloning, 55 HyperFlex (HX), 189 Nutanix ECP (Enterprise Cloud Platform), 268–269 VMware vSAN, 236–237

cloud bursting, 441 cloud creep, 212 cloud service providers (CSPs), 4 cloud technology. See multicloud; private cloud; public cloud CloudCenter, 446-449 CloudCenter Manager (CCM), 448 CloudCenter orchestrator (CCO), 448 CloudFormation, 417–420 Cloudkitty, 293 Cloud-Scale Acceleration Architecture, 311 CloudWatch, 416 clusters definition of. 86–87 Nutanix ECP (Enterprise Cloud Platform), 258–259, 271–272 resiliency, 179–180 VMware vSAN, 238–241 CMVP (Cryptographic Module Validation Program), 235 CNA (converged network adapter), 49 COE (Capacity Optimization Engine), 265 command-line interface (CLI), 244.308 community switch ports, 14 compression, 58-59, 128 HyperFlex (HX), 187 Nutanix ECP (Enterprise Cloud Platform), 265–266 VMware vSAN, 235 compute-only nodes, 154-155, 157, 250 - 251Config-VVol-Metadata, 101 Congress, 292 consistency groups (CGs), 270

containers Docker, 80-82 *HyperFlex* support for, 172 - 173Nutanix support for, 275 Open Virtuozzo, 80–81 persistent storage, 244 Swift. 299 content-addressable memory (CAM), 308 Contiv project, 353 control plane, 308, 389 control VM (CVM), 119, 257, 264 **Converged Enhanced Ethernet** (CEE), 49 converged infrastructure. See CI (converged infrastructure) converged network adapter (CNA), 49 converged nodes. See nodes converged systems, 112-116 COOP, 371 copy on write (COW) logical snapshots, 52-54 core switches/routers, 7 CoreOS rkt, 80–81 COW (copy on write) logical snapshots, 52–54 CPUs (central processing units) dual-core, 66–67 logical cores, 67–68 Moore's Law, 65–66 multi-core, 66-67 pCPUs (physical CPUs), 67 physical cores, 67-68 single-core, 66-67 vCPUs (virtual CPUs), 68–70 virtual cores, 67-68 x86 standard architecture, 66

CRC-32 (32-bit cyclic redundancy check), 234
CRE (generic routing encapsulation), 214
CRM (customer relationship management), 4, 146
CRUSH algorithm, 303
Cryptographic Module Validation Program (CMVP), 235
CSPs (cloud service providers), 4
Curator, 259, 261
CVD (Cisco Validated Design), 331
CVM (control VM), 119, 257, 264
CWOM (Cisco Workload Optimizer), 216–217, 449

# D

daemons, Ovsdb-vswitchd, 325-326 DAS (direct-attached storage), 38-39, 118-127 Dashboard view Cisco Intersight, 207 HyperFlex Connect HTML5 Management, 200–201 Data Center Bridging (DCB), 49 data compression. See compression data distribution cluster resiliency, 179–180 data protection via replication, 178-179 data striping, 176–177 overview of, 174-176 data encryption. See encryption data encryption keys (DEKs), 192 - 193data forwarding, 390 data locality, 175, 285-286 data networks, 4

design challenges BUM traffic flooding, 15–16 firewall overload, 17-18 flat L2 networks with stretched VLANs. 10-11 interVLAN routing via SVI, 12 *IP4 address scarcity*, 12–13 loop prevention via spanning tree. 16 oversubscription between tiers, 9-10 private VLANs, 13–15 traffic hopping between tiers, 11 - 12logical server grouping, 8–9 multitier architecture, 6-8 network equipment, 4 security, 5-6 traffic redirection and optimization, 5 types of, 4 data optimization, 185-186 data plane, 308 Data Plane Development Kit (DPDK), 312 data platform. See HXDP (HX Data Platform) data platform controller (DPC), 119, 169 - 170Data Protection Manager (DPM), 275 data storage backup, 129-130 deduplication and compression, 128 EC (erasure coding), 128–129 overview of, 127-128 replication, 129–130 data striping, 176–177 data tiering, 282 data virtualization, 182–183

data vNode, 182, 185 database transaction units (DTUs), 216 databases, 4, 146 datastores, 82-83, 84, 228 DATA-VVol-VMDK, 101 DCB (Data Center Bridging), 49 DDA (Discrete Device Assignment), 274 deduplication, 128 block-level. 56–57 definition of, 55–56 file-level. 56 global, 58 HyperFlex (HX), 187 inline, 58 local. 58 Nutanix ECP (Enterprise Cloud Platform), 264–265 Nutanix ECP versus HyperFlex, 283-284 object-level, 56 post-process, 58 source-based, 57–58 target-based, 57–58 VMware vSAN, 235 Defense Information Systems Agency (DISA), 235 DEKs (data encryption keys), 192-193 DELETE method, 435 Dell EMC, 246, 255 delta disks, 237 denial of service (DoS) attacks, 6 deployment HyperFlex (HX) *Cisco HyperFlex Connect* HTML5 Management, 200-202

Cisco Intersight, 204 installation phase, 197-199 sizer, 199 *VMware vSphere management* plug-in, 203-204 workload profiler, 199 iSCSI (Internet Small Computer Interface) SANs, 46-47 speed of, 136 Designate, 292 desktops, VDI (virtual desktop infrastructure), 141-144 destaging, 185-186 Device menu (Cisco Intersight), 209 DevOps, 141 **DHCP** (Dynamic Host Configuration Protocol), 321 dies, 66-67 Digital Ocean, 397 direct-attached storage. See DAS (direct-attached storage) **DISA** (Defense Information Systems Agency), 235 Disable Object Checksum, 231 disaster recovery, 148-149 backup, 129–130 HCI use case, 148–149 Nutanix ECP (Enterprise Cloud Platform), 270-271 replication, 129-130 VMware vSAN, 238–243 Discrete Device Assignment (DDA), 274 distributed architecture DAS (direct-attached storage), 118 - 127HyperFlex (HX), 281–282 Nutanix ECP (Enterprise Cloud Platform), 281-282

distributed controllers, 119 distributed file systems, 249-250 distributed logical router (DLR), 343-345 distributed objects, 183 distributed resource scheduling (DRS), 82 distributed storage fabric (DSF), 257 - 259distributed virtual port groups (dvPG), 92 distributed virtual ports (dvPorts), 92 distributed virtual uplinks (dvUplink), 92 distribution switches, 7 DLR (distributed logical router), 343 - 345Docker containers, 80-82 HyperFlex support for, 172–173 Nutanix support for, 275 domains external, 364-365 fault, 229-230 identifiers, 44 physical, 364-365 VMM (Virtual Machine Manager), 362-364 DoS (denial of service) attacks, 6 DPC (data platform controller), 119, 169-170 DPDK (Data Plane Development Kit), 312 DPM (Data Protection Manager), 275 DR. See disaster recovery Dragonflow, 292 DRAM (dynamic random-access memory), 147, 232 drives delta disks. 237

HDDs (hard disk drives), 22-23, 155, 406 - 408Nutanix ECP (Enterprise Cloud Platform), 260–261 performance access time, 24 IOPS (input/output operations per second), 24-25latency, 24-25 throughput, 21–24 RAID (Redundant Array of Independent Disks), 26–30 SEDs (self-encrypting drives), 192-193 SSDs (solid-state drives), 23, 155 DRS (distributed resource scheduling), 82 DSF (distributed storage fabric), 257-259 DTUs (database transaction units), 216 dual-core CPUs (central processing units), 66-67 dvPG (distributed virtual port groups), 92 dvPorts (distributed virtual ports), 92 dvUplink (distributed virtual uplinks), 92 **Dynamic Host Configuration** Protocol (DHCP), 321 dynamic random-access memory (DRAM), 147, 232

# E

EBS (Elastic Block Storage), 406–409, 425–426 EC. *See* erasure coding EC2 instances, 411–416

ECMP (Equal Cost Multi-path), 315 ECP (Enterprise Cloud Platform). See Nutanix ECP (Enterprise Cloud Platform) edge computing, 146 edge nodes, 157 Elastic Block Storage (EBS), 406-409, 425-426 email servers. 4 EMC Avamar, 129–130, 241–243 Vipr controller, 99 VxRail. 223 **Encapsulated Remote Switched Port** Analyzer (ERSPAN) agents, 214 encryption, 59 disk. 59 EBS (Elastic Block Storage), 408 Nutanix ECP (Enterprise Cloud Platform), 272 SEDs (self-encrypting drives), 23, 59, 129-130, 192-193, 199, 235 VMware vSAN, 234–235 endpoint groups. See EPGs (endpoint groups) Engine Yard, 397 enterprise class applications, 146-147 Enterprise Cloud Platform. See ECP (Enterprise Cloud Platform) enterprise resource management (ERM), 146 enterprise resource planning (ERP), 4 enterprise workload issues, 211-212 EPGs (endpoint groups), 353–355, 366 Equal Cost Multi-path (ECMP), 315 equipment, network, 4

Era database services. 269–270 erasure coding, 128–129 Nutanix ECP (Enterprise Cloud Platform), 266 VMware vSAN, 236 **ERM** (enterprise resource management), 146 ERP (enterprise resource planning), 4 **ERSPAN** (Encapsulated Remote Switched Port Analyzer) agents, 214 ESXi, 79, 136, 170-171 Ethernet, Fibre Channel over, 49–50, 82, 109 EUI (Extended Unique Identifier), 47 Extended Unique Identifier (EUI), 47 Extensible Markup Language (XML), 215, 434 Extent store (Nutanix), 261

# F

fabric, 369 ACI (application-centric infrastructure) connectivity, 367-369 switching and routing, 365-367, 369-371 definition of, 44 DSF (distributed storage fabric), 257 - 259FIs (fabric interconnects), 108 Nutanix Application Mobility Fabric, 256-257 NVMe-oF (NVMe over fabrics), 72 switching fabric, 313-315 Fabric Interconnect menu (Cisco Intersight), 207 Fabric Login process (FLOGI), 44 Fabric loopback TEP (FTEP), 370

failure tolerance (vSAN), 231 Fast Ethernet, 4 fault domains, 229-230 fault tolerance, 89 FC (fibre channel) addressing, 42 drives, 23 FCNS (fibre channel network service), 44 FCoE (Fibre Channel over Ethernet), 49-50, 82, 109 interfaces, 4, 82, 109 LUN masking, 43 multipathing, 44–46 overview of, 41-42 switching, 44-45 zoning, 43 Federal Information Processing Standards (FIPS), 235 field programmable gate arrays (FPGAs), 311 file server VMs (FSVMs), 273-274 file systems CephFS (Ceph File System), 301 LFS (log-structured file system), 122-124, 181-182 NFS (Network File System), 36, 82.244 Nutanix ECP (Enterprise Cloud Platform), 282 object file system, 226–227 overview of, 122-124 union file system, 173 VMFS (Virtual Machine File System), 82, 226 vSAN, 228, 249-250 File Transfer Protocol. See FTP (File Transfer Protocol)

File Transfer Protocol (FTP), 5 file-level deduplication, 56 file-level storage, 35-36 FIPS (Federal Information Processing Standards), 235 firewalls. 6 centralized. 319 NGFWs (next generation firewalls), 314 overload, 17-18 firmware policy, 165 FIs (fabric interconnects), 108 flash arrays, 73-75 Flash Read Cache Reservation (vSAN), 231 flash wear, 73 flash-based products, 72-75 FlashStack, 112 flat L2 networks, 10–11 FlexPod, 112 FLOGI (Fabric Login process), 44 flooding, 15–16, 342 Flow, 331 force provisioning, 231 forks, 183 FPGAs (field programmable gate arrays), 311 Freezer. 292 FSVMs (file server VMs), 273–274 FTEP (Fabric loopback TEP), 370 FTP (File Transfer Protocol), 5 fully converged systems, 112–116

# G

GCP (Google Cloud Platform), 397, 446 GE (Gigabit Ethernet), 4, 20 generic routing encapsulation (GRE), 214 **GENEVE** (Generic Network Virtualization Encapsulation), 126, 315 - 316GET method. 435 GFS (global file system), 40 GIPo (Group IP outer), 383 Glacier, 405, 441-442 Glance, 291, 293 global deduplication, 58 Google App Platform, 397 Google Apps, 443 Google Cloud Platform (GCP), 397, 446 GPUs (graphics processing units), 155 granular volumes, 100-101 Group IP outer (GIPo), 383 groups endpoint, 353-355, 366 security, 410-411 VMware NSX, 336-337 GST (global station table), 371 guest OS assignment, 85 GUIs (graphical user interfaces), 138, 244, 308

# Η

HA (high availability) datastores, 82 HCI business benefits to, 139 Nutanix ECP (Enterprise Cloud Platform), 264 VMware vSAN, 239–240 hard disk drives. *See* HDDs (hard disk drives) hardware. *See* host hardware

Hardware Compatibility List (HCL), 245 hashing CRUSH algorithm, 303 MD5 algorithm, 57, 299 SHA-1 algorithm, 57 HBAs (host bus adapters) Cisco UCS (Unified Computing System), 108 overview of, 30–31 vHBAs (virtual host bus adapters), 109.166 HCL (Hardware Compatibility List), 245 HDDs (hard disk drives), 22–23, 155, 406-408 Heat. 293 Help menu (Cisco Intersight), 209 Heroku, 397 high availability. See HA (high availability) Horizon, 292, 293 host bus adapters. See HBAs (host bus adapters) host bus interconnect, 70–72 host hardware, 65 CPUs (central processing units) dual-core, 66–67 logical cores, 67–68 Moore's Law, 65-66 multi-core, 66-67 pCPUs (physical CPUs), 67 physical cores, 67–68 single-core, 66-67 vCPUs (virtual CPUs), 68–70 virtual cores, 67–68 x86 standard architecture, 66 flash-based products, 72-75

hardware acceleration, 125 host bus interconnect, 70–72 host-based caching, 75 host-based networking, 310-312 HP Enterprise Converged Infrastructure, 397 HT (hyperthreading), 67 HTTP (Hypertext Transfer Protocol), 5, 338, 434-435 HX. See HyperFlex (HX) HXDP (HX Data Platform) data distribution cluster resiliency, 179–180 data protection via replication, 178-179 data striping, 176–177 overview of, 174–176 Docker containers support, 172–173 DPC (data platform controller), 169 - 170Hyper-V environment, 171–172 installation, 197–199 management platforms Cisco HyperFlex Connect HTML5 Management, 200 - 202Cisco Intersight, 204 *VMware vSphere management* plug-in, 203-204 overview of, 168 read/write operations, 181-187 data virtualization, 182–183 destaging and data optimization, 185-186 LFS (log-structured file system), 181 - 182read operation lifecycle, 186–187 write operation lifecycle, 183-185

sizer. 199 VMware ESXi environment, 170-171 workload profiler, 199 hybrid arrays, 74 hybrid cloud, 439-442 hybrid nodes, 156 hyperconverged networking SDN (software-defined networking) *bost-based networking*, 310-312 microsegmentation, 309–310, 319 open source initiatives, 320–324 overlay network, 309–310, 315-319 overview of. 308-309 OVN (Open Virtual Network), 326-331 switch-based networking, 312-313 switching fabric, 313–315 underlay network, 315 vendors, 331 VMware NSX (network virtualization and security platform) flooding avoidance, 342 *IP routing*, 343–345 L2 switching, 343 *multidestination traffic,* 347-349 NSX controller cluster. 340-341 NSX manager, 339–340 overview of, 335-336 *policies*, 336–338 *vDS* (*virtual Distributed Switch*) enhancements, 341-342

hyperconvergence software Nutanix ECP (Enterprise Cloud Platform) availability domains, 263-264 cluster components, 258–259 data path resiliency, 264 data protection, 262 DSF (distributed storage fabric), 257–259 I/O path, 261 metadata, 263 physical drives, 260–261 read I/O. 262 write I/O. 261-262 VMware vSAN caching, 232 datastore, 228 *high-level software architecture,* 225-226 *I/O operation details*, 232-233 object file system, 226–227 storage policies, 228–231 HyperFlex (HX), 138, 164–165. See also HXDP (HX Data Platform) Cisco UCSD (USC Director) integration APIs (application programming *interfaces*), 434–437 automation and orchestration. 431-432 infrastructure as a code, 434-437 UCSD interfaces, 433-434 cloning, 189 compression, 187 deduplication, 187

deployment *Cisco HyperFlex Connect* HTML5 Management, 200-202 Cisco Intersight, 204 installation phase, 197–199 sizer. 199 *VMware vSphere management* plug-in, 203-204 workload profiler, 199 HXDP (HX Data Platform) data distribution, 174–182 Docker containers support, 172 - 173DPC (data platform controller), 169-170 Hyper-V environment, 171-172 overview of, 168 read/write operations, 181-187 VMware ESXi environment. 170-171 hyperconverged product portfolio, 108 NRDR (native replication for DR), 189-191 Nutanix ECP versus data locality, 285–286 data tiering, 282 deduplication, 283-284 distributed architecture. 281-282 file systems, 282 hardware comparison, 280–281 overview of, 279-280 overview of, 153-154 performance benchmarks, 160–162 physical components, 154-156 all-flash nodes, 156

Cisco 5108 UCS blade chassis. 159 - 160Cisco C220/C240 M4/M5 rack servers, 158-159 Cisco VIC MLOM interface cards, 159 compute-only nodes, 157 edge nodes, 157 hybrid nodes, 156 UCS 6200 and 6300 fabric interconnect, 158 security, 192 data at rest, 192-193 management security, 194 operational security, 193-194 regulation and certification compliance, 194 snapshots, 188-189 third-party backup tool integration, 191-192 UCS (Unified Computing System) integration, 162 external storage, 167-168 logical network design, 162-164 service templates and profiles, 164-165 vNIC templates, 166-167 VMware vSAN versus, 246 advanced data services, 251 - 252compute-only nodes, 250-251 file systems, 249-250 hardware comparison, 247 management software, 252 networking, 252–253 one-to-one versus many-tomany rebuild, 250

scaling up, 247–248 vSAN in-kernel versus controller-based solutions, 248-249 workload optimization and efficiency Cisco AppDynamics, 217–219 CWOM (Cisco Workload *Optimizer*), 216–217 enterprise workload issues, 211-212 *HyperFlex with Cisco Tetration*, 212–215 overview of, 211 HyperFlex cluster menu (Cisco Intersight), 207 HyperFlex Connect HTML5 Management, 200–202 Hypertext Transfer Protocol (HTTP), 5,338,434-435 hyperthreading (HT), 67 Hyper-V, 136 HyperFlex in, 171–172 Nutanix support for, 274–275 hypervisors, 79-80

# 

IA (Infrequent Access) S3 storage, 405
IaaS (infrastructure as a service), 396–397, 423
IAM (identity and access management), 411–412, 425–426
IANA (Internet Assigned Numbers Authority), 13
IB (InfiniBand), 40
IBM DB2, 272–273
IBM Smartcloud Enterprise, 397 identity and access management (IAM), 411-412, 425-426 IDSs (intrusion detection systems), 6 IEEE (Institute of Electrical and Electronics Engineers), 49 **IETF** (Internet Engineering Task Force), 117 IGMP (Internet Group Management Protocol), 315, 347 InfiniBand (IB), 40 infrastructure as a code, 417–420, 434-437 infrastructure as a service (IaaS), 396-397, 423 infrastructure loopback IP addresses, 370 Infrequent Access (IA) S3 storage, 405 inline deduplication, 58 input/output operations per second (IOPS), 24-25, 73, 138, 156, 199, 216, 247, 296 Institute of Electrical and Electronics Engineers (IEEE), 49 Intel, 155, 311 Intermediate System to Intermediate System (IS-IS), 8, 126, 308, 371 Internet Assigned Numbers Authority (IANA), 13 Internet Engineering Task Force (IETF), 117 Internet Group Management Protocol (IGMP), 315, 347 Internet Protocol. See IP (Internet Protocol) Internet Small Computer System Interface. See iSCSI (Internet Small Computer Interface) Intersight, 204, 446 advantages of, 205

claiming nodes in, 205–209 conceptual view of, 204-205 menus, 207–209 interVLAN routing, 12 intrusion detection systems (IDSs), 6 intrusion prevention systems (IPSs), 6 IOPS (input/output operations per second), 24-25, 73, 138, 156, 199, 216, 247, 296 IOVisor, 170 IP (Internet Protocol) addressing, 12-13, 370-371 routing, 343-345 IP address management (IPAM), 214 IPAM (IP address management), 214 IPSs (intrusion prevention systems), 6 IQN (iSCSI Qualified Name), 47 Ironic, 291 iSCSI (Internet Small Computer Interface), 82 addressing, 47–48 deployments, 46-47 IQN (iSCSI Qualified Name), 47 iSER (iSCSI extensions for Remote Direct Memory Access), 40 LUN masking, 48 multipathing, 48–49 network segmentation, 48 vSAN iSCSI target service, 243 iSER (iSCSI extensions for Remote Direct Memory Access), 40 IS-IS (Intermediate System to Intermediate System), 8, 126, 308.371 IT as a service (ITaaS), 423

# J

Java Eclipse, 437 JavaScript Object Notation. *See* JSON (JavaScript Object Notation) JBOD (just a bunch of disks), 98 JSON (JavaScript Object Notation), 434 CloudFormation templates, 417–420 exporting Tetration data to, 215 IAM (identity and access management), 412

# Κ

Karbor, 292 KEKs (key encryption keys), 59, 192–193 Kerberos, 275 Keystone, 292, 293 KMIP (Key Management Interoperability Protocol), 131, 234 KMSs (key management servers), 411 Kolla, 292 Kuryr, 292 KVMs (kernel-based virtual machines), 136, 256

# L

LAN connectivity policy, 165 large enterprises (LEs), 136–137 latency, 11–12, 24–25 Layer 2 (L2), 4, 343, 378–380 Layer 3 (L3), 4, 380–383 LAZ (logical availability zones), 181 leaf layer, 313 leaf node loopback IP addresses, 370 least recently used (LRU) counters, 262 legacy installations SDS (software-defined storage), 97-99 VDI (virtual desktop infrastructure) with. 143–144 Lenovo, 255 LEs (large enterprises), 136–137 LFS (log-structured file system), 122-124, 181-182 LIBRADOS, 300–301 lightweight snapshots (LWSs), 272 linked clones, 237 Linux containers (LXC), 80–81 load balancing, 5, 266-267, 314 ACI (application-centric infrastructure), 373 computing, 89 storage, 90 local data protection, 148 local deduplication, 58 local snapshots, 148 local station tables (LSTs), 371 Log Insight, vRealize, 246 logical availability zones (LAZ), 181 logical cores, 67–68 logical network design, 162-164 logical server grouping, 8–9 logical snapshots, 52-54 logical switches (LSWs), 341-342 logical unit numbers. See LUNs (logical unit numbers) logical volume manager (LVM), 33-35 log-structured file system (LFS), 122-124, 181-182 LPM (longest prefix match), 373

LRU (least recently used) counters, 262 LSTs (local station tables), 371 LSWs (logical switches), 341–342 LUNs (logical unit numbers), 31–33, 82, 124, 136–137 configuration, 84 masking, 43, 48 LVM (logical volume manager), 33–35 LWSs (lightweight snapshots), 272 LXC (Linux container), 80–81 LZ4 algorithm, 235

# Μ

MAC (media access control) addresses, 108 Magnum, 291 management. See also monitoring HXDP (HX Data Platform), 200–204 management plane, 308 NSX manager, 339–340 Nutanix ECP (Enterprise Cloud Platform), 275–279 overview of, 131–133 security, 194 server virtualization, 90 VMware vSAN, 244–246 vSAN versus HyperFlex, 252 Manila, 291 many-to-many rebuild, 250 mapping between clouds, 447 databases, 371 MapReduce, 258 masking LUNs, 43, 48 MD5 hashing algorithm, 57, 299

media access control (MAC) addresses, 108 MEKs (media encryption keys), 59 Mellanox Technologies Ltd., 311 memory. See also caching allocation of. 85 CAM (content-addressable memory), 308 DRAM (dynamic random-access memory), 147 NVMe (Non-Volatile Memory Express), 71–72, 199, 311 objects, 227 MEM-VVol-Snapshots, 101 Message Digest 5 (MD5) algorithm, 57 metadata, 182, 263 metadata vNode, 185 methods (HTTP), 435 MG-BGP (Multi-Protocol Border Gateway Protocol), 126, 371 microsegmentation constructs, 309-310.319 ANPs (application network profiles), 355-358 EPGs (endpoint groups), 353–355 service graphs, 358–359 tetration model, 360 Microsoft Cloud-Scale Acceleration Architecture, 311 migration storage, 90 VMs (virtual machines), 87 Mistral, 292 ML2 (Modular Layer 2), 321 MLAG (multichassis link aggregation), 18 MLC (multilevel cell) NAND, 73 MLOM (modular LAN-onmotherboard), 159

Monasca, 293 monitoring AWS (Amazon Web Services), 416 HXDP (HX Data Platform), 200–204 Nutanix ECP (Enterprise Cloud Platform), 275–279 overview of. 131–133 Moore's Law, 65-66 MP-BGP (Multi-Protocol BGP), 126, 308.371 MPIO (multipathing I/O), 273 MPIT (multiple points in time), 240 multicast. 383 multichassis link aggregation (MLAG), 18 multicloud, 442-446. See also hybrid cloud multi-core CPUs (central processing units), 66-67 multidestination traffic multicast model with no optimization, 347 overview of, 346-347 unicast mode, 348–349 multilevel cell (MLC) NAND, 73 multipathing, 44–46, 48–49 multipathing I/O (MPIO), 273 multiple points in time (MPIT), 240 Multi-PoD (point of delivery), 383-384 Multi-Protocol Border Gateway Protocol (MP-BGP), 126, 308, 371 Multi-Site, 384–386 multitier applications, launching in AWS (Amazon Web Services) AMI (Amazon Machine Images), 410 compute instances, 409 EC2 instances, 412-416

IAM (identity and access management), 411–412 security groups, 410–411 **multitier design**, 6–8, 20–21, 41 BUM traffic flooding, 15–16 firewall overload, 17–18 flat L2 networks with stretched VLANs, 10–11 interVLAN routing via SVI, 12 IP4 address scarcity, 12–13 loop prevention via spanning tree, 16 oversubscription between tiers, 9–10 private VLANs, 13–15 traffic hopping between tiers, 11–12 Murano, 293

# Ν

NAND flash, 73 NAS (network-attached storage), 39-40, 118, 243-244 NAT (Network Address Translation), 6, 13, 322-323 National Institute of Standards and Technology (NIST), 194, 235 native command queueing (NCQ), 71-72 native replication for DR (NRDR), 189-191 NCQ (native command queueing), 71-72 NearSync replication, 272 Network Address Translation (NAT), 6, 13, 322-323 network equipment, 4 Network File System. See NFS (Network File System) network interface cards (NICs), 7, 85 Network Management Systems (NMSs), 107–108 Network Processors Units (NPUs), 312 network virtualization and security platform. See NSX (network virtualization and security platform) Network Virtualization using Generic Routing Encapsulation (NVGRE), 126.315-316 network-attached storage (NAS), 39-40, 118 networking and security software product. See NSX (network virtualization and security platform) networks. See data networks; storage networks Neutron, 292 agents, 321–322 APIs (application programming interfaces). 321 overview of, 320 plug-ins, 321 server. 320 Nexus 1000v, 93, 321 NFS (Network File System), 36, 82, 102.244 NGFWs (next generation firewalls), 6.314 NICs (network interface cards), 7, 85 Cisco UCS (Unified Computing System), 108 smart NICs, 310-312 vNICs (virtual NICs), 109 NIST (National Institute of Standards and Technology), 194, 235 NMSs (Network Management Systems), 107–108

No Structured Query Language (NoSQL), 258 nodes, 154–155 all-flash. 156 claiming, 205–209 clusters, 86–87 compute-only, 157, 250-251 edge, 157 hybrid, 156 vNodes, 182, 185 nonpersistent desktops, 142 Non-Volatile Memory Express (NVMe), 71–72, 199, 311 NoSQL (No Structured Query Language), 258 Nova, 294-296 NPUs (Network Processors Units), 312 NRDR (native replication for DR), 189-191 NSX (network virtualization and security platform) ACI (application-centric infrastructure) compared to automation and visibility, 390-391 control plane, 389 data forwarding, 390 networking learning curve, 391 overview of, 386-387 policy setting and enforcement, 387-388 VXLAN performance, 388-389 controller clusters, 340-341 flooding avoidance, 342 IP routing, 343–345 L2 switching, 343

multidestination traffic multicast model with no optimization, 347 overview of, 346–347 unicast mode, 348–349 NSX manager, 339-340 overview of, 15, 252, 335–336 policies enforcement of, 338 overview of, 335-336 sample policy rules, 337–338 security groups, 336–337 vDS (virtual Distributed Switch) enhancements. 341–342 NSX (networking and security software), 310 Nutanix ECP (Enterprise Cloud Platform) Acropolis Block Services, 272–273 Acropolis File Services, 273–274 availability domains, 263-264 backup and restore, 270–271 clones, 268-269 cluster components, 258–259 data at rest encryption, 272 data compression, 265-266 data path resiliency, 264 data protection, 262 deduplication, 264–265 disk balancing, 266–267 Docker containers, 275 DSF (distributed storage fabric), 257 - 259Era database services, 269–270 erasure coding, 266 HyperFlex versus data locality, 285–286 data tiering, 282

deduplication, 283–284 distributed architecture, 281-282 file systems, 282 hardware comparison, 280–281 overview of, 279-280 Hyper-V support, 274–275 I/O path, 261 metadata, 263 overview of, 255-257 persistent storage, 275 physical drives, 260-261 Prism management system, 275–277 read I/O, 262 replication, 270-271 snapshots, 268-269 storage tiering, 267 stretched clusters, 271-272 write I/O. 261–262 Nutanix Flow, 331 **NVGRE** (Network Virtualization using Generic Routing Encapsulation), 126, 315-316 NVMe (Non-Volatile Memory Express), 71-72, 199, 311 NVMe-oF (NVMe over fabrics), 72

# 0

object file system, 226–227 Object Space Reservation, 231 object store daemons (OSDs), 301 objects distributed, 183 object-based storage, 36–37 object-level deduplication, 56 S3 (Simple Storage Service), 405–406 Swift, 299 OCP (Open Container Project), 80 - 81Octavia, 292 ODL (OpenDaylight), 324 ODX (Offload Data Transfer), 172 Office 365, 443 Offload Data Transfer (ODX), 172 one-to-one rebuild, 250 Open Container Project (OCP), 80-81 **Open Shortest Path First (OSPF)**, 8, 126, 308 open source, 289-290 Ceph, 300–303 networking initiatives Neutron, 320-322 OVS (Open vSwitch) architecture, 322-324 OpenStack, 99, 331, 353 Cinder Block Storage, 296–297 current projects, 290–293 Nova, 294–296 **OpenStack Foundation**, 290 Swift, 296–297 vendors, 331 **Open Virtual Appliance (OVA), 198** Open Virtual Network. See OVN (Open Virtual Network) Open Virtuozzo containers, 80-81 Open vSwitch Database (OVSDB), 359 Open vSwitch (OVS). See OVS (Open vSwitch) OpenCloud, 397 OpenDaylight (ODL), 324 OpenStack, 99, 331, 353 Charms, 292 Cinder Block Storage, 296–297

client, 292 current projects, 290-293 Nova, 294–296 **OpenStack Foundation**, 290 **OpenStack-Ansible**, 293 Swift, 290-293, 297-300 OpenVZ, 80–81 operating systems, 85-86 operational security, 193–194 **OPEX** (operational expenditures), 127, 140, 212, 216, 399 OpFlex, 359 Oplog, 260–262, 265, 272, 282 optimization data, 185–186 multidestination traffic without, 347 traffic. 5 workload, 211-219 **Oracle Real Application Clusters** (RAC), 272-273 orchestration Cisco UCSD (USC Director), 430 installation, 431–432 overview of, 425-427 OSDs (object store daemons), 301 OSPF (Open Shortest Path First), 8, 126, 308 OSs (operating systems), 85–86 Other VVols, 101 OVA (Open Virtual Appliance), 198 overlay network, 309-310, 315-319. See also ACI (application-centric infrastructure) oversubscription between tiers, 9-10 OVN (Open Virtual Network), 127 control plane improvements, 328-331 data plane improvements, 329-331

functionalities, 326–327 high-level architecture, 327–328 overview of, 326 OVS (Open vSwitch), 93, 127 architecture, 322–324 Nutanix's use of, 256 OVN (Open Virtual Network) compared to, 328–331 OVSDB (Open vSwitch Database), 359 Ovsdb-server, 325 Ovsdb-vswitchd, 325–326

#### Ρ

PaaS (platform as a service), 397, 423 packet-based firewalls, 6 Panko, 293 partial data locality, 175 partitions, Swift, 299 PCI (Peripheral Component Interconnect), 30-31 PCIe (Peripheral Computer Interconnect express), 30–31, 70-71, 311 PCIX (PCI eXtended), 70 pCPUs (physical CPUs), 67 PDs (protection domains), 270 performance disk access time, 24 *IOPS (input/output operations* per second), 24-25latency, 24-25throughput, 21–24 HCI (hyperconverged infrastructure), 120 - 121HyperFlex (HX), 160–162

VXLAN (Virtual Extensible LAN), 388-389 persistent desktops, 142 persistent storage, 244, 275 PFTT (primary level of failures to tolerate), 228–230, 241 physical cores, 67-68 physical CPUs (pCPUs), 67 physical domains, 364-365 physical NICs (pNICs), 92–93 physical snapshots, 52 PIM (Protocol Independent Multicast), 315, 347 Planar NAND, 73 platform as a service (PaaS), 397, 423 PLOGI (port login) process, 44 pNICs (physical NICs), 92–93 policies ACI (application-centric infrastructure), 387-388 boot, 165 firmware, 165 LAN connectivity, 165 networking, 126 NSX (network virtualization and security platform), 387-388 storage, 228-231 VMware NSX (network virtualization and security platform) enforcement of, 338 overview of, 335-336 sample policy rules, 337–338 security groups, 336–337 Policy menu (Cisco Intersight), 209 Portable Operating System Interface (POSIX), 181 ports community switch, 14

PLOGI (port login) process, 44 promiscuous, 14 virtual switching, 90-93 POSIX (Portable Operating System Interface), 181 POST method, 435 post-process deduplication, 58 Primar, 241 primary level of failures to tolerate (PFTT), 228-230, 241 principals, 411 Prism management system, 257, 275 - 277private cloud. See also hybrid cloud; public cloud automation, 425–427 Cisco UCSD (USC Director), 425 - 427catalogs, 431 *HyperFlex* integration, 431-437 orchestration, 425-427, 430 overview of, 427 *policies*, 427–429 *vDCs (virtual data centers),* 429-430 consumption models, 423–425 convergence and hyperconvergence, 425 HCI business benefits to, 138–139 orchestration, 425–427 private VLANs, 13-15 PRLI (process login), 44 profiles ANPs (application network profiles), 355-358 Cisco UCS (Unified Computing System), 111–112 service, 111-112, 164-165, 207-209 promiscuous ports, 14 protection domains (PDs), 270 Protocol Independent Multicast (PIM), 315, 347 provisioning force, 231 HXDP (HX Data Platform) *Cisco HyperFlex Connect* HTML5 Management, 200 - 202Cisco Intersight, 204 *VMware vSphere management* plug-in, 203–204 Nutanix ECP (Enterprise Cloud Platform) Calm. 278-279 infrastructure management, 276 - 277operational insight, 277 overview of, 275-276 tools, 278 overprovisioning, 212 overview of, 124-125, 131-133 server virtualization, 90 thick, 50-51 thin, 50–51 proxy servers, Swift, 298-300 public cloud, 406-409. See also hybrid cloud; private cloud AWS (Amazon Web Services) AMI (Amazon Machine *Images*), 410 availability zones, 399-401 cloud automation, 416-421 cloud monitoring, 416 CloudFormation, 417-420 compute instances, 409 EC2 instances, 412-416 global infrastructure, 399-401

IAM (identity and access management), 411–412 networking, 401–404 overview of, 398–399 regions, 399–401 S3 (Simple Storage Service), 36 security groups, 410–411 storage, 404–409 IaaS (infrastructure as a service), 396–397 overview of, 395–396 PaaS (platform as a service), 397 SaaS (software as a service), 397 Puppet OpenStack, 293 PUT method, 435

## Q-R

question mark (?), 436 RabbitMO, 295 RAC (Real Application Clusters), 272 - 273Rackspace, 290, 397. See also OpenStack **RADOS** (Reliable Autonomous Distributed Object Store), 300-301 RAID (Redundant Array of Independent Disks), 26-30, 98, 127 **Rally**, 292 RAM (random access memory), 65 Raw Device Mapping (RDM), 82 RBAC (role-based access control), 200 **RBD** (RADOS block device), 300-301 RCT (resilient change tracking), 275 RDBs (relational databases), 4, 146

RDM (Raw Device Mapping), 82 **RDMA** (Remote Direct Memory Access), 72 read/write operations, 181–187 data virtualization, 182–183 destaging and data optimization, 185 - 186LFS (log-structured file system), 181 - 182Nutanix ECP (Enterprise Cloud Platform), 261–262 read operation lifecycle, 186–187 write operation lifecycle, 183–185 ReadyClones, 188 Real Application Clusters (RAC), 272-273 recovery. See disaster recovery recovery point objectives (RPOs), 51, 129-130, 148, 271-272 recovery time objectives (RTOs), 51, 148.271-272 Red Hat Enterprise Linux OpenStack Platform. 331 Red Hat OpenShift, 397 redirect on write (ROW) logical snapshots, 52-54 redirection of traffic, 5 Reduced Redundancy Storage (RRS), 405 Redundant Array of Independent Disks (RAID), 26-30, 98, 127 redundant array of independent disks (RAID), 127 ReFS (Resilient File System), 275 regions (AWS), 399-401 regulations multicloud adoption and, 443 security, 194 relational databases (RDBs), 4, 146

**Reliable Autonomous Distributed** Object Store (RADOS), 300–301 **Remote Direct Memory Access** (RDMA), 72 remote procedure calls (RPCs), 295.321 replication, 55, 129-130 data protection via, 121–122, 178-179 Nutanix ECP (Enterprise Cloud Platform), 270–271 unicast mode, 348–349 VMware vSAN, 238–241 replication, cloud, 148 Representation State Transfer. See **RESTful** (Representation State Transfer) APIs resilient change tracking (RCT), 275 Resilient File System (ReFS), 275 **RESTful** (Representation State Transfer) APIs, 36, 215, 295, 297, 434 - 436return on investment (ROI), 445 RGW (RADOS Gateway), 300 rings, Swift, 299 **ROBO** (remote office business office), 144–146 **RoCE (RDMA over Converged** Ethernet), 72 ROI (return on investment), 445 role-based access control (RBAC), 200 routing equipment, 4 ROW (redirect on write) logical snapshots, 52–54 RPCs (remote procedure calls), 295, 321 RPOs (recovery point objectives), 51, 129-130, 148, 271-272

RRS (Reduced Redundancy Storage), 405

RTOs (recovery time objectives), 51, 148, 271–272

## S

S3 (Simple Storage Service), 36, 405-406, 425-426 SaaS (software as a service), 214, 397, 423 Sahara, 292 Salesforce, 443 SANs (storage area networks), 4, 78, 118, 135. See also vSAN converged systems, 113 FC (fibre channel) addressing, 42 LUN masking, 43 multipathing, 44-46 overview of, 41–42 switching, 44-45 zoning, 43 FCoE (Fibre Channel over Ethernet), 49-50, 82, 109 iSCSI (Internet Small Computer Interface) addressing, 47-48 deployments, 46–47 LUN masking, 48 multipathing, 48–49 network segmentation, 48 overview of, 40 SAP Business Warehouse (BW), 147 SAP HANA, 114, 147 SAS (serial attached SCSI), 23, 70 SATA (serial advanced technology attachment), 22, 70

scaling

distributed DAS architecture, 120 EC2 auto scaling, 414–416 HCI business benefits, 136–137 scalable hashing, 303 vSAN versus HyperFlex, 247-248 SCSI controllers, 85 SDDC (vSAN software-defined data center), 245–246 SDKs (software development kits), 420-421, 437 SDN (software-defined networking) host-based networking, 310–312 microsegmentation, 309–310, 319 open source initiatives, 320-324 overlay network, 309–310, 315–319 overview of, 308-309 OVN (Open Virtual Network) control plane improvements, 329 data plane improvements, 329-331 functionalities, 326-327 high-level architecture, 327-328 overview of, 326 switch-based networking, 312–313 switching fabric, 313–315 underlay network, 315 SDS (software-defined storage), 135 legacy installations, 97-99 objectives, 96–97 open source vendors, 331 overview of, 95-96, 135 VASA (vSphere APIs for Storage Awareness), 99–104 Vipr controller, 99 VVols (Virtual Volumes), 99-104

search engine, Intersight, 209 Searchlight, 292 secondary level of failures to tolerate (SFTT), 231, 241 Secure Hash Algorithm 1 (SHA-1), 57 Secure Shell (SSH), 338 Secure Sockets Layer (SSL), 5 security. See also policies data networks, 5–6 data protection, 121–122, 148–149, 262 HyperFlex, 192–194 overview of, 130-131 security groups AWS (Amazon Web Services), 410 - 411VMware NSX (network virtualization and security platform), 336-337 Security Technical Implementation Guide (STIG), 131, 235 SEDs (self-encrypting drives), 23, 59, 129-130, 192-193, 199, 235 segmentation, 48, 342, 346-347 self-encrypting drives (SEDs), 23, 59, 129-130, 192-193, 199, 235 Senlin, 292 serial advanced technology attachment (SATA), 22, 70 serial attached SCSI (SAS), 23, 70 server load balancing (SLB), 5 Server menu (Cisco Intersight), 207 Server Message Block (SMB), 36, 244 servers. See also virtualization, server Cisco C220/C240 M4/M5 rack servers, 158–159 Cisco USC B200, 159 clusters, 86–87

logical, 8–9 Neutron, 320 Ovsdb-server, 325 storage-to-server connectivity, 38-40 Swift proxy servers, 298–300 service catalogs (UCSD), 431, 432 service graphs, 358–359 service profiles, 111–112, 164–165, 207 - 209ServiceNow, 448 services, virtualization. See virtualization, server services delivery policy (UCSD), 429 Settings menu (Cisco Intersight), 209 SFTT (secondary level of failures to tolerate), 231, 241 SHA-1 algorithm, 57 shadow clones, 269 Simple Network Management Protocol (SNMP), 434 Simple Storage Service. See S3 (Simple Storage Service) single root input/output virtualization (SR-IOV), 312 single sign-on (SSO), 200 single-core CPUs, 66–67 Site Recovery Manager (SRM), 240 sizer (HX), 199 Sizing tool (Nutanix), 278 SLB (server load balancing), 5 Slicehost, 290 smart NICs (network interface cards), 310-312 SMB (Server Message Block), 36, 244 SMBs (small and medium-sized businesses), 136-137 snapshots EBS (Elastic Block Storage), 408

HyperFlex (HX), 188–189 local, 148 logical, 52–54 Nutanix ECP (Enterprise Cloud Platform), 268–269, 272 overview of, 51–52 traditional or physical, 52 VMware vSAN, 236 **SNMP** (Simple Network Management Protocol), 434 software as a service (SaaS), 214, 397, 423 software development kits (SDKs), 420-421, 437 software-defined networking. See SDN (software-defined networking) software-defined storage. See SDS (software-defined storage) Solarflare Communications Inc., 311 solid-state drives. See SSDs (solid-state drives) Solum, 293 source-based deduplication, 57-58 spanning trees, 16 spine nodes, 314 spine-proxy IP, 370 SQL (Structured Query Language), 146, 272-273 SR-IOV (single root input/output virtualization), 312 SRM (Site Recovery Manager), 240 SSDs (solid-state drives), 23, 66–67, 70, 82-83, 118, 147, 155, 406-408 SSH (Secure Shell), 338 SSL (Secure Sockets Layer), 5 SSO (single sign-on), 200 standard catalogs, 431 Stargate, 258, 270

Stateless Transport Tunneling (STT), 126, 315-316 stHypervisorSvc, 171 STIG (Security Technical Implementation Guide), 131, 235 storage area networks. See SANs (storage area networks) storage arrays, 102 storage controllers, 30-31 storage efficiency technologies caching storage arrays, 60–61 cloning, 55 data compression, 58–59 deduplication block-level, 56–57 definition of, 55-56 file-level, 56 global, 58 inline, 58 local. 58 object-level, 56 post-process, 58 source-based, 57-58 target-based, 57–58 disk encryption, 59 replication, 55 snapshots logical, 52–54 overview of, 51–52 traditional or physical, 52 storage tiering, 59-60 thin provisioning, 50-51storage load balancing, 90 storage networks. See also SANs (storage area networks) block-level storage, 35 caching storage arrays, 60–61 cloning, 55

DAS (direct-attached storage), 38-39 data compression, 58-59 deduplication block-level, 56–57 definition of, 55-56 file-level, 56 global, 58 inline, 58 local. 58 object-level, 56 post-process, 58 source-based, 57-58 target-based, 57–58 disk encryption, 59 disk performance access time, 24 IOPS (input/output operations per second), 24-25latency, 24-25throughput, 21–24 file-level storage, 35–36 HDDs (hard disk drives), 22–23 LUNs (logical unit numbers), 31–33, 82, 124, 136–137 configuration, 84 masking, 43, 48 LVM (logical volume manager), 33–35 multitier design, 20–21 NAS (network-attached storage), 39 - 40object-based storage, 36-37 RAID (Redundant Array of Independent Disks), 26–30 replication, 55 snapshots logical, 52–54 overview of, 51-52 traditional or physical, 52

SSDs (solid-state drives), 23, 66–67, 70, 82-83, 118, 147, 155, 406 - 408storage controllers, 30-31 storage tiering, 59-60 thin provisioning, 50–51 storage policies, 228-231, 428 storage tiering, 59-60, 267 storage-defined networking (SDN), 126 Storlets. 291 stretched clusters Nutanix ECP (Enterprise Cloud Platform), 271–272 VMware vSAN. 238–241 stretched VLANs, 10-11 strict data locality, 175 striping, 176–177 Structured Query Language (SQL), 146, 272-273 STT (Stateless Transport Tunneling), 126, 315-316 subnetting, 12-13 Support Insight, 245 SVI (switch virtual interface), 12 swap objects, 227 SWAP-VVol-Swap, 101 Swift, 297-300 switch virtual interface. See SVI (switch virtual interface) switches, 4 logical, 341-342 NSX L2 switching, 343 OVS (Open vSwitch), 322–324, 328-331 switch-based networking, 312–313 ToR (top-of-rack), 7, 92–93, 115, 310, 313 virtual, 90-93

switching fabric, 313–315, 367–371
ACI (application-centric infrastructure), 365–367
FC (fibre channel), 44–45
multitier architecture, 6–8
SDN (software-defined networking), 313–315
synchronous native replication for DR (NRDR), 190–191

### T

Tacker, 292 target initiator groups (TIGs), 243 target-based deduplication, 57-58 TBW (Total Bytes Written), 73 TCAM (ternary CAM), 308 TCO (total cost of ownership), 140, 444-445 TCP (Transmission Control Protocol), 5, 46-47, 109 telemetry, Cisco Intersight, 205 templates CloudFormation, 417–420 service, 164-165 vNIC. 166-167 tenants, 366 ternary CAM (TCAM), 308 Tetration HyperFlex with data collection, 214 data output, 215 open access, 215 overview of, 212-214 Tetration analytics cluster, 214 model for, 360 Tetration-V, 214

thick provisioning, 50–51 thin provisioning, 50-51third-party backup tools, 191 - 192three-tier architecture. See multitier design throughput, 21–24 tier-1 enterprise class applications, 146 - 147tiers, storage, 59-60, 267 TIGs (target initiator groups), 243 time to live (TTL), 330 TOE (TCP Offload Engine), 46-47 ToR (top-of-rack) switches, 7, 92–93, 115, 310, 313 Total Bytes Written (TBW), 73 total cost of ownership (TCO), 140, 444-445 transfer speed, 21–24 Transmission Control Protocol (TCP), 5, 46-47, 109 Tricircle, 292 Tripelo, 293 **Trove**, 292 TTL (time to live), 330

### U

UCS (Unified Computing System), 108–112, 138, 223 HyperFlex integration, 162 *external storage*, 167–168 *logical network design*, 162–164 *service templates and profiles*, 164–165 *vNIC templates*, 166–167

UCS 6200 and 6300 fabric interconnect, 158 UCS Integrated Infrastructure for Red Hat Enterprise Linux OpenStack, 331 UCSD (USC Director) catalogs, 431 HyperFlex integration, 431-437 orchestration, 430 overview of, 427 *policies*, 427–429 vDCs (virtual data centers), 429-430 UCSM (UCS Manager), 198 UDP (User Datagram Protocol), 5, 342 UKB (Universal Kernel Bypass), 312 underlay network, 315, 371-373 unicast mode, 348-349 Unified Cache, 261 Unified Computing System. See UCS (Unified Computing System) unified threat management (UTM), 6 uniform resource identifiers (URIs), 435-436 union file system, 173 Universal Kernel Bypass (UKB), 312 Universal Unique Identifiers (UUIDs), 111 Uplink Subinterface IP addresses, 370-371 URIs (uniform resource identifiers), 435-436 use cases data protection and disaster recovery, 148-149 DevOps, 141 edge computing, 146

overview of. 140 ROBO (remote office business office), 144–146 server virtualization, 140–141 tier-1 enterprise class applications, 146-147 VDI (virtual desktop infrastructure), 141-144 User Datagram Protocol. See UDP (User Datagram Protocol) User Datagram Protocol (UDP), 5,342 User menu (Cisco Intersight), 209 UTM (unified threat management), 6 UUIDs (Universal Unique Identifiers), 111

#### V

VAAI (vStorage API for Array Integration), 170 VASA (vSphere APIs for Storage Awareness), 99-104 vCenter Server Appliance (VCSA), 245 vCPUs (virtual CPUs), 68–70 VCSA (vCenter Server Appliance), 245 vDCs (virtual data centers), 341-342, 429-430 VDI (virtual desktop infrastructure), 55-56, 114, 141-144, 236, 269 VDP (vSphere Data Protection), 241-243 vDS (virtual Distributed Switch), 93 Veeam, 129–130 vendors, open source, 331 VesraStac. 112 VGs (volume groups), 273

vHBAs (virtual host bus adapters), 109.166 VICs (virtual interface cards), 109, 159 Vipr, 99 virtual cores, 67-68 virtual CPUs (vCPUs), 68-70 virtual data centers (vDC), 429-430 virtual desktop infrastructure (VDI), 55-56, 114, 141-144, 236, 269 virtual Distributed Switch (vDS), 93 Virtual Extensible LANs. See VXLANs (Virtual Extensible LANs) virtual host bus adapters (vHBAs), 109, 166 virtual interface cards (VICs), 109.159 virtual local area networks (VLANs), 10-11, 13-15 virtual MAC addresses (vMACs), 92 virtual machine disks (VMDKs), 82, 100 Virtual Machine File System (VMFS), 82, 102, 226 Virtual Machine Manager (VMM) domain, 362–364 virtual machines. See VMs (virtual machines) virtual NICs (vNICs), 79, 92-93, 109, 166-167 virtual port channels (vPCs), 18, 368-369 virtual private cloud (VPC), 401-404 virtual routing and forwarding (VRF), 323, 366 virtual storage appliance (VSA), 119 virtual switching, 90-93 Virtual Tunnel Endpoint (VTEP), 369 - 370Virtual Volumes. See VVols (Virtual Volumes)

Virtual Volumes (VVols), 83, 99-104, 243-244 virtualization, server datastores, 82–83 HCI use case, 140–141 overview of, 77-78 virtual switching, 90–93 virtualization layer bare-metal versus virtualized servers, 78-79, 396 Docker containers, 80–82 type 1 hypervisors, 79 type 2 hypervisors, 80 virtualization services clusters, 86-87 computing load balancing, 89 fault tolerance, 89 overview of, 86 provisioning and management, 90 storage load balancing, 90 storage migration, 90 VM migration, 87 VM (virtual machine) creation, 84-86 datastore configuration, 84 guest OS assignment, 85 LUN configuration, 84 *memory allocation*, 85 new VM creation, 84 NICs (network interface *cards*), 85 OS installation. 86 SCSI controllers, 85 virtual disk assignment, 85 Vitrage, 292 VLANs (virtual local area networks), 10-11, 13-15

vMACs (virtual MAC addresses), 92 VMDKs (virtual machine disks), 82, 100, 226-227 VMFS (Virtual Machine File System), 82, 102, 226 VMK (vmkernel) port groups, 92 VMM (Virtual Machine Manager) domain, 362–364 vmnics, 92–93 vMotion, 87 VMs (virtual machines). See also vSAN creation of, 84-86 datastore configuration, 84 guest OS assignment, 85 LUN configuration, 84 *memory allocation*, 85 new VM creation, 84 NICs (network interface cards), 85 OS installation, 86 SCSI controllers, 85 migration, 87 vCPUs (virtual CPUs), 68-70 VMware. See also NSX (network virtualization and security platform); vSAN ESXi, 79, 170–171 HCL (Hardware Compatibility List), 245 VASA (vSphere APIs for Storage Awareness), 99-104 vSphere DRS, 89 vSphere management plug-in, 203-204 vSphere Storage vMotion, 90 VSS (vNetwork Standard Switch), 93 VUM (VMware Update Manager), 245

VVols (Virtual Volumes), 99–104, 243 - 244vNetwork Standard Switch (VSS), 93 vNICs (virtual NICs), 79, 92-93, 109, 166-167 VNIDs (VXLAN Instance IDs), 376-378 vNodes, 182, 185 volumes adding to EC2 instances, 414 EBS (Elastic Block Storage), 407–409 granular, 100–101 groups, 273 VVols (Virtual Volumes), 83, 99-104.243-244 voting, 230 VPC (virtual private cloud), 401–404 vPCs (virtual port channels), 18, 368-369 vRealize, 245-246 VRF (virtual routing and forwarding), 323.366 vROps (vSAN vRealize Operations), 245 - 246VSA (virtual storage appliance), 119 vSAN backup, 241–243 caching, 232 cloning, 236–237 Compatibility Guide, 224 compression, 235 data encryption, 234-235 data integrity, 234 datastore, 228 deduplication, 235 erasure coding, 236 high-level software architecture, 225 - 226

HyperFlex versus, 246 advanced data services, 251 - 252compute-only nodes, 250–251 file systems, 249-250 hardware comparison, 247 management software, 252 networking, 252-253 one-to-one versus many-tomany rebuild, 250 *scaling up*, 247–248 vSAN in-kernel versus controller-based solutions. 248 - 249integration with legacy SAN and NAS. 243-244 I/O operation details, 232–233 management, 244-246 object file system, 226–227 overview of, 223-224 persistent storage for containers, 244 physical components, 224-225 replication, 238–241 SDDC (vSAN software-defined data center), 245–246 snapshots, 236 storage policies, 228–231 Support Insight, 245 vROps (vSAN vRealize Operations), 245-246 vSphere APIs for Storage Awareness (VASA), 99–104 vSphere Data Protection (VDP), 241 - 243vSphere DRS, 89 vSphere management plug-in, 203 - 204vSphere Storage vMotion, 90

VSS (vNetwork Standard Switch), 93 vStorage API for Array Integration (VAAI), 170 VTEP (VXLAN Tunnel Endpoint), 342, 346-347, 369-370 VUM (VMware Update Manager), 245 VVols (Virtual Volumes), 83, 99-104, 243-244 VxBlock, 112, 246 VXLANs (Virtual Extensible LANs), 93, 126, 315-319 control plane, 389 overview of, 373-376 performance, 388–389 VNIDs (VXLAN Instance IDs), 376-378 VTEP (VXLAN Tunnel Endpoint), 342.346-347 VxRail, 223

#### W

wafers. 66-67 WAN optimizers, 5, 314 Watcher, 292 WebEx, 443 Windows Server 2016, 275 Windows Server Failover Cluster (WSFC), 243 workload optimization Cisco AppDynamics, 217–219 CWOM (Cisco Workload Optimizer), 216–217 enterprise workload issues, 211 - 212HyperFlex with Cisco Tetration, 212 - 215overview of, 211

workload profiler, 199
write operations. See read/write operations
WSFC (Windows Server Failover Cluster), 243
WWNN (World Wide Node Name) addresses, 108
WWNs (World Wide Names), 42–43
WWPNs (World Wide Port Names), 42–43

# X

x86 standard architecture, 66 XenServer, 256 XML (Extensible Markup Language), 215, 434 XP fabric extenders, 159–160 X-ray tool (Nutanix), 278 Xtract tool (Nutanix), 278

# Y-Z

YAML Ain't Markup Language, 215 Zaqar, 293 zero-trust model, 319 Zerto, 129–130 zones AWS (Amazon Web Services), 299 FC (fibre channel), 43 LAZ (logical availability zones), 299 Swift, 299 Zookeeper, 258 Zun, 291