



CCIE Professional Development

Routing TCP/IP

Volume I, Second Edition

A detailed examination of interior routing protocols



ciscopress.com

Jeff Doyle, CCIE® No. 1919 Jennifer Carroll, CCIE No. 1402



CCIE Professional Development Routing TCP/IP Volume I Second Edition

Jeff Doyle, CCIE No. 1919 Jennifer Carroll, CCIE No. 1402

Cisco Press

800 East 96th Street Indianapolis, Indiana 46240 USA

CCIE Professional Development Routing TCP/IP Volume I

Second Edition

Jeff Doyle, CCIE No. 1919, Jennifer Carroll, CCIE No. 1402

Copyright © 2006 Cisco Systems, Inc. Published by:

Cisco Press 800 East 96th Street Indianapolis, IN 46240 USA

All rights reserved. No part of this book may be reproduced or transmitted in any form or by any means, electronic or mechanical, including photocopying, recording, or by any information storage and retrieval system, without written permission from the publisher, except for the inclusion of brief quotations in a review.

Printed in the United States of America 11 12 13 14 15

Eleventh Printing January 2012

Library of Congress Cataloging-in-Publication Number: 2004104363 ISBN: 1-58705-202-4

Trademark Acknowledgments

All terms mentioned in this book that are known to be trademarks or service marks have been appropriately capitalized. Cisco Press or Cisco Systems, Inc. cannot attest to the accuracy of this information. Use of a term in this book should not be regarded as affecting the validity of any trademark or service mark.

Warning and Disclaimer

This book is designed to provide information about routing TCP/IP. Every effort has been made to make this book as complete and as accurate as possible, but no warranty or fitness is implied.

The information is provided on an "as is" basis. The authors, Cisco Press, and Cisco Systems, Inc. shall have neither liability nor responsibility to any person or entity with respect to any loss or damages arising from the information contained in this book or from the use of the discs or programs that may accompany it.

The opinions expressed in this book belong to the author and are not necessarily those of Cisco Systems, Inc.

Corporate and Government Sales

Cisco Press offers excellent discounts on this book when ordered in quantity for bulk purchases or special sales.

For more information please contact: **U.S. Corporate and Government Sales** 1-800-382-3419 corpsales@pearsontechgroup.com

For sales outside the U.S. please contact: International Sales international@pearsoned.com

Feedback Information

At Cisco Press, our goal is to create in-depth technical books of the highest quality and value. Each book is crafted with care and precision, undergoing rigorous development that involves the unique expertise of members from the professional technical community.

Readers' feedback is a natural continuation of this process. If you have any comments regarding how we could improve the quality of this book, or otherwise alter it to better suit your needs, you can contact us through e-mail at feedback@ciscopress.com. Please make sure to include the book title and ISBN in your message.

We greatly appreciate your assistance.

Publisher
Editor-in-Chief
Executive Editor
Cisco Representative
Cisco Press Program Manager
Production Manager
Development Editor
Senior Project Editor
Copy Editor
Technical Editors
Editorial Assistant
Book and Cover Designer
Composition
Indexer

John Wait John Kane Brett Bartow Anthony Wolfenden Jeff Brady Patrick Kanouse Andrew Cupp San Dee Phillips Interactive Composition Corporation Frank Knox, Steven Edward Moore, Rena Yang Tammi Barnett Louisa Adair Interactive Composition Corporation Tim Wright

CISCO SYSTEMS

ահուսիր։

Corporate Headquarters Cisco Systems, Inc. 170 West Tasman Drive San Jose, CA 95134-1706 USA www.cisco.com Tel: 408 526-4000 800 553-NETS (6387) Fax: 408 526-4100 European Headquarters Cisco Systems International BV Haarlerbergpark Haarlerbergpark 1101 CH Amsterdam The Netherlands www-europe.cisco.com Tel: 31 0 20 357 1000 Fax: 31 0 20 357 1100 Americas Headquarters Cisco Systems, Inc. 170 West Tasman Drive San Jose, CA 95134-1706 USA www.cisco.com Tel: 408 526-7660 Fax: 408 527-0883 Asia Pacific Headquarters Cisco Systems, Inc. Capital Tower 168 Robinson Road #22-01 to #29-01 Singapore 068912 www.cisco.com Tel: +65 6317 7777 Fax: +65 6317 7799

Cisco Systems has more than 200 offices in the following countries and regions. Addresses, phone numbers, and fax numbers are listed on the Cisco.com Web site at www.cisco.com/go/offices.

Argentina • Australia • Austria • Belgium • Brazil • Bulgaria • Canada • Chile • China PRC • Colombia • Costa Rica • Croatia • Czech Republic Denmark • Dubai, UAE • Finland • France • Germany • Greece • Hong Kong SAR • Hungary • India • Indonesia • Ireland • Israel • Italy Japan • Korea • Luxembourg • Malaysia • Mexico • The Netherlands • New Zealand • Norway • Peru • Philippines • Poland • Portugal Puerto Rico • Romania • Russia • Saudi Arabia • Scotland • Singapore • Slovakia • Slovenia • South Africa • Spain • Zimbabwe

Copyright © 2003 Gisco Systems, Inc. All rights reserved. CCIP, CCSP, the Cisco Arrow logo, the Gisco Powered Network mark, the Cisco Systems Verified logo, Cisco Unity, Follow Me Browsing, FormShare, iQ Net Readiness Scorecard, Networking Academy, and ScriptShare are trademarks of Cisco Systems, Inc.; Changing the Way We Work, Live, Play, and Learn, The Fastest Way to Increase Your Internet Quotient, and Quick Study are service marks of Cisco Systems, Inc.; and Aironet, ASIST, BPX, Catalyst, CCDR, CCDN, CCDP, CCNP, Cisco, the Cisco Certified Internetwork Expert logo, Cisco IOS, the Cisco IOS logo, Cisco Press, Cisco Systems, Cisco Systems Capital, the Cisco Systems logo, Empowering the Internet Generation, EnterpriseSolver, EtherChannel, EtherSwitch, Fast Step, GigaStack, Internet Quotient, IOS, IPTV, Q Expertise, the iQ logo, LightStream, MGX, MICA, the Networkers logo, Network Registrar, *Packet*, PIX, Post-Roung, RateMUX, Registrar, SlideCast, SMARTnet, StrataView Plus, Stratm, SwitchProbe, TeleRouter, TransPath, and VCO are registered trademarks of Cisco Systems, Inc. and/or its affiliates in the U.S. and certain other countries.

All other trademarks mentioned in this document or Web site are the property of their respective owners. The use of the word partner does not imply a partnership relationship between Cisco and any other company. (0303R)

Printed in the USA

About the Authors

Jeff Doyle (CCIE No. 1919) specializes in IP routing protocols, MPLS, and IPv6. He has designed or assisted in the design of large-scale IP service provider networks throughout North America, Europe, Japan, Korea, and the People's Republic of China. Jeff has presented numerous corporate seminars, and has also spoken at NANOG, JANOG, APRICOT, and at IPv6 Forum conferences. Jeff holds a BA from Memphis State University, and studied Electrical Engineering at the University of New Mexico. Jeff lives in Denver, Colorado.

Jennifer Carroll (CCIE No. 1402) is an independent network consultant in Redmond, Washington. She has designed, implemented, and optimized many TCP/IP networks, and has developed and taught a variety of networking and internetworking courses on routing protocols and Cisco routers over the past 15 years. Jennifer can be contacted at jennifer.carroll@ieee.org.

About the Technical Reviewers

Frank Knox, Chief Technical Officer, has been with Skyline Computer for a little over six years. He is a dual CCIE (CCIE No. 3698: SNA/IP and Routing/Switching) as well as a CCSI. In addition to his CTO responsibilities, Frank teaches several advanced Cisco-related courses, including a one-week CCIE Lab Preparation Workshop. He is considered to be an expert in mainframe attached router technologies and in the technologies and issues associated with integrated networking (for example, SNA/IP and Voice/Data). He has more than 37 years of networking experience with IBM, GTE (Verizon) Directories, and Skyline Computer Corp. This experience includes field service, field support, product planning, management, and all facets of networking education. In addition, he developed and taught several courses for the University of Dallas Telecommunications MBA program. Frank also has an MS degree in Telecommunications from Pace University (4.0 GPA).

After working in various roles as an engineer within Cisco for the past 6.5 years, **Steven Edward Moore** transitioned to the IP Routing Protocol Scalability Team. There, his focus encompasses all aspects of extending network and protocol scalability: considering new features and optimizations to the protocol architecture, designing tests to measure current protocol scalability, working with customers to implement scaling functionality in their network, and participating in events such as Networkers to educate others on how to enhance their network's performance and scalability from the routing perspective.

Rena Yang is a software engineer at Cisco Systems. She has more than six years of experience implementing code in Cisco IOS. She currently works on IS-IS. Before this, she focused on IPv4, UDP, access lists, policy routing, and routing infrastructure. Rena holds a bachelor's of science and masters of engineering in computer science from MIT.

Dedications

I would like to dedicate this book to my wife, Sara, and my children, Anna, Carol, James, and Katherine. -Jeff

I would like to dedicate this book to my husband, Mike, and sons, Mitchell and Jonathan. Their patience and support helped me complete this book. -Jennifer

Acknowledgments

Many thanks to Brett Bartow, Chris Cleveland, Andrew Cupp, San Dee Phillips, and all of the staff of Cisco Press who made this book possible.

The technical editors, Steven Moore, Rena Yang and Frank Knox, did a fantastic job. We want to thank them for their outstanding advice and recommendations.

We want to thank Frank Knox, Carl Pike, Chris Tonini, and the rest of the employees of Skylabs networks. Skylabs' lab setup and access to the lab is easy to use and had everything we needed to complete all the configurations and case studies in this book.

Contents at a Glance

Foreword	xxii
Introduction	xxiii
Part I	Routing Basics 3
Chapter 1	TCP/IP Review 5
Chapter 2	IPv6 Overview 49
Chapter 3	Static Routing 81
Chapter 4	Dynamic Routing Protocols 131
Part II	Interior Routing Protocols 167
Chapter 5	Routing Information Protocol (RIP) 169
Chapter 6	RIPv2, RIPng, and Classless Routing 201
Chapter 7	Enhanced Interior Gateway Routing Protocol (EIGRP) 251
Chapter 8	OSPFv2 335
Chapter 9	OSPFv3 477
Chapter 10	Integrated IS-IS 513
Part III	Route Control and Interoperability 629
Chapter 11	Route Redistribution 631
Chapter 12	Default Routes and On-Demand Routing 677
Chapter 13	Route Filtering 701
Chapter 14	Route Maps 731
Part IV	Appendixes 767
Appendix A	Tutorial: Working with Binary and Hex 769
Appendix B	Tutorial: Access Lists 775
Appendix C	CCIE Preparation Tips 803
Appendix D	Answers to Review Questions 809
Appendix E	Solutions to Configuration Exercises 827
Appendix F	Solutions to Troubleshooting Exercises 881
Index 887	

Table of Contents

Foreword xxii Introduction xxiii Part I Routing Basics 3 Chapter 1 TCP/IP Review 5 TCP/IP Protocol Layers 5 IP Packet Header 7 IPv4 Addresses 16 First Octet Rule 18 Address Masks 20 Subnets and Subnet Masks 22 Designing Subnets 24 Breaking the Octet Boundary 25 Troubleshooting a Subnet Mask 29 Address Resolution Protocol (ARP) 30 Proxy ARP 35 Gratuitous ARP 36 Reverse ARP 36 Internet Control Message Protocol (ICMP) 37 Host-to-Host Layer 41 TCP 41 UDP 44 Looking Ahead 45 Summary Table: Chapter 1 Command Review 45 Recommended Reading 46 Review Questions 46 Configuration Exercises 47 Troubleshooting Exercises 47 Chapter 2 IPv6 Overview 49 IPv6 Addresses 50 Address Representation 50 IPv6 Address Types 52 Global Unicast Addresses 53

Identifying IPv6 Address Types 54 Local Unicast Addresses 55 Anycast Addresses 55 Multicast Addresses 56 Embedded IPv4 Addresses 58 IPv6 Packet Header Format 58 Extension Headers 60 ICMPv6 63 Neighbor Discovery Protocol 64 NDP Messages 65 Router Discovery 70 Address Autoconfiguration 71 Duplicate Address Detection 73 Neighbor Address Resolution 74 Privacy Addresses 75 Neighbor Unreachability Detection 76 Looking Ahead 77 **Review Questions** 77 Static Routing 81 Route Table 81 Configuring Static Routes 84 Case Study: Simple IPv4 Static Routes 85 Case Study: Simple IPv6 Static Routes 90 Case Study: Summary Routes 94 Case Study: Alternative Routes 96 Case Study: Floating Static Routes 97 Case Study: IPv6 Floating Static Routes 100 Case Study: Load Sharing 102 Load Sharing and Cisco Express Forwarding 103 Per Destination Load Sharing and Fast Switching Per Packet Load Sharing and Process Switching 105 Which Switching Method Will Be Used? 106 Case Study: Recursive Table Lookups 107 Troubleshooting Static Routes 109 Case Study: Tracing a Failed Route 109 Case Study: A Protocol Conflict 112 Case Study: A Replaced Router 116 Case Study: Tracing An IPv6 Failed Route 120 Looking Ahead 122

105

Chapter 3

Summary Table: Chapter 3 Command Review 123 **Review Questions** 124 Configuration Exercises 124 Troubleshooting Exercises 126 Chapter 4 Dynamic Routing Protocols 131 Routing Protocol Basics 131 Path Determination 132 Metrics 133 Hop Count 134 Bandwidth 134 Load 135 Delay 135 Reliability 135 Cost 135 Convergence 135 Load Balancing 137 **Distance Vector Routing Protocols** 137 Common Characteristics 138 Periodic Updates 138 Neighbors 138 Broadcast Updates 138 Full Routing Table Updates 139 Routing by Rumor 139 **Route Invalidation Timers** 140 Split Horizon 141 Counting to Infinity 143 Triggered Updates 144 Holddown Timers 144 Asynchronous Updates 145 Link State Routing Protocols 146 Neighbors 147 Link State Flooding 147 Sequence Numbers 148 Aging 153 Link State Database 154 SPF Algorithm 156 Areas 160 Interior and Exterior Gateway Protocols 160 Static or Dynamic Routing? 162

Looking Ahead 164 Recommended Reading 164 Review Questions 164

Part II Interior Routing Protocols 167

Chapter 5 Routing Information Protocol (RIP) 169

Operation of RIP 170 RIP Timers and Stability Features 170 RIP Message Format 172 Request Message Types 174 Classful Routing 175 Classful Routing: Directly Connected Subnets 176 Classful Routing: Summarization at Boundary Routers 176 Classful Routing: Summary 178

Configuring RIP 178

Case Study: A Basic RIP Configuration 178 Case Study: Passive Interfaces 181

Case Study: Configuring Unicast Updates 182

Case Study: Discontiguous Subnets 184

Case Study: Manipulating RIP Metrics 187

Case Study: Minimizing the Impact of Updates 190

Troubleshooting RIP 193

Looking Ahead 193

Summary Table: Chapter 5 Command Review 193

Recommended Reading 194

Review Questions 194

Configuration Exercises 194

Troubleshooting Exercises 196

Chapter 6 RIPv2, RIPng, and Classless Routing 201

Operation of RIPv2 201 RIPv2 Message Format 202 Compatibility with RIPv1 205 Classless Route Lookups 205 Classless Routing Protocols 206 Variable-Length Subnet Masking 206 Authentication 210

Operation of RIPng 212 Configuring RIPv2 214 Case Study: A Basic RIPv2 Configuration 215 Case Study: Compatibility with RIPv1 215 Case Study: Using VLSM 218 Case Study: Discontiguous Subnets and Classless Routing 220 Case Study: Authentication 222 Configuring RIPng 224 Case Study: Basic RIPng Configuration 224 Case Study: RIPng Process Customization 232 Case Study: Metric Manipulation 233 Case Study: Route Summarization 235 Troubleshooting RIPv2 and RIPng 236 Case Study: Misconfigured VLSM 236 Looking Ahead 242 Summary Table: Chapter 6 Command Review 242 Recommended Reading 244 Review Questions 244 Configuration Exercises 244 Troubleshooting Exercises 246 Enhanced Interior Gateway Routing Protocol (EIGRP) 251 The Roots of EIGRP: An Overview of IGRP 251 Process Domains 252 IGRP Timers and Stability Features 254 IGRP Metrics 255 From IGRP to EIGRP 261 Operation of EIGRP 263 Protocol-Dependent Modules 263 Reliable Transport Protocol 264 Neighbor Discovery/Recovery 265 Diffusing Update Algorithm 266 DUAL: Preliminary Concepts 267 DUAL Finite State Machine 273 Diffusing Computation: Example 1 276 Diffusing Computation: Example 2 280

Chapter 7

EIGRP Packet Formats 287 EIGRP Packet Header 288 General TLV Fields 289 IP-Specific TLV Fields 290 Address Aggregation 293 EIGRP and IPv6 297 Configuring EIGRP 297 Case Study: A Basic EIGRP Configuration 297 Case Study: Unequal-Cost Load Balancing 299 Case Study: Setting Maximum Paths 302 Case Study: Multiple EIGRP Processes 305 Case Study: Disabling Automatic Summarization 307 Case Study: Stub Routing 309 Case Study: Address Summarization 315 Authentication 316 Troubleshooting EIGRP 317 Case Study: A Missing Neighbor 318 Stuck-in-Active Neighbors 323 Looking Ahead 328 Summary Table: Chapter 7 Command Review 328 **Review Questions** 329 Configuration Exercises 330 Troubleshooting Exercises 332 OSPFv2 335 Operation of OSPF 336 Neighbors and Adjacencies 337 Hello Protocol 338 Network Types 339 Designated Routers and Backup Designated Routers 340 OSPF Interfaces 344 OSPF Neighbors 350 Flooding 363 Areas 367 Router Types 369 Partitioned Areas 371 Virtual Links 373 Link-State Database 374 LSA Types 377

Stub Areas

386

Chapter 8

Route Table 389 390 Destination Types Path Types 391 Route Table Lookups 393 Authentication 393 OSPF over Demand Circuits 393 OSPF Packet Formats 395 Packet Header 396 Hello Packet 398 Database Description Packet 399 Link State Request Packet 400 Link State Update Packet 401 Link State Acknowledgment Packet 402 OSPF LSA Formats 402 LSA Header 403 Router LSA 403 Network LSA 406 Network and ASBR Summary LSAs 407 Autonomous System External LSA 408 NSSA External LSA 409 Options Field 410 Configuring OSPF 411 Case Study: A Basic OSPF Configuration 411 Case Study: Setting Router IDs with Loopback Interfaces 414 Case Study: Domain Name Service Lookups 417 Case Study: OSPF and Secondary Addresses 418 Case Study: Stub Areas 423 Case Study: Totally Stubby Areas 426 Case Study: Not-So-Stubby Areas 428 Case Study: Address Summarization 435 Case Study: Filtering Between Areas 441 Case Study: Authentication 441 Case Study: Virtual Links 444 Case Study: OSPF on NBMA Networks 446 Case Study: OSPF over Demand Circuits 454 Troubleshooting OSPF 455 Case Study: An Isolated Area 460 Case Study: Misconfigured Summarization 463 Looking Ahead 466 Summary Table: Chapter 8 Command Review 466

	Recommended Reading 469
	Review Questions 469
	Configuration Exercises 470
	Troubleshooting Exercises 472
Chapter 9	OSPFv3 477
	Operation of OSPFv3 477 OSPFv3 Differences from OSPFv2 478 OSPFv3 Messages 479 An Overview of OSPFv3 LSAs 481 OSPFv3 LSA Formats 484 The Router LSA 484 Network LSA 486 Inter-Area Prefix LSA 486 Inter-Area Router LSA 487 AS-External LSA 488 Link LSA 489 Intra-Area Prefix LSA 491 Options Field 493
	Configuring OSPFv3 494 Case Study: A Basic OSPFv3 Configuration 494 Case Study: Stub Areas 497 Case Study: Multiple Instances on a Link 499 Case Study: OSPFv3 on NBMA Networks 500
	Troubleshooting OSPFv3 506 Case Study: Frame-Relay Mapping 506
	Looking Ahead 509
	Summary Table: Chapter 9 Command Review 509
	Recommended Reading 510
	Review Questions 510
	Configuration Exercises 511
Chapter 10	Integrated IS-IS 513
	Operation of Integrated IS-IS 515 IS-IS Areas 516 Network Entity Titles 519 IS-IS Functional Organization 521 Subnetwork Dependent Functions 521 Subnetwork Independent Functions 526

IS-IS PDU Formats 534 TLV Fields 536 IS-IS Hello PDU Format 539 IS-IS Link State PDU Format 546 IS-IS Sequence Numbers PDU Format 552 Extensions to IS-IS 554 3-Way Handshaking 555 Domain-Wide Prefix Distribution 556 Wide Metrics 558 Routing IPv6 with IS-IS 560 Dynamic Hostname Exchange 562 Multiple Topologies 562 Mesh Groups 566 Flooding Delays 571 Improving SPF Efficiency 573 Configuring Integrated IS-IS 574 Case Study: A Basic IPv4 Integrated IS-IS Configuration 574 Case Study: Changing the Router Types 579 Case Study: An Area Migration 581 Case Study: Route Summarization 585 Case Study: Authentication 587 Case Study: A Basic Integrated IS-IS Configuration for IPv6 591 Case Study: Transition to Multiple Topology Mode 596 Case Study: Route Leaking Between Levels 598 Case Study: Multiple L1 Areas Active on A Router 604 Troubleshooting Integrated IS-IS 606 Troubleshooting IS-IS Adjacencies 607 Troubleshooting the IS-IS Link-State Database 610 Case Study: Integrated IS-IS on NBMA Networks 615 Looking Ahead 619 Summary Table: Chapter 10 Command Review 619 Review Questions 623 Configuration Exercises 624 Troubleshooting Exercises 626

Part III Route Control and Interoperability 629

Chapter 11 Route Redistribution 631

Principles of Redistribution 632 Metrics 633

	Administrative Distances 633 Redistributing from Classless to Classful Protocols 639	
	Configuring Redistribution 642 Case Study: Redistributing IGRP and RIP 645 Case Study: Redistributing EIGRP and OSPF 646 Case Study: Redistribution and Route Summarization 651 Case Study: Redistributing OSPFv3 and RIPng 657 Case Study: Redistributing IS-IS and RIP/RIPng 663 Case Study: Redistributing Static Routes 669	
	Looking Ahead 672	
	Summary Table: Chapter 11 Command Review 672	
	Review Questions 673	
	Configuration Exercises 673	
	Troubleshooting Exercises 674	
Chapter 12	Default Routes and On-Demand Routing 677	
	Fundamentals of Default Routes 677	
	Fundamentals of On-Demand Routing 680	
	Configuring Default Routes and ODR 681 Case Study: Static Default Routes 682 Case Study: The Default-Network Command 687 Case Study: The Default-Information Originate Command 691 Case Study: Configuring On-Demand Routing 697	
	Looking Ahead 698	
	Summary Table: Chapter 12 Command Review 698	
	Review Questions 699	
Chapter 13	Route Filtering 701	
	Configuring Route Filters 702 Case Study: Filtering Specific Routes 703 Case Study: Route Filtering and Redistribution 708 Case Study: A Protocol Migration 711 Case Study: Multiple Redistribution Points 716 Case Study: Using Administrative Distances to Set Router Preferences	722
	Looking Ahead 724	
	Summary Table: Chapter 13 Command Review 724	

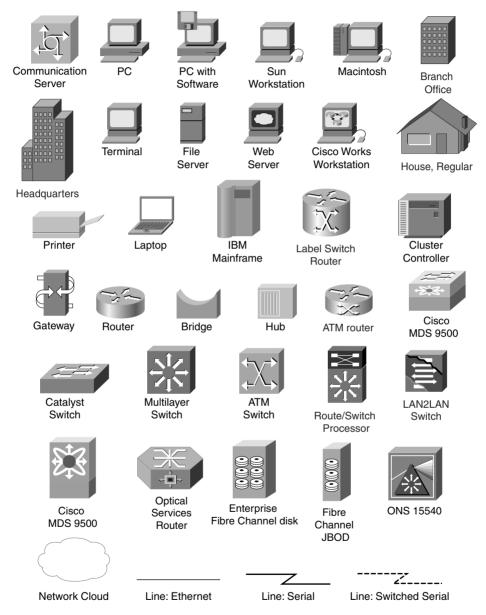
Configuration Exercises 724 Troubleshooting Exercises 727 Chapter 14 Route Maps 731 Basic Uses of Route Maps 731 Configuring Route Maps 734 Case Study: Policy Routing 737 Case Study: Policy Routing and Quality of Service Routing 744 Case Study: Route Maps and Redistribution 747 Case Study: Route Tagging 752 Case Study: Filtering Tagged Routes Out of OSPF Route Table 757 Case Study: IPv6 Redistribution with Route Maps 759 Looking Ahead 761 Summary Table: Chapter 14 Command Review 761 Review Questions 763 Configuration Exercises 763 Troubleshooting Exercise 764

Part IV Appendixes 767

- Appendix A Tutorial: Working with Binary and Hex 769
- Appendix B Tutorial: Access Lists 775
- Appendix C CCIE Preparation Tips 803
- Appendix D Answers to Review Questions 809
- Appendix E Solutions to Configuration Exercises 827
- Appendix F Solutions to Troubleshooting Exercises 881

Index 887

Icons Used in This Book



Command Syntax Conventions

The conventions used to present command syntax in this book are the same conventions used in the IOS Command Reference. The Command Reference describes these conventions as follows:

- **Boldface** indicates commands and keywords that are entered literally as shown. In actual configuration examples and output (not general command syntax), boldface indicates commands that are manually input by the user (such as a **show** command).
- *Italics* indicate arguments for which you supply actual values.
- Vertical bars (l) separate alternative, mutually exclusive elements.
- Square brackets [] indicate optional elements.
- Braces { } indicate a required choice.
- Braces within brackets [{ }] indicate a required choice within an optional element.

Foreword

In 1976, when I saw my first Arpanet IMP at Digital Equipment Corporation, networks as we know them today were in their infancy. SNA, XNS, and DECnet were under early development, and packet switching versus circuit switching was the hot topic of the day. Those of us involved in the design of the switching and routing algorithms were dealing with routers (although we didn't call them that) that had 64 kilobytes of memory, data link of 56 kilobits were considered blindingly fast, and networks with 256 nodes were big enough that if you were the salesman who sold those 256 computers, you would retire fabulously wealthy.

Thirty years is a long time, and today the individual networks that make up the Internet contain thousands or tens of thousands of nodes, while the Internet as a whole contains hundreds of millions of computers. Most striking in the evolution over this human generation is that the foundations of the Internet laid down in the TCP/IP protocol suite have survived mostly intact through four or more generations of computing architectures, three complete generations of operating system technology, and an increase of five orders of magnitude in transmission speeds.

Yet, we still treat routing in packet-switched networks as a black art. Why is that?

First, designing robust, scalable distributed algorithms is hard. Despite our best intentions to make them simple, complexity creeps in to deal with the inevitable special cases, optimizations, peculiar topologies, and link technologies one encounters. Because a "fork lift upgrade" of an entire network is rarely feasible, we have multiple generations of technology present simultaneously, and we must maintain backward-compatibility with essentially no disruption to deployed services. As policies governing the routing of packets become more sophisticated, our ability to devise automated discovery and configuration procedures gets overwhelmed, and we fall back on manual configuration and performance tuning techniques. Finally, as the environment in which these networks are operated has evolved from a cooperative one where trust was implicit to one in which the network is subject to both inside and outside attack, designing and deploying routing systems that can be made secure has become an urgent priority.

Routing TCP/IP tackles this black art comprehensively. The present Volume 1 covers all the needed fundamentals of TCP/IP networks and gives you all the tools needed to understand how routing is accomplished within a single administrative region of the Internet. Straightforward ideas of packet-switched routing are presented first in the chapters on addressing and static routing. The most popular IGPs—RIP, EGRP, OSPF, and ISIS—are covered in depth. Advanced topics in route redistribution, route filtering, and policy routing round out Volume 1.

This second edition also adds essential material on IPv6 as well as bringing all the material up to date with examples and configurations for the latest releases of Cisco IOS.

For anyone wanting a comprehensive understanding of how routing in TCP/IP networks really works, from the design principles of routing algorithms, to the evolution of addressing schemes, to the practical aspects of designing and configuring the routing of large autonomous systems, this is the book for you.

David Oran Cisco Fellow

xxiii

Introduction

Routing is an essential element of all but the smallest data communications networks. At one level, routing and the configuration of routers are quite simple. But as networks grow in size and complexity, routing issues can become at once both large and subtle. Perversely, perhaps, we are grateful for the difficult problems large-scale routing can present—as network systems consultants, these problems are our bread and butter. Without them, the phrase "You want fries with that?" could be an unfortunate part of our daily vocabulary.

Cisco Certified Internetwork Experts are widely recognized for their ability to design, troubleshoot, and manage large networks. This recognition comes from the fact that you cannot become a CCIE by attending a few classes and then regurgitating some memorized facts onto a written test. A CCIE has proven expertise in an intense, famously difficult hands-on lab exam.

Objectives

This book is the first of two volumes that focuses on TCP/IP routing issues. Early in the writing of the first edition, Kim Lew, former Cisco Systems program manager, said, "Our objective is to make CCIEs, not to make people who can pass the CCIE lab." We entirely agree with that statement and have used it as a guiding principle throughout the writing of this book. Although the book includes many case studies and exercises to help you prepare for the CCIE lab, my primary objective is to increase your understanding of IP routing—both on a generic level and as it is implemented on Cisco routers.

Audience

The audience for this book is any network designer, administrator, or engineer who needs a full understanding of the interior routing protocols of TCP/IP. Although the practical aspects of the book focus on the Cisco IOS, the information is applicable to any routing platform.

The book is not only for readers who plan to become CCIEs, but for people who wish to advance their knowledge of TCP/IP routing. These readers will fall into one of three categories:

- The "beginners" who have some basic networking knowledge and wish to begin a deep study of networking.
- The intermediate-level networking professionals who have experience with routers, Cisco or otherwise, and plan to advance that experience to the expert level.
- The highly experienced networking experts. These individuals have extensive hands-on expertise with Cisco routers and are ready to take the CCIE lab; however, they want a structured review and series of exercises for verification and validation.

CCIE Professional Development: Routing TCP/IP, Volume I focuses primarily on intermediate-level networking professionals while offering to beginners a structured outline of fundamental information and to experts the required challenges to hone their skills.

Changes from First Edition

There are several factors influencing the changes contained in this second edition. The first factor is the CCIE itself. When I (Jeff) wrote the first edition of this book, the CCIE—specifically what is now

called the Routing and Switching specialty of the CCIE—was the only certification Cisco Systems offered. Now, there is a series of certifications creating a path to the CCIE at the pinnacle. Moreover, the typical networking professional is more knowledgeable than in 1997. Given this, we have eliminated the first chapter of the original book, which covered such very basic concepts as the definition of bridges and routers and network addresses. (When was the last time you even saw a bridge in a network?)

The second factor influencing the changes in this edition is the changes in the Cisco Systems IOS. IGRP, which was frequently used when the first edition was written, is now a legacy protocol whose main significance is as the ancestor of EIGRP. Therefore the IGRP chapter of the first edition has been eliminated and IGRP is covered for historical perspective early in the EIGRP chapter. The IOS command suite itself has expanded to accommodate new functions and options; we have made every effort to include the commands and protocol extensions that did not exist in the late 1990s.

Lastly, a protocol that existed mostly only in proposal form in 1997—IPv6—is now in the early stages of worldwide deployment. You can expect to need a detailed knowledge of this protocol and the extensions to IP routing protocols that support it in the near future, if not already, so this second edition delves deeply into routing IPv6.

Other changes in this edition are semantic. For example, in the first edition, I (Jeff) made a point of differentiating between a "network" as a data link and an "internetwork" as a set of networks connected by routers. Although that terminology is certainly accurate, it is clumsy, and "internetwork" is seldom used these days. Instead, "network" usually refers to everything from a local link to worldwide autonomous systems operated by the likes of Level 3, NTT, and Sprint. We have attempted to bring the terminology in this edition up to modern, common usage.

Organization

The 14 chapters of the book are divided into three parts.

Part I, "Routing Basics," examines the basics of IPv4 and IPv6, and the basics of routing. Although more advanced readers may wish to skip the first chapter, we recommend that they at least skim Chapter 3, "Static Routing," and Chapter 4, "Dynamic Routing Protocols." And, of course, if you are not yet familiar with IPv6, Chapter 2, "IPv6 Overview," is a must-read.

Part II, "Interior Routing Protocols," covers the IP Interior Gateway Protocols. Each protocol-specific chapter begins with a discussion of the theory, mechanics, and parameters of the protocol. This general overview is followed by case studies on configuring and troubleshooting the protocol using Cisco Systems' IOS in various network topologies.

The Exterior Gateway Protocol, BGP, and topics such as multicast routing, Quality of Service, router security and management, and Network Address Translation, are covered in "Routing TCP/IP, Volume II."

Part III, "Route Control and Interoperability," examines the tools available for creating and managing interoperability with multiple IP routing protocols, and also such tools as default routes and route filtering. As such, the chapters of this last part provide an introduction to the tools necessary for building the complex routing policies introduced in Volume II. These chapters, like the ones in Part II, begin with concepts and conclude with case studies.

Book Features

Most chapters conclude with a set of review questions, configuration exercises, and troubleshooting exercises. The review questions focus on the theoretical aspects of the chapter topic, whereas the configuration and troubleshooting exercises address Cisco-specific aspects of the chapter topic.

Also at the end of each chapter is a table with a brief description of all important Cisco IOS commands used in that chapter. The conventions used to present these commands are the same conventions used in the IOS Command Reference and presented earlier in this introduction.

This chapter covers the following subjects:

- Basic Uses of Route Maps
- Configuring Route Maps

CHAPTER 14

Route Maps

Route maps are similar to access lists; they both have criteria for matching the details of certain packets and an action of permitting or denying those packets. Unlike access lists, though, route maps can add to each "match" criterion a "set" criterion that actually changes the packet in a specified manner, or changes route information in a specified manner. Route maps also allow you more options for matching a given packet. Altogether, route maps are a powerful tool for creating customized routing policies in your network.

Basic Uses of Route Maps

Route maps can be used for both redistribution and for policy routing. Although redistribution has been covered extensively in previous chapters, this chapter introduces the topic of policy routing. And most commonly, they are an essential tool in large-scale Border Gateway Protocol (BGP) implementations. The use of route maps to implement BGP routing policies is outside the scope of this volume, and is covered in "Routing TCP/IP," Volume II (CCIE Professional Development) (1-57870-089-2).

Policy routes are nothing more than sophisticated static routes. Whereas static routes forward a packet to a specified next hop based on the destination address of the packet, policy routes can forward a packet to a specified next hop based on the source of the packet or other fields in the packet header. Policy routes can also be linked to extended IP access lists so that routing might be based on such things as protocol types and port numbers. Like a static route, a policy route influences the routing only of the router on which it is configured.

Figure 14-1 shows an example of a typical policy routing application. AbnerNet is connected to two Internet service providers via router Dogpatch. AbnerNet's corporate policy dictates that some users' Internet traffic should be sent via ISP 1 and other users' Internet traffic should be sent via ISP 2. If either ISP should become unavailable, the traffic normally using that provider would be sent to the other provider. A policy route at Dogpatch can distribute Internet traffic in accordance with local policy. The distribution of traffic might be based on subnet, specific user, or even user applications.

Figure 14-1 Policy routing allows traffic from AbnerNet to be routed to one of its two Internet service providers based on parameters such as source address, source/destination address combinations, packet size, or application-level ports.

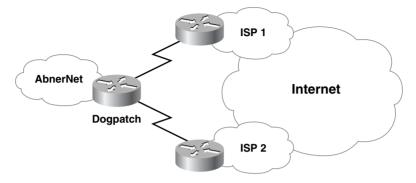
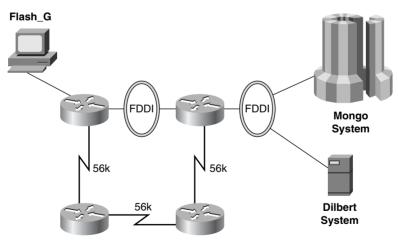


Figure 14-2 shows another use for policy routing. One of the systems on the right watches for invasion forces from the planet Mongo, while the other stores back copies of *Dilbert* comic strips. Policy routes can be configured to route the critical traffic from the Mongo System to Flash_G over the FDDI (Fiber Distributed Data Interface) link and to route the lower-priority Dilbert traffic over the 56K links—or vice versa.

Figure 14-2 Policy routing allows high-priority traffic from the Mongo System to be routed over the FDDI link while low-priority traffic from the Dilbert System is routed over the 56K links.



Tables 14-1 and 14-2 show the **match** and **set** commands that can be used with redistribution, and Tables 14-3 and 14-4 show the **match** and **set** commands that can be used with policy routing.

Command	Description
match interface <i>type number</i> [type number]	Matches routes that have their next hop out one of the interfaces specified
match ip address {access-list-number name} [access-list-number name]	Matches routes that have a destination address specified by one of the access lists
match ip next-hop { <i>access-list-number</i> <i>name</i> } [<i>access-list-number</i> <i>name</i>]	Matches routes that have a next-hop router address specified by one of the access lists
match ip route-source { <i>access-list-number</i> <i>name</i> } [<i>access-list-number</i> <i>name</i>]	Matches routes that have been advertised by routers at the addresses specified in the access lists
match metric metric-value	Matches routes with the specified metric
match route-type {internal external [type-1 type-2] level-1 level-2}	Matches OSPF, EIGRP, or IS-IS routes of the specified type
match tag tag-value [tag-value]	Matches routes with the specified tags

Table 14-1match commands that can be used with redistribution.

 Table 14-2
 set commands that can be used with redistribution.

Command	Description
set level {level-1 level-2 level-1-2 stub-area backbone}	Sets the IS-IS level or the OSPF area into which a matched route is to be redistributed
<pre>set metric {metric-value bandwidth delay reliability loading mtu}</pre>	Sets the metric value for a matched route
set metric-type {internal external type-1 type-2}	Sets the metric type for a matched route being redistributed into IS-IS or OSPF
set next-hop next-hop	Sets the next-hop router address for a matched route
set tag tag-value	Sets a tag value for a matched route

Table 14-3match commands that can be used with policy routing.

Command	Description
match ip address {access-list-number name} [access-list-number name]	Matches a packet with the characteristics specified in the standard or extended access lists
match length min max	Matches the Layer 3 length of a packet

Command	Description
set default interface <i>type number</i> [type number]	Sets the outgoing interface for matched packets when there is no explicit route to the destination
set interface <i>type number</i> [<i>type number</i>]	Sets the outgoing interface for matched packets when there is an explicit route to the destination
set ip default next-hop <i>ip-address</i> [<i>ip-address</i>]	Sets the next-hop router address for matched packets when there is no explicit route to the destination
set ip next-hop <i>ip-address</i> [<i>ip-address</i>]	Sets the next-hop router address for matched packets when there is an explicit route to the destination
set ip precedence precedence	Sets the precedence bits in the Type of Service field of matched IP packets
set ip tos type-of-service	Sets the TOS bits in the Type of Service field of matched packets

Table 14-4 set commands that can be used with policy routing.

Configuring Route Maps

Like access lists (see Appendix B, "Tutorial: Access Lists"), route maps by themselves affect nothing; they must be "called" by some command. The command will most likely be either a policy routing command or a redistribution command. Policy routing will send packets to the route map, whereas redistribution will send routes to the route map. The case studies in this section demonstrate the use of route maps for both redistribution and policy routing.

Route maps are identified by a name. For example, the route map in Example 14-1 is named Hagar.

Example 14-1 A route map named Hagar is defined in this configuration.

```
route-map Hagar permit 10
match ip address 110
set metric 100
```

Each route map statement has a "permit" or "deny" action and a sequence number. This route map shows a permit action and a sequence number of 10. These settings are the defaults—that is, if no action or sequence number is specified when the route map is configured, the route map will default to a permit and a sequence number of 10.

The sequence number allows the identification and editing of multiple statements. Consider the configuration steps in Example 14-2.

Example 14-2 *Route map Hagar is modified in this configuration.*

route-map Hagar 20 match ip address 111 set metric 50 route-map Hagar 15 match ip address 112 set metric 80

Here, a second and third set of route map statements, each with their own **match** and **set** statements, have been added to route map Hagar. Notice that a sequence number of 20 was configured first and then a sequence number of 15. In the final configuration, the IOS has placed statement 15 before 20 even though it was entered later, as shown in Example 14-3.¹

Example 14-3 IOS places the commands in sequential order.

```
route-map Hagar permit 10
match ip address 110
set metric 100
!
route-map Hagar permit 15
match ip address 112
set metric 80
!
route-map Hagar permit 20
match ip address 111
set metric 50
```

The sequence numbers also allow for the elimination of individual statements. For example, the statement

Linus(config)#no route-map Hagar 15

deletes statement 15 and leaves the other statements intact, as shown in Example 14-4.

Example 14-4 Route-map Hagar after the match/set statements associated with sequence 15 have been removed.

```
route-map Hagar permit 10
match ip address 110
set metric 100
!
route-map Hagar permit 20
match ip address 111
set metric 50
```

Be careful when editing route maps. In this example, if **no route-map Hagar** had been typed, without specifying a sequence number, the entire route map would have been deleted. Likewise, if no sequence numbers had been specified when the additional **match** and **set** statements were added, they would have simply changed statement 10.²

² Depending upon your IOS version, trying to change a match or set route-map statement without specifying a sequence number might result in an IOS message "% Please specify the entry by its sequence," rather than assuming that sequence number 10 is to be changed.

¹ Notice also that no action was specified in the configuration steps, so the default **permit** appears in the final configuration.

A packet or route is passed sequentially through route map statements. If a match is made, any **set** statements are executed and the permit or deny action is executed. As with access lists, processing stops when a match is made and the specified action is executed; the route or packet is not passed to subsequent statements. Consider the route map in Example 14-5.

Example 14-5 Route-map Sluggo.

```
route-map Sluggo permit 10
match ip route-source 1
set next-hop 192.168.1.5
!
route-map Sluggo permit 20
match ip route-source 2
set next-hop 192.168.1.10
!
route-map Sluggo permit 30
match ip route-source 3
set next-hop 192.168.1.15
```

If a route does not match statement 10, it will be passed to statement 20. If a match is made at statement 20, the **set** command will be executed and the route will be permitted. The matched route will not be passed on to statement 30.

The behavior of a "deny" action depends on whether the route map is being used for policy routing or for redistribution. If a route map is being used for redistribution and a route matches a statement with a deny action, the route will not be redistributed. If the route map is being used for policy routing and a packet matches a statement with a deny action, the packet is not policy routed but is passed back to the normal routing process for forwarding.

Again as with access lists, there must be a default action for the route map to take in the event that a route or packet passes through every statement without a match. An implicit deny exists at the end of every route map. Routes that pass through a redistribution route map without a match are not redistributed, and packets that pass through a policy route map without a match are sent to the normal routing process.

If no **match** statement is configured under a route map statement, the default action is to match everything.

Each map statement might have multiple match and set statements, as shown in Example 14-6.

Example 14-6 Route map Garfield contains multiple match and set statements for the map statement with sequence number 10.

```
route-map Garfield permit 10
match ip route-source 15
match interface Serial0
set metric-type type-1
set next-hop 10.1.2.3
```

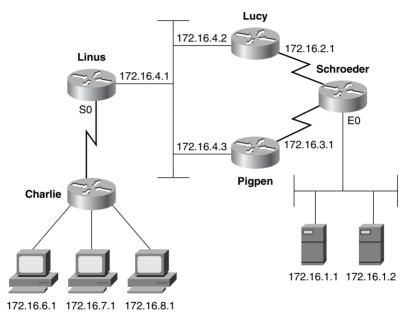
In a case such as this, every **match** statement must be matched for the **set** statements to be executed.

Case Study: Policy Routing

Policy routing is defined with the command **ip policy route-map**. The command is configured on an interface and affects incoming packets only.

Suppose a policy were to be implemented on Linus in Figure 14-3 such that traffic from subnet 172.16.6.0/24 would be forwarded to Lucy and traffic from subnet 172.16.7.0/24 would be forwarded to Pigpen. Linus's configuration is displayed in Example 14-7.

Figure 14-3 *Policy routes can be configured at Linus to route some packets through Lucy and other packets through Pigpen.*



Example 14-7 Linus's policy routing configuration.

```
interface Serial0
ip address 172.16.5.1 255.255.255.0
ip policy route-map Sally
!
access-list 1 permit 172.16.6.0 0.0.0.255
access-list 2 permit 172.16.7.0 0.0.0.255
!
route-map Sally permit 10
match ip address 1
set ip next-hop 172.16.4.2
!
route-map Sally permit 15
match ip address 2
set ip next-hop 172.16.4.3
```

The policy routing command on S0 sends incoming packets to route map Sally. Statement 10 of route map Sally uses access list 1 to identify source addresses from subnet 172.16.6.0/24. If a match is made, the packet is forwarded to Lucy, whose next-hop interface address is 172.16.4.2. If no match is made, the packet is sent to statement 15. That statement uses access list 2 to match source addresses from subnet 172.16.7.0/24. If a match is made at that statement, the packet is forwarded to Pigpen (172.16.4.3). Any packets that do not match statement 15, such as packets sourced from subnet 172.16.8.0/24, are routed normally. Example 14-8 shows the results of the policy route.³

Example 14-8 The policy route configured on Linus's S0 interface routes packets from subnet 172.16.6.0/24 to Lucy (172.16.4.2) and routes packets from subnet 172.16.7.0/24 to Pigpen (172.16.4.3). Packets from subnet 172.16.8.0/24, which do not match the policy route, are routed normally (load balancing between Lucy and Pigpen).

```
Linus#debug ip packet 5

IP packet debugging is on for access list 5

Linus#

IP: s=172.16.7.1 (Serial0), d=172.16.1.1 (Ethernet0), g=172.16.4.3, len 60, forward

IP: s=172.16.7.1 (Serial0), d=172.16.1.1 (Ethernet0), g=172.16.4.3, len 60, forward

IP: s=172.16.7.1 (Serial0), d=172.16.1.1 (Ethernet0), g=172.16.4.3, len 60, forward

IP: s=172.16.7.1 (Serial0), d=172.16.1.1 (Ethernet0), g=172.16.4.3, len 60, forward

IP: s=172.16.6.1 (Serial0), d=172.16.1.1 (Ethernet0), g=172.16.4.2, len 60, forward

IP: s=172.16.6.1 (Serial0), d=172.16.1.1 (Ethernet0), g=172.16.4.2, len 60, forward

IP: s=172.16.6.1 (Serial0), d=172.16.1.1 (Ethernet0), g=172.16.4.2, len 60, forward

IP: s=172.16.6.1 (Serial0), d=172.16.1.1 (Ethernet0), g=172.16.4.2, len 60, forward

IP: s=172.16.8.1 (Serial0), d=172.16.1.1 (Ethernet0), g=172.16.4.2, len 60, forward

IP: s=172.16.8.1 (Serial0), d=172.16.1.1 (Ethernet0), g=172.16.4.2, len 60, forward

IP: s=172.16.8.1 (Serial0), d=172.16.1.1 (Ethernet0), g=172.16.4.2, len 60, forward

IP: s=172.16.8.1 (Serial0), d=172.16.1.1 (Ethernet0), g=172.16.4.3, len 60, forward

IP: s=172.16.8.1 (Serial0), d=172.16.1.1 (Ethernet0), g=172.16.4.2, len 60, forward

IP: s=172.16.8.1 (Serial0), d=172.16.1.1 (Ethernet0), g=172.16.4.2, len 60, forward

IP: s=172.16.8.1 (Serial0), d=172.16.1.1 (Ethernet0), g=172.16.4.2, len 60, forward

IP: s=172.16.8.1 (Serial0), d=172.16.1.1 (Ethernet0), g=172.16.4.3, len 60, forward

IP: s=172.16.8.1 (Serial0), d=172.16.1.1 (Ethernet0), g=172.16.4.3, len 60, forward

IP: s=172.16.8.1 (Serial0), d=172.16.1.1 (Ethernet0), g=172.16.4.3, len 60, forward
```

Suppose Lucy's Ethernet interface fails. Linus would still attempt to forward packets from 172.16.6.0 to Lucy's IP address. Because a match is made in the route map, even if the specified next-hop interface were down, no other matches would be attempted nor would the packet be routed normally. To force Linus to verify the availability of the next-hop address before attempting to forward the packet, use the command **set ip next-hop verify-availability**. Linus will search its CDP neighbors table to verify that the next-hop address is listed. If it is not, the policy is rejected and the packet is forwarded normally. Example 14-9 shows the output of the commands **debug ip policy** and **debug arp** while Lucy's Ethernet interface is down. Packets are matched and policy routed, even while the router is attempting to ARP for the next-hop address, without receiving an ARP reply. The packets are dropped.

Example 14-10 shows the output of the **debug ip policy** command with the addition of the **set ip next-hop verify-availability** command in the IP policy configuration. The example shows Linus's operation with Lucy's Ethernet interface still down. The packets are matched by the policy, but the policy is rejected because the next-hop address is no longer in Linus's CDP table. Since the policy is rejected, the packets are routed using the normal method.

³ Note that the **debug ip packet** command references an access list 5. This access list permits only the subnets connected to router Charlie so that uninteresting traffic is not displayed by the debug function.

Example 14-9 debug ip policy and **debug arp** on Linus shows packets are attempting to be routed according to the configured policy, even if the next hop specified by the policy is unavailable.

```
Linus#debug arp
ARP packet debugging is on
Linus#debug ip policy
Policy routing debugging is on
IP: s=172.16.6.1 (Serial0), d=172.16.2.1, len 100, FIB policy match
IP: s=172.16.6.1 (Serial0), d=172.16.2.1, len 100, policy match
IP: route map Sally, item 10, permit
IP: s=172.16.6.1 (Serial0), d=172.16.2.1 (Ethernet0), len 100, policy routed
IP: Serial0 to Ethernet0 172.16.4.2
IP ARP: sent reg src 172.16.4.1 0004.c150.e700.
                 dst 172.16.4.2 0000.0000.0000 Ethernet0
IP: s=172.16.6.1 (Serial0), d=172.16.2.1, len 100, FIB policy match
IP: s=172.16.6.1 (Serial0), d=172.16.2.1, len 100, policy match
IP: route map Sally, item 10, permit
IP: s=172.16.6.1 (Serial0), d=172.16.2.1 (Ethernet0), len 100, policy routed
IP: Serial0 to Ethernet0 172.16.4.2
IP ARP: sent reg src 172.16.4.1 0004.c150.e700.
                 dst 172.16.4.2 0000.0000.0000 Ethernet0
IP ARP: creating incomplete entry for IP address: 172.16.4.2 interface Ethernet0
IP ARP: sent reg src 172.16.4.1 0004.c150.e700,
                 dst 172.16.4.2 0000.0000.0000 Ethernet0
IP ARP throttled out the ARP Request for 172.16.4.2
```

Example 14-10 debug ip policy on Linus with set ip next-hop verify-availability configured, shows the policy is rejected (the next hop is not in Linus's CDP neighbor table) and packets are routed normally (not policy routed).

Linus#debug ip policy Policy routing debugging is on IP: s=172.16.6.1 (Serial0), d=172.16.2.1, len 100, FIB policy match IP: s=172.16.6.1 (Serial0), d=172.16.2.1, len 100, FIB policy rejected - normal forwarding IP: s=172.16.6.1 (Serial0), d=172.16.2.1, len 100, FIB policy match IP: s=172.16.6.1 (Serial0), d=172.16.2.1, len 100, FIB policy rejected - normal forwarding

Example 14-11 shows the output of the same debug command, **debug ip policy**, after Lucy's Ethernet interface is backed up. The output shows that the packets are successfully policy routed.

Example 14-11 debug ip policy on Linus with **set ip next-hop verify-availability** configured. The packets are policy routed when the next hop is verified.

```
Linus#
IP: s=172.16.6.1 (Serial0), d=172.16.2.1, len 100, FIB policy match
IP: s=172.16.6.1 (Serial0), d=172.16.2.1, g=172.16.4.2, len 100, FIB policy routed
IP: s=172.16.6.1 (Serial0), d=172.16.2.1, len 100, FIB policy match
IP: s=172.16.6.1 (Serial0), d=172.16.2.1, g=172.16.4.2, len 100, FIB policy routed
```

Standard IP access lists are used when policy routing by source address only. To route by both source and destination, an extended IP access list is used. The configuration in Example 14-12 causes packets from any subnet to host 172.16.1.1 to be forwarded to Lucy, whereas packets from host 172.16.7.1 to host 172.16.1.2 are forwarded to Pigpen. All other packets are routed normally.

Example 14-12 Policy route maps can reference extended IP access-lists to specify a source and destination address pair to match, as shown in this configuration.

```
interface Serial0
ip address 172.16.5.1 255.255.255.0
ip policy route-map Sally
!
access-list 101 permit ip any host 172.16.1.1
access-list 102 permit ip host 172.16.7.1 host 172.16.1.2
!
route-map Sally permit 10
match ip address 101
set ip next-hop 172.16.4.2
!
route-map Sally permit 15
match ip address 102
set ip next-hop 172.16.4.3
```

Route map Sally is again used, except the **match** statements now reference access lists 101 and 102. Example 14-13 shows the results.

Example 14-13 Packets from any host to host 172.16.1.1 match statement 10 of route map Sally and are forwarded to Lucy. Packets from host 172.16.7.1 to host 172.16.1.2 are forwarded to Pigpen. Packets from another address on subnet 172.16.7.0/24 to host 172.16.1.2 are not matched by Sally and are routed normally.

```
Linus#debug ip packet 5

IP packet debugging is on for access list 5

Linus#

IP: s=172.16.7.1 (Serial0), d=172.16.1.1 (Ethernet0), g=172.16.4.2, len 60, forward

IP: s=172.16.7.1 (Serial0), d=172.16.1.1 (Ethernet0), g=172.16.4.2, len 60, forward

IP: s=172.16.7.1 (Serial0), d=172.16.1.1 (Ethernet0), g=172.16.4.2, len 60, forward

IP: s=172.16.7.1 (Serial0), d=172.16.1.1 (Ethernet0), g=172.16.4.2, len 60, forward

IP: s=172.16.7.1 (Serial0), d=172.16.1.2 (Ethernet0), g=172.16.4.3, len 60, forward

IP: s=172.16.7.1 (Serial0), d=172.16.1.2 (Ethernet0), g=172.16.4.3, len 60, forward

IP: s=172.16.7.1 (Serial0), d=172.16.1.2 (Ethernet0), g=172.16.4.3, len 60, forward

IP: s=172.16.7.1 (Serial0), d=172.16.1.2 (Ethernet0), g=172.16.4.3, len 60, forward

IP: s=172.16.7.254 (Serial0), d=172.16.1.2 (Ethernet0), g=172.16.4.3, len 60, forward

IP: s=172.16.7.254 (Serial0), d=172.16.1.2 (Ethernet0), g=172.16.4.3, len 60, forward

IP: s=172.16.7.254 (Serial0), d=172.16.1.2 (Ethernet0), g=172.16.4.3, len 60, forward

IP: s=172.16.7.254 (Serial0), d=172.16.1.2 (Ethernet0), g=172.16.4.2, len 60, forward

IP: s=172.16.7.254 (Serial0), d=172.16.1.2 (Ethernet0), g=172.16.4.3, len 60, forward

IP: s=172.16.7.254 (Serial0), d=172.16.1.2 (Ethernet0), g=172.16.4.3, len 60, forward

IP: s=172.16.7.254 (Serial0), d=172.16.1.2 (Ethernet0), g=172.16.4.3, len 60, forward

IP: s=172.16.7.254 (Serial0), d=172.16.1.2 (Ethernet0), g=172.16.4.3, len 60, forward

IP: s=172.16.7.254 (Serial0), d=172.16.1.2 (Ethernet0), g=172.16.4.3, len 60, forward

IP: s=172.16.7.254 (Serial0), d=172.16.1.2 (Ethernet0), g=172.16.4.3, len 60, forward

IP: s=172.16.7.254 (Serial0), d=172.16.1.2 (Ethernet0), g=172.16.4.3, len 60, forward

IP: s=172.16.7.254 (Serial0), d=172.16.1.2 (Ethernet0), g=172.16.4.2, len 60, forward

IP: s=172.16.7.254 (Serial0), d=172.16.1.2 (Ethernet0), g=172.16.4.2, len 60, forward
```

Next, suppose your policy states that FTP traffic from the servers on subnet 172.16.1.0/24 should be forwarded to Lucy and that Telnet traffic from the same servers should be forwarded to Pigpen. This plan allows the bulk FTP traffic and the bursty, interactive Telnet traffic to be segregated on the two serial links from Schroeder. Schroeder will have the configuration in Example 14-14.

```
Example 14-14 Schroeder's policy route configuration forwarding FTP and Telnet traffic.
```

```
interface Ethernet0
ip address 172.16.1.4 255.255.255.0
ip policy route-map Rerun
!
access-list 105 permit tcp 172.16.1.0 0.0.0.255 eq ftp any
access-list 105 permit tcp 172.16.1.0 0.0.0.255 eq ftp-data any
access-list 106 permit tcp 172.16.1.0 0.0.0.255 eq telnet any
!
route-map Rerun permit 10
match ip address 105
set ip next-hop 172.16.2.1
!
route-map Rerun permit 20
match ip address 106
set ip next-hop 172.16.3.1
```

Access lists 105 and 106 are examining not only the source and destination addresses, but also the source port. In Example 14-15, the **detail** option is used with **debug ip packet** to allow observation of the packet types being forwarded by Schroeder. An access list 10 limits the displayed packets to those from 172.16.1.1 to 172.16.6.1.

Example 14-15 FTP packets (TCP ports 20 and 21) are being forwarded to Lucy, whereas Telnet packets (TCP port 23) with the same source and destination addresses are forwarded to Pigpen. Echo Reply packets (ICMP type 0), which do not find a match in the policy route, are routed normally.

```
Schroeder#debug ip packet detail 10
IP packet debugging is on (detailed) for access list 10
Schroeder#
IP: s=172.16.1.2 (Ethernet0), d=172.16.6.1 (Serial0), g=172.16.2.1, len 1064, forward
   TCP src=20, dst=1047, seq=3702770065, ack=591246297, win=14335 ACK PSH
IP: s=172.16.1.2 (Ethernet0), d=172.16.6.1 (Serial0), g=172.16.2.1, len 64, forward
   TCP src=21, dst=1046, seq=3662108731, ack=591205663, win=14335 ACK PSH
IP: s=172.16.1.2 (Ethernet0), d=172.16.6.1 (Serial0), g=172.16.2.1, len 1476, forward
   TCP src=20, dst=1047, seq=3702771089, ack=591246297, win=14335 ACK PSH
IP: s=172.16.1.2 (Ethernet0), d=172.16.6.1 (Serial1), g=172.16.3.1, len 40, forward
   TCP src=23, dst=1048, seq=3734385279, ack=591277873, win=14332 ACK
IP: s=172.16.1.2 (Ethernet0), d=172.16.6.1 (Serial1), g=172.16.3.1, len 52, forward
   TCP src=23, dst=1048, seq=3734385279, ack=591277873, win=14335 ACK PSH
IP: s=172.16.1.2 (Ethernet0), d=172.16.6.1 (Serial1), g=172.16.3.1, len 40, forward
   TCP src=23, dst=1048, seq=3734385291, ack=591277876, win=14332 ACK
IP: s=172.16.1.2 (Ethernet0), d=172.16.6.1 (Serial0), g=172.16.2.1, len 60, forward
   ICMP type=0, code=0
IP: s=172.16.1.2 (Ethernet0), d=172.16.6.1 (Serial1), g=172.16.3.1, len 60, forward
   ICMP type=0, code=0
IP: s=172.16.1.2 (Ethernet0), d=172.16.6.1 (Serial0), g=172.16.2.1, len 60, forward
   ICMP type=0, code=0
IP: s=172.16.1.2 (Ethernet0), d=172.16.6.1 (Serial1), g=172.16.3.1, len 60, forward
   ICMP type=0, code=0
```

The purpose of segregating bulk and interactive traffic, as demonstrated in the last example, is so that the small packets characteristic of interactive traffic do not become delayed by the

large packets characteristic of bulk traffic. The problem with the approach in this example is that if many types of traffic must be segregated, the access lists identifying the traffic by destination port might become prohibitively large.

If the objective is to segregate small packets from large packets, the length of the packet can be matched, as shown in Example 14-16.

Example 14-16 Schroeder's policy route configuration forwards traffic based on packet length.

```
interface Ethernet0
ip address 172.16.1.4 255.255.255.0 ip policy route-map Woodstock !
route-map Woodstock permit 20
match length 1000 1600
set ip next-hop 172.16.2.1
!
route-map Woodstock permit 30
match length 0 400
set ip next-hop 172.16.3.1
```

Here the **match length** statement specifies a minimum and a maximum packet size. Statement 20 of the route map causes all packets between 1000 and 1600 octets in length to be routed across the serial link to Lucy. Statement 30 causes all packets up to 400 octets in length to be routed across the serial link to Pigpen. Packets between 400 and 1000 octets are routed normally.

Example 14-17 shows the results of the new route map. Again there are FTP, Telnet, and Echo Reply packets from 172.16.1.2 to 172.16.6.1, but now the packets are routed according to their size instead of their addresses and ports.

Example 14-17 Packets of 1000 octets or larger are routed to Lucy, whereas packets of 400 octets or less are routed to Pigpen. Any packets between 400 and 1000 octets are routed normally.

```
Schroeder#debug ip packet detail 10
IP packet debugging is on (detailed) for access list 10
Schroeder#
IP: s=172.16.1.2 (Ethernet0), d=172.16.6.1 (Serial0), g=172.16.2.1, len 1476, forward
   TCP src=20, dst=1063, seq=1528444161, ack=601956937, win=14335 ACK PSH
IP: s=172.16.1.2 (Ethernet0), d=172.16.6.1 (Serial0), g=172.16.2.1, len 1476, forward
   TCP src=20, dst=1063, seq=1528442725, ack=601956937, win=14335 ACK PSH
IP: s=172.16.1.2 (Ethernet0), d=172.16.6.1 (Serial0), g=172.16.2.1, len 1476, forward
   TCP src=20, dst=1063, seq=1528444161, ack=601956937, win=14335 ACK PSH
IP: s=172.16.1.2 (Ethernet0), d=172.16.6.1 (Serial1), g=172.16.3.1, len 840, forward
   TCP src=20, dst=1063, seg=1528445597, ack=601956937, win=14335 ACK PSH
IP: s=172.16.1.2 (Ethernet0), d=172.16.6.1 (Serial1), g=172.16.3.1, len 40, forward
    TCP src=21, dst=1062, seq=1469372904, ack=601897901, win=14329 ACK
IP: s=172.16.1.2 (Ethernet0), d=172.16.6.1 (Serial1), g=172.16.3.1, len 54, forward
   TCP src=21, dst=1062, seq=1469372904, ack=601897901, win=14335 ACK PSH
IP: s=172.16.1.2 (Ethernet0), d=172.16.6.1 (Serial1), g=172.16.3.1, len 40, forward
   TCP src=21, dst=1062, seg=1469372918, ack=601897901, win=14335 ACK FIN
IP: s=172.16.1.2 (Ethernet0), d=172.16.6.1 (Serial1), g=172.16.3.1, len 44, forward
   TCP src=23, dst=1064, seq=1712116521, ack=602140570, win=14335 ACK SYN
IP: s=172.16.1.2 (Ethernet0), d=172.16.6.1 (Serial1), g=172.16.3.1, len 43, forward
   TCP src=23, dst=1064, seq=1712116522, ack=602140570, win=14335 ACK PSH
```

Example 14-17 Packets of 1000 octets or larger are routed to Lucy, whereas packets of 400 octets or less are routed to Pigpen. Any packets between 400 and 1000 octets are routed normally. (Continued)

```
IP: s=172.16.1.2 (Ethernet0), d=172.16.6.1 (Serial1), g=172.16.3.1, len 40, forward
TCP src=23, dst=1064, seq=1712116525, ack=602140573, win=14332 ACK
IP: s=172.16.1.2 (Ethernet0), d=172.16.6.1 (Serial1), g=172.16.3.1, len 52, forward
TCP src=23, dst=1064, seq=1712116525, ack=602140573, win=14335 ACK PSH
IP: s=172.16.1.2 (Ethernet0), d=172.16.6.1 (Serial1), g=172.16.3.1, len 60, forward
ICMP type=0, code=0
IP: s=172.16.1.2 (Ethernet0), d=172.16.6.1 (Serial1), g=172.16.3.1, len 60, forward
ICMP type=0, code=0
IP: s=172.16.1.2 (Ethernet0), d=172.16.6.1 (Serial1), g=172.16.3.1, len 60, forward
ICMP type=0, code=0
IP: s=172.16.1.2 (Ethernet0), d=172.16.6.1 (Serial1), g=172.16.3.1, len 60, forward
ICMP type=0, code=0
IP: s=172.16.1.2 (Ethernet0), d=172.16.6.1 (Serial1), g=172.16.3.1, len 60, forward
ICMP type=0, code=0
IP: s=172.16.1.2 (Ethernet0), d=172.16.6.1 (Serial1), g=172.16.3.1, len 60, forward
ICMP type=0, code=0
```

The policy routes demonstrated so far affect packets entering the router from a particular interface. But what about packets generated by the router itself? These can also be policy routed, with the command **ip local policy route-map**. Unlike the **ip policy route-map** command, which is configured on an interface, this command is configured globally on the router.

To apply the previously demonstrated policy to packets generated by Schroeder, the configuration is as displayed in Example 14-18.

Example 14-18 *Route policy configuration for packets generated by Schroeder.*

```
interface Ethernet0
 ip address 172.16.1.4 255.255.255.0
 ip policy route-map Woodstock
1
ip local policy route-map Woodstock
1
access-list 120 permit ip any 172.16.1.0 0.0.0.255
access-list 120 permit ospf any any
route-map Woodstock permit 10
match ip address 120
1
route-map Woodstock permit 20
match length 1000 1600
set ip next-hop 172.16.2.1
1
route-map Woodstock permit 30
match length 0 400
 set ip next-hop 172.16.3.1
```

Of particular interest is statement 10. This statement does not have a **set** statement, but merely permits packets that match access list 120. Access list 120, in turn, permits all packets destined for subnet 172.16.1.0/24 and all OSPF packets. Without the first line of the access list, some packets originated by Schroeder and destined for subnet 172.16.1.0/24 would be forwarded to the wrong interface by statement 20 or 30. Figure 14-4 shows why the second line of the access list is necessary. The length of Schroeder's OSPF Hellos is 44 octets. If statement 10 were not included, the OSPF Hellos would all match statement 30 and be

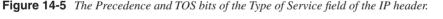
forwarded to Pigpen, breaking the adjacency between Lucy and Schroeder. By matching statement 10, the OSPF packets are permitted with no changes and are forwarded normally.

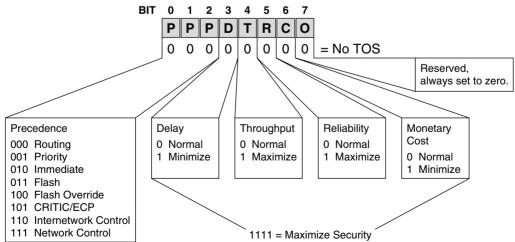
Figure 14-4 The length of the OSPF Hello packets is seen in this analyzer capture.

						<u></u>
Ruaber	DeltaT	ine				
22	10.0		Hello Le	n=44	Router_ID=172.16.3.2	
26 32	10.0	sec sec	Hello Le	n=44	Router_ID=172.16.3.2	
39	10.0	sec	Nello le	n-44	Router_ID=172.16.3.2 Router_ID=172.16.3.2	
44	10.0	sec	Hello Te		Router_ID=172.16.3.2	
65	10.0	sec	Hello Le	n = 4.4	Router_ID=172.16.3.2	
52	10.0	Sec	Hello Le	n=44	Router_ID=172.16.3.2	
52 57 61 67 74	10.0	sec	Hello Le	n=44	Router_ID=172.16.3.2	
67	10.0	sec	Hello Le	n=44	Router ID=172.16.3.2	
	10.0	sec	Hello Le	n=44	Router_ID=172.16.3.2	
79	10.0	sec	Hello Le	n=44	Router ID=172.16.3.2	
87	10.0	sec	Hello Le	n=44	Router_ID=172.16.3.2	
92	10.0	sec	Hello Le	n=44	Router_ID=172.16.3.2	
96	10.0	sec	Hello Le	n=44	Router_ID=172.16.3.2	
102	10.0	sec	Hello Le	n=44	Router_ID=172.16.3.2	
109	10.0	sec	Hello Le	n=44	Router_ID=172.16.3.2	
114 122	10.0	sec sec	Hello Le	n=44	Router_ID=172.16.3.2	
122	10.0	sec	Bello Le	n-44	Router_ID=172.16.3.2 Router_ID=172.16.3.2	
127 133	10.0	sec	Hello Le	n-33	Router_ID=172.16.3.2	
139	10.0	sec	Hello Ie	n=4.4	Router_ID=172.16.3.2	
146	10.0	sec	Hello Le	n=44	Router_ID=172.16.3.2	
			HOARD NO			
For Help, pre	cc F1	_		_	22	Sync Ascii Ext
		Lore				
					pture for The Examine - [Q € E) G 1:56 PM

Case Study: Policy Routing and Quality of Service Routing

Although quality of service (QoS) routing is outside the scope of this volume, it must be noted here that policy routing can be an integral part of QoS. Policy routing in conjunction with QoS is done by setting the Precedence or the Type of Service (TOS) bits of the TOS field in the IP headers of packets as they enter a router's interface. Figure 14-5 shows the bits of the TOS field. Although the TOS bits are seldom used in modern networks, the Precedence bits have found new life in QoS applications. The TOS bits are used to influence the path a router selects for a packet, whereas the Precedence bits are used to prioritize packets within a router.





The Precedence bits are set by using the **set ip Precedence** statement within a route map. The Precedence might be set by specifying the decimal equivalent of the three Precedence bits or by using keywords. Table 14-5 shows the decimal numbers and the keywords that can be used.

Bits	Number	Keyword
000	0	routine
001	1	priority
010	2	immediate
011	3	flash
100	4	flash-override
101	5	critical
110	6	internet
111	7	network

 Table 14-5
 Precedence values and keywords used with the set ip precedence command.

The TOS bits are set by using the **set ip tos** statement. Like the Precedence statement, the argument of the statement might be a number or a keyword, as shown in Table 14-6. Unlike Precedence, you might use a combination of TOS values. For example, specifying a TOS value of 12 (1100b) means *minimum delay* and *maximum throughput*. Only a single keyword can be used, so to set a combination of TOS values, a number must be specified.

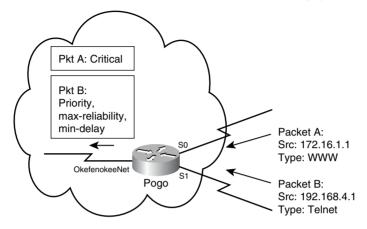
Table 14-6*TOS values and keywords used with the* set ip tos command.

Bits	Number (0–15)	Keyword
0000	0	normal
0001	1	min-monetary-cost
0010	2	max-reliability
0100	4	max-throughput
1000	8	min-delay

Figure 14-6 shows an example of how policy routes can be used for QoS routing.

Here, router Pogo is at the "edge" of the Internet OkefenokeeNet. By configuring policy routes on Pogo's serial links, the Precedence or TOS bits of incoming packets can be changed so that IP traffic is divided into several traffic classes. See Example 14-19 for instance.

Figure 14-6 Policy routes can be used to set the Precedence or TOS bits of packets entering a network. The routers within the network can then make QoS decisions based on the setting of these bits.



Example 14-19 Pogo's configuration sets Precedence and TOS bits.

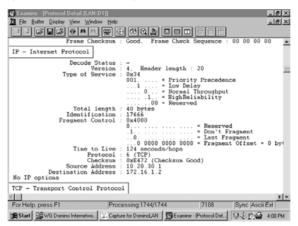
```
interface Serial0
ip address 10.1.18.67 255.255.255.252
ip policy route-map Albert
interface Serial1
ip address 10.34.16.83 255.255.255.252
ip policy route-map Albert
1
access-list 1 permit 172.16.0.0 0.0.255.255
access-list 110 permit tcp any eq www any
1
route-map Albert permit 10
match ip address 1 110
set ip precedence critical
1
route-map Albert permit 20
set ip tos 10
set ip precedence priority
```

Statement 10 says that if packets match both access lists 1 and 110, the Precedence will be set to *critical*. Notice that statement 20 has no **match** statement. This statement will match any packets that haven't been matched by statement 10. There are also two **set** statements under statement 20. These statements will set the TOS bits to *minimum delay* and *maximum reliability* and will set the Precedence bits to *priority*. Figure 14-7 shows a capture of a packet from somewhere inside OkefenokeeNet, which has been modified by the route map at Pogo.

After the Precedence or TOS bits have been set in packets entering the network, the routers within the Internet can make QoS decisions based in part or wholly on the class of service these bits define. For example, priority, custom, or weighted fair queuing might be configured

to prioritize traffic according to the Precedence or TOS bits. In some implementations, Precedence can be used with congestion avoidance mechanisms such as Weighted Random Early Detection (WRED). Or a crude Class-of-Service routing can be implemented by configuring access lists that permit or deny packets across certain links based on the setting of their Precedence or TOS bits.

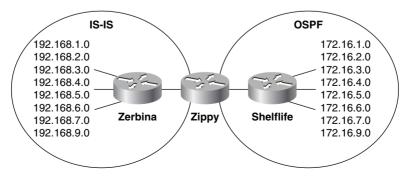
Figure 14-7 Pogo's policy route has set the Precedence bits of this packet to priority (001b) and the TOS bits to minimum delay and maximum reliability (1010b).



Case Study: Route Maps and Redistribution

A route map can be used with redistribution for both IPv4 and IPv6 by adding a call to the route map in the **redistribute** command. Figure 14-8 shows a network in which IPv4 IS-IS and OSPF routes are being mutually redistributed at router Zippy. Of the network and subnet addresses listed in the illustration, only the ones whose third octet is odd-numbered are to be redistributed.

Figure 14-8 *The OSPF and IS-IS routes are being mutually redistributed. Route maps can be used with the* **redistribute** *command as simple route filters, or they can be used to modify characteristics of the redistributed routes.*



Zippy's configuration is displayed in Example 14-20.

Example 14-20 Zippy is configured to redistribute only addresses with an odd numbered third octet.

```
router ospf 1
 redistribute isis level-1 metric 20 subnets route-map Griffy
 network 172.16.10.2 0.0.0.0 area 5
1
router isis
redistribute ospf 1 metric 25 route-map Toad metric-type internal level-2
net 47.0001.1234.5678.9056.00
1
access-list 1 permit 192.168.2.0
access-list 1 permit 192.168.4.0
access-list 1 permit 192.168.6.0
access-list 2 permit 172.16.1.0
access-list 2 permit 172.16.3.0
access-list 2 permit 172.16.5.0
access-list 2 permit 172.16.7.0
access-list 2 permit 172.16.9.0
I
route-map Griffy deny 10
match ip address 1
1
route-map Griffy permit 20
1
route-map Toad permit 10
 match ip address 2
```

Route maps Griffy and Toad perform the same functions, but with different logic. Griffy uses negative logic, identifying the routes that should not be redistributed, and Toad uses positive logic, identifying the routes that should be redistributed.

Statement 10 of Griffy denies any routes that are permitted by access list 1 (the addresses with an even third octet). Because the addresses with odd-numbered third octets do not find a match at statement 10, they are passed to statement 20. Statement 20 has no **match** statement, so the default is to match everything. Statement 20 has a permit action, so the odd routes are permitted. The result is shown in Example 14-21.

Example 14-21 The only destinations within the IS-IS domain that are contained in Shelflife's route table are those with an odd-numbered third octet.

```
Shelflife#show ip route
Codes: C - connected, S - static, I - IGRP, R - RIP, M - mobile, B - BGP
D - EIGRP, EX - EIGRP external, O - OSPF, IA - OSPF inter area
E1 - OSPF external type 1, E2 - OSPF external type 2, E - EGP
i - IS-IS, L1 - IS-IS level-1, L2 - IS-IS level-2, * - candidate default
Gateway of last resort is not set
0 E2 192.168.9.0 [110/20] via 172.16.10.2, 00:24:46, Ethernet0
0 E2 192.168.1.0 [110/20] via 172.16.10.2, 00:24:46, Ethernet0
0 E2 192.168.3.0 [110/20] via 172.16.10.2, 00:24:46, Ethernet0
```

Example 14-21 The only destinations within the IS-IS domain that are contained in Shelflife's route table are those with an odd-numbered third octet. (Continued)

0 E	2 1	92.168.5.0 [110/20] via 172.16.10.2, 00:24:47, Ethernet0
0 E	2 1	92.168.7.0 [110/20] via 172.16.10.2, 00:24:47, Ethernet0
	1	72.16.0.0 255.255.255.0 is subnetted, 9 subnets
С		172.16.9.0 is directly connected, Serial0
С		172.16.10.0 is directly connected, Ethernet0
0		172.16.4.0 [110/159] via 172.16.9.2, 14:05:33, Serial0
0		172.16.5.0 [110/159] via 172.16.9.2, 14:05:33, Serial0
0		172.16.6.0 [110/159] via 172.16.9.2, 14:05:33, Serial0
0		172.16.7.0 [110/159] via 172.16.9.2, 14:05:33, Serial0
0		172.16.1.0 [110/159] via 172.16.9.2, 14:05:33, Serial0
0		172.16.2.0 [110/159] via 172.16.9.2, 14:05:33, Serial0
0		172.16.3.0 [110/159] via 172.16.9.2, 14:05:33, Serial0
Shel	lflif	e#

Route map Toad has a single statement that permits routes that have been permitted by access list 2 (addresses with an odd third octet). The addresses with an even third octet do not find a match at access list 2. The default route map statement when redistributing is to deny all routes, so the addresses that are not matched by access list 2 are not redistributed. Example 14-22 shows the results of route map Toad.

Example 14-22 The only destinations within the OSPF domain that are contained in Zerbina's route table are those with an odd-numbered third octet.

Zerbina# show ip route	
Codes: C - connected, S - static, I - IGRP, R - RIP, M - mobile, B - BGP	
D - EIGRP, EX - EIGRP external, O - OSPF, IA - OSPF inter area	
N1 - OSPF NSSA external type 1, N2 - OSPF NSSA external type 2	
E1 - OSPF external type 1, E2 - OSPF external type 2, E - EGP	
i - IS-IS, L1 - IS-IS level-1, L2 - IS-IS level-2, * - candidate default	
U - per-user static route, o - ODR	
Gateway of last resort is not set	
C 192.168.9.0/24 is directly connected, Serial0	
C 192.168.10.0/24 is directly connected, Ethernet0	
i L1 192.168.1.0/24 [115/15] via 192.168.9.2, Serial0	
i L1 192.168.2.0/24 [115/15] via 192.168.9.2, Serial0	
i L1 192.168.3.0/24 [115/15] via 192.168.9.2, Serial0	
i L1 192.168.4.0/24 [115/15] via 192.168.9.2, Serial0	
i L1 192.168.5.0/24 [115/15] via 192.168.9.2, Serial0	
i L1 192.168.6.0/24 [115/15] via 192.168.9.2, Serial0	
i L1 192.168.7.0/24 [115/15] via 192.168.9.2, Serial0	
172.16.0.0/24 is subnetted, 5 subnets	
i L2 172.16.9.0 [115/35] via 192.168.10.2, Ethernet0	
i L2 172.16.5.0 [115/35] via 192.168.10.2, Ethernet0	
i L2 172.16.7.0 [115/35] via 192.168.10.2, Ethernet0	
i L2 172.16.1.0 [115/35] via 192.168.10.2, Ethernet0	
i L2 172.16.3.0 [115/35] via 192.168.10.2, Ethernet0	
Zerbina#	

Other configurations will achieve the same ends. For instance, route map Toad will have the same effect with the access list in Example 14-23.

Example 14-23 An alternate configuration for route-map Toad on Zippy.

access-list 2 deny 172.16.2.0 access-list 2 deny 172.16.4.0 access-list 2 deny 172.16.6.0 access-list 2 permit any

Although route maps work fine as simple route filters, their strength lies in their ability to change the routes in various ways. Consider the configuration in Example 14-24 of Zippy in Figure 14-8.

Example 14-24 Zippy's route-map configuration sets the metric type, metric and level of certain redistributed routes.

```
router ospf 1
redistribute isis level-1 metric 20 subnets route-map Griffy
network 172.16.10.2 0.0.0.0 area 5
I
router isis
redistribute ospf 1 metric 25 route-map Toad metric-type internal level-2
net 47.0001.1234.5678.9056.00
1
ip classless
access-list 1 permit 192.168.2.0
access-list 1 permit 192.168.4.0
access-list 1 permit 192.168.6.0
access-list 2 permit 172.16.9.0
access-list 2 permit 172.16.5.0
access-list 2 permit 172.16.7.0
access-list 2 permit 172.16.1.0
access-list 2 permit 172.16.3.0
.
route-map Griffy permit 10
match ip address 1
set metric-type type-1
1
route-map Griffy permit 20
1
route-map Toad permit 10
match ip address 2
 set metric 15
 set level level-1
1
route-map Toad permit 20
```

Statement 10 of route map Griffy permits routes to the addresses in access list 1 and redistributes them into OSPF as type 1 external routes. Statement 20 permits all other routes, which will be redistributed with the default external type 2. Example 14-25 shows the results.

Example 14-25 The routes to destinations in the IS-IS domain are E1 if the third octet of the address is even and E2 if the third octet is odd.

_	
	Shelflife# show ip route
	Codes:C -connected,S -static,I -IGRP,R -RIP,M -mobile,B -BGP
	D -EIGRP,EX -EIGRP external,O -OSPF,IA -OSPF inter area
	E1 -OSPF external type 1,E2 -OSPF external type 2,E -EGP
	i -IS-IS,L1 -IS-IS level-1,L2 -IS-IS level-2,*-candidate default
	Gateway of last resort is not set
	O E2 192.168.9.0 [110/20] via 172.16.10.2,,00:13:43,Ethernet0
	O E2 192.168.1.0 [110/20] via 172.16.10.2,,00:13:43,Ethernet0
	O E1 192.168.2.0 [110/30] via 172.16.10.2,,00:13:43,Ethernet0
	O E2 192.168.3.0 [110/20] via 172.16.10.2,,00:13:44,Ethernet0
	O E1 192.168.4.0 [110/30] via 172.16.10.2,,00:13:44,Ethernet0
	O E2 192.168.5.0 [110/20] via 172.16.10.2,,00:13:44,Ethernet0
	0 E1 192.168.6.0 [110/30] via 172.16.10.2,,00:13:44,Ethernet0
	0 E2 192.168.7.0 [110/20] via 172.16.10.2,,00:13:44,Ethernet0
	172.16.0.0 255.255.255.0 is subnetted,9 subnets
	C 172.16.9.0 is directly connected, Serial0
	C 172.16.10.0 is directly connected,Ethernet0
	0 172.16.4.0 [110/159] via 172.16.9.2,,15:49:29,Serial0
	0 172.16.5.0 [110/159] via 172.16.9.2,,15:49:30,Serial0
	0 172.16.6.0 [110/159] via 172.16.9.2,,15:49:30,Serial0
	0 172.16.7.0 [110/159] via 172.16.9.2,,15:49:30,Serial0
	0 172.16.1.0 [110/159] via 172.16.9.2,,15:49:30,Serial0
	0 172.16.2.0 [110/159] via 172.16.9.2,,15:49:30,Serial0
	0 172.16.3.0 [110/159] via 172.16.9.2,,15:49:30,Serial0
	Shelflife#

Statement 10 of route map Toad permits routes to addresses in access list 2 and redistributes them into IS-IS as level 1 routes. Their metric is set to 15. Statement 20 permits all other routes, which will be redistributed as level 2 and with a metric of 25, as specified by the **redistribute** command under the IS-IS configuration (see Example 14-26).

Example 14-26 The routes to destinations in the OSPF domain are L2 if the third octet of the address is even and L1 if the third octet is odd. The "odds" are redistributed with a metric of 15, and the "evens" are redistributed with a metric of 25 (10 is added for the hop from Zippy to Zerbina).

Zerbina# show ip route	
Codes:C -connected,S -static,I -IGRP,R -RIP,M -mobile,B -BGP	
D -EIGRP,EX -EIGRP external,O -OSPF,IA -OSPF inter area	
N1 -OSPF NSSA external type 1,N2 -OSPF NSSA external type 2	
E1 -OSPF external type 1,E2 -OSPF external type 2,E -EGP	
i -IS-IS,L1 -IS-IS level-1,L2 -IS-IS level-2,*-candidate default	
U -per-user static route,o -ODR	
Gateway of last resort is not set	
C 192.168.9.0/24 is directly connected,Serial0	
C 192.168.10.0/24 is directly connected,Ethernet0	
i L1 192.168.1.0/24 [115/15] via 192.168.9.2,,Serial0	
i L1 192.168.2.0/24 [115/15] via 192.168.9.2,,Serial0	
i L1 192.168.3.0/24 [115/15] via 192.168.9.2,,Serial0	
	ntinno

continues

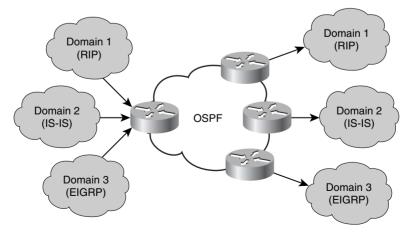
Example 14-26 The routes to destinations in the OSPF domain are L2 if the third octet of the address is even and L1 if the third octet is odd. The "odds" are redistributed with a metric of 15, and the "evens" are redistributed with a metric of 25 (10 is added for the hop from Zippy to Zerbina). (Continued)

```
i L1 192.168.4.0/24 [115/15 ] via 192.168.9.2, Serial0
i L1 192.168.5.0/24 [115/15 ] via 192.168.9.2,,Serial0
i L1 192.168.6.0/24 [115/15 ] via 192.168.9.2, Serial0
i L1 192.168.7.0/24 [115/15 ] via 192.168.9.2, Serial0
     172.16.0.0/24 is subnetted,8 subnets
i L1
        172.16.9.0 [115/25 ] via 192.168.10.2,,Ethernet0
        172.16.4.0 [115/35 ] via 192.168.10.2, Ethernet0
i L2
i L1
       172.16.5.0 [115/25 ] via 192.168.10.2,,Ethernet0
i L2
       172.16.6.0 [115/35 ] via 192.168.10.2,,Ethernet0
i L1
       172.16.7.0 [115/25 ] via 192.168.10.2, Ethernet0
       172.16.1.0 [115/25 ] via 192.168.10.2,,Ethernet0
i L1
i L2
        172.16.2.0 [115/35 ] via 192.168.10.2, Ethernet0
        172.16.3.0 [115/25 ] via 192.168.10.2, Ethernet0
i 11
Zerbina#
```

Case Study: Route Tagging

Figure 14-9 shows a situation in which routes from several routing domains, each running a separate routing protocol, are being redistributed into a single transit domain running OSPF. On the other side of the OSPF cloud, the routes must be redistributed back into their respective domains. Route filters can be used at the egress points from the OSPF cloud into each domain to permit only the routes that belong to that domain. However, if each domain has many routes or if the routes within the domain change frequently, the route filters can become difficult to manage.

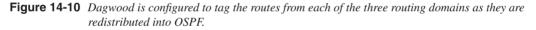
Figure 14-9 *Routes from each of the three domains on the left are redistributed into a transit network running OSPF. On the right, the routes for each domain must be redistributed back into their original domains.*

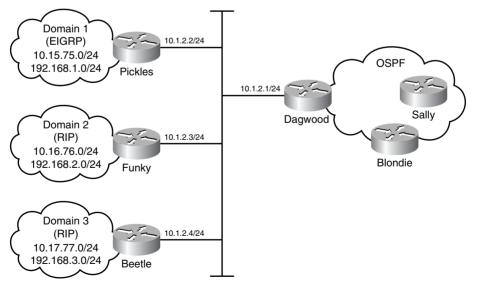


Another way of handling this problem is to tag the routes at their ingress points to the OSPF transit domain with a tag that is unique to each domain. At the egress points, the routes can be redistributed by their tags instead of by specific addresses. The routing protocol of the transit network does not necessarily use the tag, but merely conveys it to and from its external networks. RIPv2, EIGRP, Integrated IS-IS, and OSPF all support route tags. BGP also supports route tags. Tags are not supported by RIPv1. A case study in this section shows how a transit network running OSPF can use the route tags.

A re-examination of the packet formats in Chapter 6, "RIPv2, RIPng, and Classless Routing," Chapter 7, "Enhanced Interior Gateway Routing Protocol (EIGRP)," Chapter 8, "OSPFv2," and Chapter 10, "Integrated IS-IS" show that RIPv2 messages support 16-bit tags, IS-IS Inter-Domain Routing Protocol Information TLVs support 16-bit tags, and EIGRP external route TLVs and OSPF type 5 LSAs support 32-bit tags. These tags are expressed as decimal numbers, so tags carried by RIPv2 and IS-IS will be between 0 and 65,535, and tags carried by EIGRP and OSPF will be between 0 and 4,294,967,295.

In Figure 14-10, router Dagwood is accepting routes from three different routing domains and redistributing them into a domain running OSPF. The objective here is to tag the routes from each domain so that their source domain might be identified within the OSPF cloud. Routes from domain 1 will have a tag of 1, domain 2 will have a tag of 2, and so on.





Dagwood's configuration is displayed in Example 14-27.

Example 14-27 Dagwood is configured to tag routes as they are redistributed into OSPF from RIP and EIGRP.

```
router ospf 1
  redistribute eigrp 1 metric 10 subnets tag 1
  redistribute rip metric 10 subnets route-map Dithers
 network 10.100.200.1 0.0.0.0 area 0
1
router rip
  network 10.0.0.0
.
router eigrp 1
 network 10.0.0.0
1
access-list 1 permit 10.1.2.3
access-list 2 permit 10.1.2.4
1
route-map Dithers permit 10
 match ip route-source 1
 set tag 2
I
route-map Dithers permit 20
  match ip route-source 2
  set tag 3
```

First, notice the **redistribute eigrp** command under OSPF. Dagwood is accepting routes from only one EIGRP domain, so the tag can be set to 1 directly on the **redistribute** command. However, routes are being learned from two RIP domains. Here a route map is needed. Route map Dithers sets the tag of the RIP routes to either 2 or 3, depending on whether the route was learned from Funky (10.1.2.3) or Beetle (10.1.2.4). Figure 14-11 shows an LSA advertising one of the RIP-learned routes, with the route tag set to 2.

Figure 14-11 This type 5 LSA is advertising network 192.168.2.0, which is in domain 2, within the OSPF domain. The route tag is shown on the last line.

Time: 16:45:21.38650 (11.5) Length: 494 FCS: Good
Link State Advertisent #6 Link State Advertisent #6 Defines : 0x20 0 * Interface Connects to a Stub Ares 0 * Incopable of TOS-routing LS Type : 5 (AS External Link) Link State ID : 192.168.2.0 Advertising Router : 10.100.200.1 LS Sequence Number : 2147483649 LS Advertisement Length : 36 Network Hask : 0xFFFFF00
Type of Service(TOS): 0x00 0.000 0.000 9.000 0.000 Forward Address: 0.0.0 External Roste Teg: 0.0.0 For Help. press F1 91 98tate[12]TFP \$200 cm/d \$2

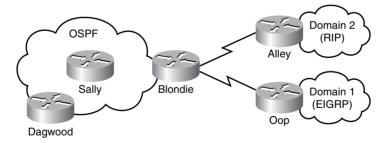
The route tags can also be observed in the OSPF link state database (see Example 14-28).

Example 14-28 The OSPF link state	database indicates the tags that were set for each of the external routes by
Dagwood's redistrib	pution processes.

OSPF Router with ID (10.100.200.2)(Process ID 1)	
OOLI MUULEI WITH ID (IN'IAN'EAN'E)(LIOCE22 ID I)	
Router Link States (Area 0)	
Link ID ADV Router Age Seq# Checksum Link count	
10.100.200.3 10.100.200.3 671 0x80000003 0x00A137 4	
10.100.200.2 10.100.200.2 39 0x80000002 0x6FF5 3	
10.100.200.1 10.100.200.1 40 0x80000033 0x33E1 3	
Net Link States (Area 0)	
Link ID ADV Router Age Seq# Checksum	
10.100.200.1 10.100.200.1 40 0x80000001 0xB0A7	
AS External Link States	
Link ID ADV Router Age Seq# Checksum Tag	
192.168.2.0 10.100.200.1 641 0x80000028 0x904D 2	
10.17.77.0 10.100.200.1 642 0x80000028 0xC817 3	
192.168.3.0 10.100.200.1 642 0x80000028 0x9744 3	
10.15.75.0 10.100.200.1 642 0x80000028 0xD213 1	
10.1.2.0 10.100.200.1 642 0x80000028 0xA19B 1	
10.16.76.0 10.100.200.1 642 0x80000028 0xCD15 2	
192.168.1.0 10.100.200.1 644 0x80000028 0x8956 1	
10.100.200.0 10.100.200.1 644 0x80000028 0x6EA4 1	
Blondie#	

In Figure 14-12, Blondie must redistribute only domain 2 routes to Alley and only domain 1 routes to Oop. Because the routes were tagged as they entered the OSPF transit domain, this is easily done. Blondie's configuration is shown in Example 14-29.

Figure 14-12 Blondie is using route maps to redistribute routes according to their route tag.



Example 14-29 Blondie is configured to use route maps to redistribute routes with tag 1 to EIGRP and tag 2 to RIP.

```
router ospf 1
network 10.100.200.2 0.0.0.0 area 0
!
router rip
redistribute ospf 1 match external 2 route-map Daisy
passive-interface Ethernet0
passive-interface Serial1
```

continues

Example 14-29 Blondie is configured to use route maps to redistribute routes with tag 1 to EIGRP and tag 2 to RIP. (Continued)

```
network 10.0.0.0
default-metric 5
!
router eigrp 1
redistribute ospf 1 match external 2 route-map Herb
passive-interface Ethernet0
passive-interface Serial0
network 10.0.0.0
default-metric 10000 1000 255 1 1500
!
route-map Daisy permit 10
match tag 2
!
route-map Herb permit 10
match tag 1
```

Example 14-30 shows the resulting routes at Alley and Oop. One drawback to the use of route tags to filter routes is that there is no way to filter routes by interface. For example, if Blondie had to send routes to both domain 2 and domain 3, which both run RIP, route maps could not be configured to send some routes to one RIP process and other routes to another RIP process. The routes would have to be filtered by address with **distribute-list** commands.

Example 14-30 The route tables of Alley and Oop in Figure 14-12 show the results of the redistribution configuration at Blondie.

```
Alley#show ip route
Codes: C - connected, S - static, I - IGRP, R - RIP, M - mobile, B - BGP
       D - EIGRP, EX - EIGRP external, O - OSPF, IA - OSPF inter area
       N1 - OSPF NSSA external type 1, N2 - OSPF NSSA external type 2
       E1 - OSPF external type 1, E2 - OSPF external type 2, E - EGP
       i - IS-IS, L1 - IS-IS level-1, L2 - IS-IS level-2, ia - IS-IS inter area
       * - candidate default, U - per-user static route, o - ODR
       P - periodic downloaded static route
Gateway of last resort is not set
     10.0.0.0/8 is variably subnetted, 5 subnets, 3 masks
С
        10.1.3.0/24 is directly connected, Serial0
R
        10.1.5.4/30 [120/1] via 10.1.3.1, 00:00:25, Serial0
R
        10.1.4.0/24 [120/1] via 10.1.3.1, 00:00:25, Serial0
R
        10.16.76.0/24 [120/5] via 10.1.3.1, 00:00:25, Serial0
        10.100.200.2/32 [120/1] via 10.1.3.1, 00:00:25, Serial0
R
R
     192.168.2.0/24 [120/5] via 10.1.3.1, 00:00:25, Serial0
Allev#
Oop#show ip route
Codes: C - connected, S - static, I - IGRP, R - RIP, M - mobile, B - BGP
       D - EIGRP, EX - EIGRP external, O - OSPF, IA - OSPF inter area
       N1 - OSPF NSSA external type 1, N2 - OSPF NSSA external type 2
```

Example 14-30 The route tables of Alley and Oop in Figure 14-12 show the results of the redistribution configuration at Blondie. (Continued)

```
E1 - OSPF external type 1, E2 - OSPF external type 2, E - EGP
       i - IS-IS, L1 - IS-IS level-1, L2 - IS-IS level-2, ia - IS-IS inter area
       * - candidate default, U - per-user static route, o - ODR
       P - periodic downloaded static route
Gateway of last resort is not set
     10.0.0.0/8 is variably subnetted, 6 subnets, 3 masks
D
        10.1.3.0/24 [90/2681856] via 10.1.4.1, 00:21:36, Serial0
D EX
        10.1.2.0/24 [170/2425856] via 10.1.4.1, 00:08:22, Serial0
D
        10.1.5.4/30 [90/2681856] via 10.1.4.1, 00:22:40, Serial0
С
        10.1.4.0/24 is directly connected. Serial0
        10.15.75.0/24 [170/2425856] via 10.1.4.1, 00:04:56, Serial0
D EX
D
        10.100.200.2/32 [90/2297856] via 10.1.4.1, 00:22:40, Serial0
D EX 192.168.1.0/24 [170/2425856] via 10.1.4.1, 00:04:56, Serial0
0op#
```

Case Study: Filtering Tagged Routes Out of OSPF Route Table

The network running OSPF in Figure 14-10 and Figure 14-12 is a transit network. If devices within that transit area do not need to send packets to any of the other domains, there is no need to maintain the addresses of those domains in the OSPF route tables. The tags that were added to the routes, along with distribute lists and route maps, can be applied to the OSPF routers to prevent the addresses from being added to the route tables, while not affecting the entries in the link-state database.

Sally, a router wholly within the OSPF domain, has been modified with the configuration in Example 14-31.

Example 14-31 Sally's configuration uses tags to filter routes from the OSPF route table.

```
router ospf 1
network 10.100.200.1 0.0.0.0 area 0
network 10.1.5.0 0.0.0.255 area 0
distribute-list route-map Charlie in
!
route-map Charlie deny 10
match tag 1 2 3
!
route-map Charlie permit 20
```

The route map Charlie denies addresses that are marked with tags 1, 2 or 3. These addresses are omitted from the IP route table by the **distribute-list in** command. Any other address is added to the route table, permitted by the route map sequence 20. The distribute list is

not applied to Blondie and Dagwood, the edge routers that are performing redistribution. If an address is not in the route table, even if it is in the OSPF LSA database, it will not be redistributed into another routing protocol. Example 14-32 shows Sally's IP route table and OSPF LSA database.

Example 14-32 The OSPF addresses marked with tags are filtered out of the IP route table. The addresses still exist in the OSPF LSA database.

```
Sally#show ip route
Codes: C - connected, S - static, R - RIP, M - mobile, B - BGP
      D - EIGRP, EX - EIGRP external, O - OSPF, IA - OSPF inter area
      N1 - OSPF NSSA external type 1, N2 - OSPF NSSA external type 2
      E1 - OSPF external type 1, E2 - OSPF external type 2
       i - IS-IS, su - IS-IS summary, L1 - IS-IS level-1, L2 - IS-IS level-2
       ia - IS-IS inter area, * - candidate default, U - per-user static route
       o - ODR, P - periodic downloaded static route
Gateway of last resort is not set
     10.0.0.0/8 is variably subnetted, 5 subnets, 2 masks
С
       10.1.5.4/30 is directly connected, Serial0/0.2
С
        10.1.5.0/30 is directly connected, Serial0/0.1
0
       10.100.200.2/32 [110/65] via 10.1.5.6, 00:17:24, Serial0/0.2
С
       10.100.200.3/32 is directly connected, Loopback0
0
        10.100.200.1/32 [110/65] via 10.1.5.1, 00:17:24, Serial0/0.1
Sally#show ip ospf database
            OSPF Router with ID (10.100.200.3) (Process ID 1)
                Router Link States (Area 0)
Link ID
               ADV Router
                               Age
                                           Seg#
                                                    Checksum Link count
10.100.200.1
               10.100.200.1
                               1183
                                           0x80000004 0x003756 3
10.100.200.2
               10.100.200.2
                               1181
                                           0x80000004 0x00E1A1 3
10.100.200.3
               10.100.200.3
                                           0x8000000A 0x00933E 4
                               1177
               Type-5 AS External Link States
Link ID
               ADV Router
                               Age
                                           Seg#
                                                      Checksum Tag
10.1.2.0
               10.100.200.1
                               94
                                           0x80000003 0x00EB76 1
                               603
10.15.75.0
               10.100.200.1
                                           0x80000002 0x001FEC 1
10.16.76.0
               10.100.200.1
                               346
                                           0x80000002 0x001AEE 2
                                           0x80000002 0x001FEE 2
10.16.77.0
                               353
               10.100.200.1
192.168.1.0
               10.100.200.1
                               603
                                           0x80000002 0x00D530 1
192.168.2.0
               10.100.200.1
                               346
                                           0x80000002 0x00DC27 2
192.168.3.0
               10.100.200.1
                               353
                                           0x80000002 0x00E427 2
Sally#
```

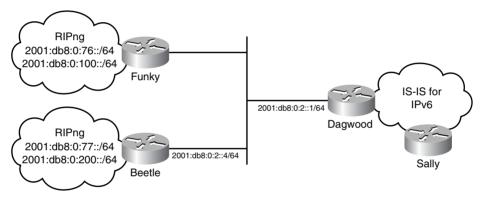
None of the tagged routes, tag 1, 2, or 3, exist in Sally's IP route table.

Case Study: IPv6 Redistribution with Route Maps

IPv6 routing protocols also support redistribution of routes using route maps. The configuration is almost identical to IPv4.

Figure 14-13 shows the addition of IPv6 addresses and routing protocols to the network shown in Figure 14-10. Funky and Beetle are each running RIPng. Dagwood is redistributing IPv6 prefixes between RIPng and IS-IS. Only IPv6 prefixes from Beetle are redistributed into IS-IS, and prefix 2001:db8:0:77::/64 is set with a metric of 10 while prefix 2001:db8:0:200::/64 has a metric of 100.

Figure 14-13 *IPv6 has been added to the network in Figure 14-10. IPv6 prefixes are redistributed between RIPng and IS-IS.*



Dagwood's configuration is displayed in Example 14-33.

Example 14-33 Dagwood's IPv6 configuration.

```
Interface ethernet 0/0
 ipv6 address 2001:db8:0:2::1/64
 ipv6 rip domain3 enable
1
interface serial 0/0.1 point-to-point
 ipv6 address 2001:db8:0:5::1/64
ipv6 router isis
1
ipv6 router rip domain3
router isis
net 00.0001.0000.5678.ef01.00
Address-family ipv6
 Redistribute rip domain3 route-map Beetlefilter
1
route-map Beetlefilter permit 10
match ipv6 route-source prefix-list 1
```

continues

```
Example 14-33 Dagwood's IPv6 configuration. (Continued)
```

```
match ipv6 address prefix-list 3
set metric 10
!
route-map Beetlefilter permit 20
match ipv6 route-source prefix-list 1
match ipv6 address prefix-list 2
set metric 100
!
ipv6 prefix-list 1 permit 2001:db8:0:22::4/128
ipv6 prefix-list 2 permit 2001:db8:0:200::/64
ipv6 prefix-list 3 permit 2001:db8:0:77::/64
```

IPv6 prefix-lists are used to match the source of route information or to match specific addresses for redistribution. Statement 10 of Beetlefilter specifies that the route source must equal Beetle's IPv6 address and the prefix must equal 2001:db8:0:77::/64 for the metric to be set to 10. If the route source or the prefix does not match, statement 20 is executed. If the source is Beetle and the prefix is 2001:db8:0:200::/64, the metric is set to 100. If the source is not Beetle, or the prefix is not one of the ones specified, the route is not redistributed.

Sally's IS-IS database (Example 14-34) shows the redistributed prefixes.

Example 14-34 The redistributed routes are seen in Sally's IS-IS database.

```
Sally#show isis database detail Dagwood-00.00
IS-IS Level-1 LSP Dagwood.00-00
                  LSP Seg Num LSP Checksum LSP Holdtime
LSPID
                                                            ATT/P/OL
Dagwood.00-00
                  0x00000004 0xCA8B 938
                                                             0/0/0
 Area Address: 00.0001
 NLPID: 0x8E
 Hostname: Dagwood
 IPv6 Address: 2001:DB8:0:5::1
 Metric: 10
                IPv6 2001:DB8:0:5::/64
 Metric: 10
                 IS Sally.00
IS-IS Level-2 LSP Dagwood.00-00
LSPID
                   LSP Seq Num LSP Checksum LSP Holdtime
                                                            ATT/P/OL
Dagwood.00-00
                   0x0000008 0x28D7 1089
                                                             0/0/0
 Area Address: 00.0001
 NLPID:
              0x8E
 Hostname: Dagwood
 IPv6 Address: 2001:DB8:0:5::1
 Metric: 10
             IS Sally.00
                 IPv6 2001:DB8:0:5::/64
 Metric: 10
 Metric: 10 IPv6 2001:DB8:0:77::/64
 Metric: 100 IPv6 2001:DB8:0:200::/64
Sally#
```

Looking Ahead

This chapter concludes this book's in-depth look at routing TCP/IP with respect to interior gateway protocols. If you are preparing to become a CCIE, you certainly will want to know this book's topics thoroughly before taking the exam. Use the end-of-chapter questions and exercises to test your level of understanding and preparedness. And if you haven't studied routing TCP/IP with respect to Exterior Gateway Protocols, doing so is a next logical step in your preparation.

Summary Table: Chapter 14 Command Review

Command	Description
access-list access-list-number {deny permit} source [source-wildcard]	Defines a line of a standard IP access list
access-list access-list-number {deny permit} protocol source source-wildcard destination destination-wildcard [precedence precedence] [tos tos] [log]	Defines a line of an extended IP access list
ip local policy route-map map-tag	Defines a policy route for packets originated by the router itself
ip policy route-map map-tag	Defines a policy route for packets transiting the router
match interface type number [type number]	Matches routes that have their next hop out one of the interfaces specified
match ip address {access-list-number name} [access-list-number name]	Matches routes that have a destination address specified by one of the access lists
match ip next-hop { <i>access-list-number</i> <i>name</i> } [<i>access-list-number</i> <i>name</i>]	Matches routes that have a next-hop router address specified by one of the access lists
<pre>match ip route-source {access-list-number name} [access-list-number name]</pre>	Matches routes that have been advertised by routers at the addresses specified in the access lists
<pre>match ipv6 address prefix-list {name}</pre>	Matches routes that have a destination address specified by the prefix-list
<pre>match ipv6 next-hop prefix-list {name}</pre>	Matches routes that have a next-hop router address specified by the prefix-lists
match ipv6 route-source prefix-list {name}	Matches routes that have been advertised by routers at the addresses specified in the prefix-list
match length min max	Matches the level 3 length of a packet

continues

(Continued)

Command	Description
match metric metric-value	Matches routes with the specified metric
match route-type {internal external [type-1 type-2] level-1 level-2}	Matches OSPF, EIGRP, or IS-IS routes of the specified type
match tag tag-value [tag-value]	Matches routes with the specified tags
ipv6 prefix-list list-name [seq seq-number] {deny ipv6-prefix/prefix-length permit ipv6-prefix/prefix-length description text} [ge ge-value] [le le-value]	Defines an IPv6 prefix list
<pre>redistribute protocol [process-id] {level-1 level-1-2 level-2} [metric metric-value] [metric-type type-value] [match {internal external 1 external 2}] [tag tag-value] [route-map map-tag] [weight weight] [subnets]</pre>	Configures redistribution into a routing protocol and specifies the source of the redistributed routes
set level {level-1 level-2 level-1-2 stub-area backbone}	Sets the IS-IS level or the OSPF area into which a matched route is to be redistributed
set default interface <i>type number</i> [type number]	Sets the outgoing interface for matched packets when there is no explicit route to the destination
set interface <i>type number</i> [type number]	Sets the outgoing interface for matched packets when there is an explicit route to the destination
set ip default next-hop <i>ip-address</i> [<i>ip-address</i>]	Sets the next-hop router address for matched packets when there is no explicit route to the destination
set ip next-hop <i>ip-address</i> [<i>ip-address</i>]	Sets the next-hop router address for matched packets when there is an explicit route to the destination
set ip precedence precedence	Sets the precedence bits in the Type of Service field of matched IP packets
set ip tos type-of-service	Sets the TOS bits in the Type of Service field of matched packets
set metric { <i>metric-value</i> <i>bandwidth</i> <i>delay reliability loading mtu</i> }	Sets the metric value for a matched route
set metric-type {internal external type-1 type-2}	Sets the metric type for a matched route being redistributed into IS-IS or OSPF
set next-hop next-hop	Sets the next-hop router address for a matched route
set tag tag-value	Sets a tag value for a matched route

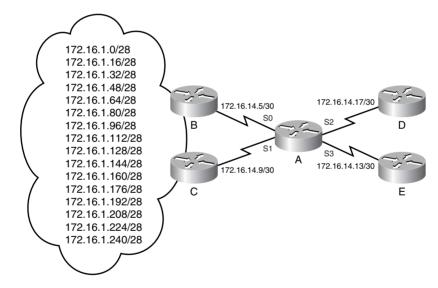
Review Questions

- 1 How are route maps similar to access lists? How are they different?
- 2 What are policy routes?
- **3** What are route tags?
- 4 In what way do route tags affect routing protocols?

Configuration Exercises

1 Configure policy routes for Router A in Figure 14-14 that forward packets from subnets 172.16.1.0/28 through 172.16.1.112/28 to Router D and forward packets from subnets 172.16.1.128/28 through 172.16.1.240/28 to Router E.

Figure 14-14 The network for Configuration Exercises 1 through 3.




- **2** Configure policy routes for Router A in Figure 14-14 so that packets from subnets 172.16.1.64/28 through 172.16.1.112/28 are forwarded to Router D if they are received from Router C. If packets from the same subnets are received from Router B, forward them to Router E. All other packets should be forwarded normally.
- **3** Configure policy routes for Router A in Figure 14-14 that will forward any packets destined for subnets 172.16.1.0/28 through 172.16.1.240/28, sourced from an SMTP port, to Router C. Route any other UDP packets destined for the same subnets to Router B. No other packets should be forwarded to Routers C or B by either the policy routes or the normal routing protocol.

4 The OSPF and EIGRP configuration for the router in Figure 14-15 is

```
router eigrp 1
network 192.168.100.0
!
router ospf 1
network 192.168.1.0 0.0.0.255 area 16
```





Configure the router to redistribute internal EIGRP routes into OSPF as E1 routes with a metric of 10 and to redistribute external EIGRP routes into OSPF as E2 routes with a metric of 50. Of the networks and subnets shown in the EIGRP domain, all should be redistributed except 10.201.100.0/24.

5 Configure the router in Figure 14-15 to redistribute internal OSPF routes into EIGRP with a lower delay than external OSPF routes. Allow only the three Class C networks shown in the OSPF domain to be redistributed.

Troubleshooting Exercise

1 Given the following configuration:

```
interface TokenRingl
ip address 192.168.15.254 255.255.255.0
ip policy route-map Ex1
!
access-list 1 permit 192.168.0.0 0.0.255.255
access-list 101 permit host 192.168.10.5 any eq telnet
!
route-map Ex1 permit 5
match ip address 1
set ip next-hop 192.168.16.254
```

```
!
route-map Ex1 permit 10
match ip address 101
set ip next-hop 192.168.17.254
```

The intention is to policy route all packets whose source address prefix is 192.168.0.0 to 192.168.255.255. The exception is that packets originating from the Telnet port of host 192.168.10.5 should be forwarded to 192.168.17.254. There are two errors in this configuration that are preventing the policy route from working correctly. What are they?





INDEX

Numerics

3-way handshaking, 555 90-second timer (IGRP), 254

A

A class IP addresses, 18-19 address masks, 20 subnetting, 24 ABRs (Area Border Routers), 369, 516 access-class command, 794 access-list compiled command, 789 Aceves, J.J. Garcia Luna, 137 Acknowledgment Number field (TCP), 43 acknowledgments, 364 delayed, 365 direct, 365 ACLs (access control lists) calling, 792-793 access-class command, 794 categories of, 775 comments, adding, 783-784 dynamic, 786 editing, 780 effect on switching, 800 effect on system performance, 799 extended IP, 785, 789 effect on system performance, 788 example of, 787-788 features, 786-787 sequence numbers, 786 filter layers, numbering, 778, 780 fragments, handling, 787 ICMP, 791-792 implicit deny any filter, 777 keywords, 796-797 named, 780, 797 placement of, 799 reflexive, 794 example, 795-796 parameters, 794

sequence number, 781 sequentiality, 778 standard IP, 782-784 Boolean AND/OR functions, 784 inverse masks, 785 TCP. 790 Turbo ACLs, 789 UDP. 791 acquiring hands-on experience, 805 active state, 273 SIA. 274 adding comments to ACLs, 783-784 address aggregation, 293-296 CIDR, 296-297 Address Family Identifier field (RIP), 173 Address Family Identifier field (RIPv2), 202 address masks, 20-21. See also subnet masks Address Resolution Protocol. See ARP address spaces, designing lollipop-shaped, 152 address summarization EIGRP, configuring, 315-316 OSPF configuring, 435-440 troubleshooting, 464-466 addresses, IP, 16 internetworks, 18 masks, 20-21 reverse ARP, 36 RIP, 173 subnet mask, 24 subnets, 24 secondary RIP, 187 adjacencies, 147, 267, 336-337 building process, 358-362 formation of, 351 IS-IS, 517, 522-523 troubleshooting, 607-610 troubleshooting, 456-458 adjusting RIPng metrics, 233-235 administrative distance, 98, 175 effect on redistribution, 633-639 setting route preferences, 722-723 advertising default networks, 690 aging process (LSAs), 153-154

alternative routes, creating for static routes, 96-97 always keyword (default-information originate command), 694 AND operator, 21 Boolean AND function, 784-785 anycast addresses, 55-56 application layer (TCP/IP), 6 Area ID, 368 areas, 160, 367 Area ID. 368 autonomous systems, 160-162 backbone, 369 IS-IS, 516-517 L1 routers, 517 maximum size of, 369 multiple L1 areas, IS-IS configuration, 604-606 NSSAs, 387-389 configuring, 428-434 partitioned areas, 371 path types, 391 stub areas, 386 configuring, 423-426 totally stubby areas, 387 configuring, 426-428 traffic types, 369 troubleshooting, 460-463 ARP (Address Resolution Protocol), 32-34, 40 gratuitous ARP, 36 packets Hardware Address Length field, 33 Hardware Type field, 33 Operation field, 33-34 Protocol Address Length field, 33 proxy ARP, 35-36 reverse ARP, 36 arp command, 45, 123 arp timeout command, 45 ASBR Summary LSAs, 382 ASBRs (Autonomous System Border Routers), 370 AS-External LSAs, 488-489 assigning metrics to redistributed routes, 644 asynchronous updates, 145-146 ATT (Attached bit), 518 Attempt state (OSPF neighbors), 354

```
authentication

OSPF, 393

configuring, 441–444

IS-IS, configuring, 587–591

RIPng, 213

RIPv2, 210–212

configuring, 222–224

Authentication Information TLV, 544

auto-cost reference-bandwidth command, 345

automatic summarization, disabling on

EIGRP, 307–309

Autonomous System External LSAs, 383,

408–409

autonomous systems, 160–162
```

Β

B class IP addresses, 18–19 address masks, 20 subnetting, 24 backbone. 369 virtual links, 373-374 backbone routers, 370 bandwidth, 134-135, 255-256 IGRP metric, modifying, 257 reference bandwidth, 345 **BDRs (Backup Designated Routers)**, election process, 342-344 best path determination, convergence, 135-137 binary numbering system, 769-770 converting to hex, 772-773 converting to decimal, 771 bitcount format, 24 bits, IP packet flags, 11 **Boolean operators** AND, 784-785 OR. 784 boundaries, 174 boundary routers, 177-178 bounded updates, 262 broadcast networks, 339 IPv6 static routes, configuring, 94 broadcast updates, 138 building process for OSPF adjacencies, 358-362 bytes, 770

С

C class IP addresses, 18-19 address masks, 20 octet boundaries, 26 subnetting, 24-25 calculating host addresses for subnets, 27-28 hosts per subnet requirements, 25 IGRP default metric, 260-261 place values, 769 calling ACLs, 792-793 access-class command, 794 case studies IPv6 redistribution with route maps, 759-760 policy routing, 737-740 and QoS, 744-747 and redistribution, 747-751 router configuration, 743 standard IP access lists, 740-742 protocol migration, 711, 714-716 routing loops, 712–714 RIP configuration, 178-180 route filtering, 708-709 filtering by routing process, 710 route tagging, 752-758 categories of ACLs, 775 CCIE exam, preparing for, 803–804 certification path, 805 exam day, 807 hands-on experience, 805 study materials, 805-807 training classes, 804 CDP (Cisco Discovery Protocol), 90, 680-681 enabling, 697 cdp enable command, 698 cdp run command, 698 **CEF** (Cisco Express Forwarding), 104 per destination load sharing, 103 Cerf, Vint, 5, 49 certification path for CCIE exam, 805 characteristics of distance vector protocols, 138 broadcast updates, 138 full routing table updates, 139 neighbors, 138

Checksum field LSAs. 366 TCP. 44 CIDR (Classless Interdomain Routing), 296-297 circular sequence number space, 150-151 **Cisco IOS Software, switching method** determination. 106 classes of IP addresses, 18 classful routing, 23 RIP, 169, 175-178 replies, 170 requests, 170 subnetting, 176 summarization, 177 classless route lookups, 205-206, 682 classless routing, 24, 206 redistribution into classful domains, 639-640 unmatching masks, 641-642 clear arp-cache command, 34, 45 clear ip accounting command, 801 **CLNP** (Connectionless Network Protocol), 513 columns in route tables, 82 command field (RIPv2), 202 commands, 46, 123 access class, 794 access-list compiled, 789 arp, 45, 123 arp timeout, 45 auto-cost reference-bandwidth, 345 cdp enable, 698 cdp run, 698 clear arp-cache, 34, 45 clear ip accounting, 801 config-router, 179 debug arp, 32 debug iegpr neighbors, 321 debug ip icmp, 45 debug ip packet, 123 debug ip policy, 739 debug ip rip, 180, 193 debug ipv6 packet, 123 default metric, 644 default-information originate, 691-693 always keyword, 694 for IPv6 addresses, 695-697 distance, 711-712, 715, 719-722 distribute-list, 703, 706, 717-718

eigrp stub, 310 ip access-group, 792-793 ip accounting access-violations, 801 ip address, 45, 193 ip cef. 123 ip classless, 682, 698 ip default network, 687-690 ip default-network, 698 ip load-sharing per packet, 104 ip netmask-format, 24, 46 ip ospf cost, 389 ip ospf dead-interval, 338 ip ospf priority, 346 ip ospf transmit-delay, 346 ip policy route-map, 743 ip policy-route map, 737 ip proxy-arp, 46, 123 ip rip triggered, 190 ip route, 123 ip route cache, 123 ip router isis, 574 ipv6 cef, 123 ipv6 nd prefix, 71 ipv6 route command, 123 ipv6 unicast-routing, 123 isis isp-interval, 572 lsp-gen-interval, 572 maximum-paths, 393 metric weights, 268 metric-style wide, 560 neighbor, 193 network, 178, 194 network area, 412-413 no ip proxy-arp, 36 no ip redirects, 40 offset-list, 187, 194 output-delay, 193-194 passive-interface, 182, 194 redistribute connected, 665 redistribute eigrp, 754 router. 179 router odr, 697-698 router rip, 178, 194 set ip next-hop verify-availability, 738 show arp, 34 show cdp, 90 show cdp neighbor detail, 123

show clns is-neighbors, 608 show clns is-neighbors detail, 597 show interface, 256 show ip access list, 800 show ip accounting access-violations, 801 show ip cef, 123 show ip eigrp topology, 268 show ip ospf database, 374 show ip ospf database nssa-external, 409 show ip ospf interface, 344 show ip ospf neighbor, 351-352 show ip route, 83, 123 show ipv6 cef, 123 show ipv6 detail, 123 show ipv6 interface, 123 show ipv6 rip, 228 show ipv6 route, 123 show isis database, 529 summary address, 652 timers active time, 275 timers basic, 194 trace, 12 variance, 300 which route, 534 comparing OSPFv2 and OSPFv3. 478-479 RIPng and RIPv2, 213 compatibility of RIPv2 and RIPv1, 205 compatibility switches, 205, 215-217 config-router command, 179 configuring, 187–190 ACLs, keywords, 796-797 default routes, 681-682 in IPv6, 695-697 ip default-network command, 687–690 dual-protocol routing, 711-716 EIGRP, 297-299 address summarization, 315-316 authentication, 316-317 maximum paths for load sharing, 302–304 multiple processes, 305-306 stub routing, 309-315 unequal-cost load balancing, 299-302 extended IP ACLs, 785-789 sequence number, 786 floating static routes, 97-100 ICMP ACLs, 791-792

IPv6 floating static routes, 100-101 IS-IS authentication, 587-591 IPv4. 574-579 IPv6. 591-595 multiple area addresses, 581–584 multiple L1 areas, 604-606 multiple topology mode, 596-598 route leaking, 598-603 route summarization, 585, 587 routers. 579-581 load sharing, 102 CEF. 103-104 named ACLs, 797 ODR, 697 OSPF, 411-413 address summarization, 435-440 authentication, 441-444 Domain Name Service lookups, 417-418 LSA filtering, 441 network area command, 412-413 NSSAs. 428-434 on NBMA networks, 446-454 over demand circuits, 454-455 Router IDs, 415-417 secondary addresses, 418-422 stub areas, 423-426 totally stubby areas, 426-428 virtual links, 444-445 OSPFv3, 494-497 multiple instances on a link, 499 on NBMA networks, 500-505 stub area, 497-498 policy routing, 737-740 and QoS, 744-747 and redistribution, 747-751 global router configuration, 743 standard IP access lists, 740-742 redistribution, 642 EIGRP into OSPF, 646-651 IGRP into RIP. 645-646 metrics, 643-644 reflexive ACLs, 794 example, 795-796 parameters, 794

RIP, 178-180 discontiguous subnets, 184-187 metrics, 187-190 passive interfaces, 181–182 unicast updates, 182-184 RIPng, 224-232 global parameters, 232–233 RIPv2.214 authentication, 222-224 route maps, 734-736 route tagging, 754-758 standard IP ACLs, 782-784 Boolean AND/OR functions, 784 inverse masks, 785 static routes, 84 IPv4. 85-89 IPv6, 90-94 TCP ACLs, 790 UDP ACLs, 791 virtual links, 374 connection-oriented services, TCP, 41-42 control protocols, ICMPv6 header format, 63-64 convergence, 135-137 after router reboot in redistributed protocol environment, 635-637 converting binary to hex, 772-773 decimal to binary, 771 routing protocols, 711-716 CoS (Class of Service), 9 cost metric, 135, 155, 345, 389 counting to infinity, 142-144 cryptographic checksum, MD5, 211 CSNPs (Complete SNPs), 527, 552

D

data links address masks, 21 IP addresses *masks*, 20–21 *subnets*, 24 TCP/IP, 6 data structure of OSPF neighbors, 351 components, 345–348, 352–353 Database Description packets (OSPF), 399-400 data-link identifiers, ARP, 30 **DC-bit**, 395 DD (Database Description) packets, 358 debug arp command, 32 debug eigrp neighbors command, 321 debug ip icmp command, 45 debug ip packet command, 123 debug ip policy command, 739 debug ip rip command, 180, 193 debug ipv6 packet command, 123 debugging route table entries, 96 decimal numbering system, 769 converting to binary, 771 converting to hexadecimal, 772-773 IP addresses, 17 decision points for OSPF adjacency formation, 357 decision process (IS-IS), 531-534 default metrics. IGRP calculating, 260-261 modifying, 257 default networks, 253 advertising, 690 default routes, 677-679, 683 classless route lookups, 682 configuring, 681-682 IPv4, 695-697 in IPv6, 695 ip default-network command, 687-690 filtering, 706 flapping, 694 gateway of last resort, 683 in hub-and-spoke topologies, 678 large-scale use of, 678 redistribution, 693 risk of suboptimal routing, 679 static, 682 "don't care" bits, 683 redistribution, 684-686 default IGRP timers, modifying, 255 default-information originate command, 691-693 always keyword, 694 for IPv6 addresses, 695-697 default-metric command, 644 delay metric, 135, 255-257 modifying, 257

delayed acknowledgments, 365 demand circuits, 393 OSPF, configuring, 454-455 presumption of reachability, 394 depletion of IPv4 addresses, 49 designated routers (IS-IS), 523-526 designing lollipop-shaped address spaces, 152 subnets, 24-25 Destination Address field (IPv6 packets), 60 destination ports, TCP, 43 devices, boundary routers, 177-178 **DF bit. 10 DiffServ** (Differentiated Services framework), 9 diffusing computations, 262 feasible successor selection process, 273-287 digits, 769 Dijkstra, E.W., 266 Dijkstra's algorithm, 156-159 direct acknowledgments, 366 directly connected subnets, 176 disabling automatic summarization on EIGRP, 307-309 split horizon, 722 summarization on RIPv2, 221 discontiguous subnets, 85, 178 configuring, 184-187 RI, 185 summarizing RIPv2 routes across, 220-222 displaying IGRP delay, 256 IPv6 addresses, 90 IS-IS link state database, 529-530 IS-IS neighbor table, 523 RIPng processes, 228 distance command, 711-712, 715, 719-722 distance vector routing protocols, 137, 261 asynchronous updates, 145-146 characteristics of, 138 broadcast updates, 138 full routing table updates, 139 neighbors, 138 periodic updates, 138

counting to infinity, 143-144 holddown timers, 144-145 RIP configuring, 178-180 metrics, configuring, 187–190 route filtering, 702 route invalidation timers, 140-141 routing by rumor, 139-140 split horizon, 141 triggered updates, 144 distributed database protocols. See link-state protocols distribute-list command, 703, 706, 717-718 domain authentication, IS-IS configuration, 590-591 **Domain Name Service lookups, OSPF** configuration, 417-418 domains OSPF, areas, 368 IS-IS, domain-wide prefix distribution extension, 556-557 Don't Fragment (DF) bit, 10 dotted-decimal format, 17, 24 Down state (OSPF neighbors), 353 **DRs** (Designated Routers), 341 DRothers, 344 election process, 342-344 **DSCP** (Differentiated Services Code Point), 9 DUAL (Diffusing Update Algorithm), 266–267 feasible successors, selection process, 270-287 input events, 273 dual-protocol routing, configuring, 711-716 **Duplicate Address Detection**, 73–74 dynamic ACLs, 786 **Dynamic Hostname Exchange**, 562 dynamic routing protocols, RIP. See RIP (Routing Information Protocol)

Ε

echo packets, tracing, 112 Echo Request/Reply messages (ICMP), 39–40 ECN (Explicit Congestion Notification), 10 editing ACLs, 780 route maps, 735 EGPs (Exterior Gateway Protocols), 162 **EIGRP** (Enhanced Interior Gateway Routing Protocol), 263 address aggregation, 293-296 CIDR, 296-297 address summarization, configuring, 315-316 adjacencies, 267 authentication, configuring, 316-317 automatic summarization, disabling, 307-309 configuring, 297-299 diffusing computations, 262 DUAL. 266-267 feasible successors, selection process, 270-284, 287 input events, 273 load sharing, configuring maximum paths, 302-304 metrics, 270 delav. 268 FC, 267 FD. 267 feasible successors, 267 variance, 300 missing neighbors, troubleshooting, 318-323 multiple processes, configuring, 305-306 neighbor discovery/recovery, 265-266 neighbor table, 266 packets, 264 header format, 288-289 Hello, 265 sequence numbers, 264 TLVs. 289-293 protocol-dependent modules, 264 Q Count, 266 redistribution into OSPF, 656 configuring, 646-651 RTO. 265-266 RTP. 264 SRTT, 265 stub routing, configuring, 309-315 stuck-in-active neighbors, troubleshooting, 323, 325-327 summarization, 654-655 timers, mulicast flow timer, 265 topological table, contents of, 268 troubleshooting, 317 unequal-cost load balancing, configuring, 299-302 updates, 262 eigrp stub command, 310

election process for DRs/BDRs, 342-344 electrical protocols, 6 embedded IPv4 addresses, 58 enabling CDP. 697 classless route lookups, 206 per packet load sharing, 104 process switching, 105 encapsulation (SNAP), ARP, 34 environments, 24 **EPHOS (European Procurement Handbook for Open Systems)**, 513 equal-cost load balancing, 102, 175 error correction in IP packets, 13 ES (End System), 515 establishing adjacencies decision points, 357 **OSPF**, 351 Ethernet, 184 examples of diffusing computations, 276-284, 287 of extended IP ACLs, 787-788 of reflexive ACLs, 795-796 exams, CCIE certification path, 805 preparing for, 803-807 training classes, 804 Exchange state (OSPF neighbors), 354 expiration timer, RIP, 171 explicit acknowledgments, 359, 364 ExStart state (OSPF neighbors), 354 extended IP ACLs, 785, 789 effect on system performance, 788 example of, 787-788 features. 786-787 placement of, 799 sequence numbers, 786 extended metrics, 596 **Extended Ping utility, 10** extension headers, 61-63 functions performed, 62 extensions to IS-IS 3-way handshaking, 555 domain-wide prefix distribution, 556-557 Dynamic Hostname Exchange, 562 IPv6 routing, 560 mesh groups, 566-571

Multi Topology routing, 562–564 wide metrics, 558 exterior routes, 253 External Attributes LSAs, 383–385 external routes, 532 summarization, 435 external traffic, 369

F

failed routes, tracing, 109-112 IPv6, 120-122 fast switching, per destination load sharing, 105 FC (feasible condition), 267 FD (feasible distance), 267, 270 feasible successors, 267 diffusing computations, 273-284, 287 selection process, 270-276 features of extended IP ACLs, 786-787 of OSPF, 335 of TCP ACLs, 790 fields of IS-IS Hello PDUs, 541 of IS-IS LSPs, 546-547 of RIPng messages, 214 of TCP header, 42-44 filter layers, numbering, 778, 780 filtering implicit deny any, 777 IPv6 routes, 704-705 prefix lists, 798 sequentiality, 778 first octet rule, 18-20 Flags field (TCP), 43 flapping routes, 694 flash updates. See triggered updates Fletcher algorithm, 366 floating static routes, 97–100 IPv6, 100-101 flooding, 147 LSAs, 363 acknowledgments, 364-366 checksum. 366

sequence numbers, 148-149, 366 circular sequence number space, 150-151 linear sequence number space, 149–150 lollipop-shaped sequence number space, 152-153 flooding delays (IS-IS), 571-573 Flow Label field (IPv6 packets), 59 Floyd, Sally, 145 flush timer (RIP), 171 format of IPv6 multicast addresses. 57 of OSPFv3 LSAs, 484 AS-External LSAs, 488-489 Inter-Area Prefix LSAs, 486-487 Inter-Area Router LSAs, 487 Intra-Area Prefix LSAs, 491-493 Link LSAs. 489-491 Network LSAs. 486 Router LSAs, 484-486 of RA messages, 66 of Redirect messages, 69 of RIPng messages, 213-214 of RIPv2 messages, 201-204 formation of OSPF adjacencies, 351 decision points, 357 Fragment Offset field (IP packets), 11 fragmenting IP packets, 10 fragments, processing through ACLs, 787 Frame-Relay mapping, OSPFv3, 506-509 full routing table updates, 139 Full state (OSPF neighbors), 354 functional protocols (TCP/IP), 6

G

garbage collection (RIP), 171 gateway of last resort, 683 general TLV fields, 289 global parameters for RIPng configuration, 232–233 global unicast addresses, 53 GOSIP (Government Open Systems Interconnection Profile), 513 gratuitous ARP, 36 Group Membership LSAs, 385 group pacing, 377

Η

Hardware Address Length field (ARP packets), 33 Hardware Type field (ARP packets), 33 Header Checksum field (IP packets), 13 Header Length field IP packets. 8 TCP packets, 43 headers EIGRP packet format, 288-289 IP packets, 7-8 flags, 10 Fragment Offset field, 11 Header Checksum field, 13 identifiers, 10 Options field, 14–16 options field, 14 size, 8 TOS. 8 total length, 10 TTL field, 12-13 IS-IS PDU fields, 535-536 TCP, 42-43 UDP, 44-45 Hedrick, Charles, 169 **Hello packets EIGRP. 264** hold time. 265 OSFP, 338-339, 398-399 Hello PDUs, 539 Area Addresses TLV, 542-543 Authentication Information TLV, 544 fields, 541 Intermediate System Neighbors TLV, 543 IP Interface Address TLV, 545 Padding TLV, 543 Protocols Supported TLV, 545 Hello protocol, 147, 338 HelloInterval, 338

hexadecimal numbering system, 769–772 converting to decimal, 772–773 IP address format, 24 hexadecimal IPv6 representation, 51 hippity bit, 528

holddown RIP, 172 **IGRP**, 255 holddown timers, 144-145 hop count metric, 134, 170-173 Hop Limit field (IPv6 packets), 60 host addresses, subnet mask octet boundaries, 26 hosts IP addresses, 16-17 quantity per subnet requirement, calculating, 25 host-to-host layer (TCP/IP) TCP, 41-44 UDP. 44-45 Host-to-Host Layer Protocol, 13 "hot potato" routing, 392 hub-and-spoke topologies ODR, 680 stub routers, 678 Huitema, Christian, 514

ICMP (Internet Control Message Protocol), 37-38 ACLs, 791-792 echo packets, tracing, 112 Echo Request/Reply messages, 39-40 redirect packets, 40 Router Advertisement packets, 40 Router Selection packets, 40 ICMPv6 header format, 63-64 identifying IPv6 address types, 54 IGPs (Interior Gateway Protocols), 161 IGRP (Interior Gateway Routing Protocol), 253 default timers, modifying, 255 delay, 256-257 holddown, 255 load, 259 metrics. 255 modifying, 256-257

process domains, 252 redistribution into RIP, configuring, 645-646 reliability, 258-259 similarities to RIP, 251 timers 90-second, 254 sleeptime, 255 **Implicit Acknowledgments**, 359 implicit acknowledgments, 364 implicit deny any filter, 777 improving SPF efficiency on IS-IS networks, 573-574 InfTransDelay, 366 Init state (OSPF neighbors), 354 input events, 273 for OSPF interface state machine, 350 for OSPF neighbors, 356-357 inter-area paths, 391 Inter-Area Prefix LSAs, 486-487 Inter-Area Router LSAs, 487 inter-area summarization, 435 inter-area traffic, 369 **Inter-Domain Routing Protocol** Information TLV, 551 Interface ID, 53 interface state machine (OSPF), 348-349 input events, 350 interfaces, OSPF, 344 data structure, 344-348 input events, 350 states, 348-349 interface-specific summarization, 653 interior routes, 252 Intermediate System Neighbors TLV, 549 internal routers. 369 internal routes, 532 Internet laver (TCP/IP), 6 internetwork IP addresses, 17-18 intra-area paths, 391 Intra-Area Prefix LSAs, 491-493 intra-area traffic, 369 **Intradomain Routing Protocol Discriminator**, 535 invalid timers **IGRP**, 254 RIP. 171 invalid updates, sources of, 210

inverse masks, 784-785 ip access-group command, 792-793 ip accounting access-violations command, 801 ip address command, 45, 193 **IP Address field** RIP, 173 RIPv2.203 IP addresses, 16-17 bitcount format, 24 dotted decimal format, 24 dotted-decimal format, 17 first octet rule. 18-20 hexadecimal format, 24 internetworks, 17 masks, 20-21 prefix lists, 798 reverse ARP. 36 RIP. 173 subnet masks, troubleshooting, 29 subnets, 22-24, 27-28 designing, 24–26 summary routes, 94 IP packets, 7 flags, 10 Fragment Offset field, 11 Header Checksum field, 13 header length, 8 identifiers, 10 Options field, 14-16 Protocol field, 13 TOS (Type of Service), 8 total length, 10 TTL (Time to Live) field, 12 versions of, 8 ip cef command, 123 ip classless command, 682, 698 ip default-network command, 687-690, 698 **IP External Reachability TLV, 551** U/D bit, 556 **IP External Routes TLV, 291–293 IP Interface Address TLV, 545** IP Internal Reachability TLV, 550–551 U/D bit, 556 IP Internal Routes TLV, 290-291 ip load-sharing, 123 ip load-sharing command, 123

ip load-sharing per-packet command, 104 ip netmask-format, 24 ip netmask-format command, 24, 46 ip ospf cost command, 389 ip ospf dead-interval command, 338 ip ospf priority command, 346 ip ospf transmit-delay command, 346 ip policy route-map command, 737, 743 ip proxy-arp command, 46, 123 ip redirects command, 46 ip rip triggered command, 190 ip route command, 123 ip route-cache command, 123 ip router isis command, 574 **IP-specific TLV fields**, 290 **IPv4.8** configuring on IS-IS, 574-579 depletion of, 49 static routes, configuring, 85-89 **IPv6.8** address representation, 50-51 anycast addresses, 55-56 configuring on IS-IS, 591-595 default-information originate command, default route configuration, 695-697 double colon representation, 51 embedded IPv4 addresses, 58 extension headers, 61-63 failed routes, tracing, 120-122 floating static routes, 100-101 global unicast addresses, 53 identifying address types, 54 local unicast addresses, 55 modifying static entries on replaced routers, 116 - 120multicast addresses, 56-57 NDP. 64-65 address autoconfiguration, 71-73 Duplicate Address Detection, 73-74 messages, 65 Neighbor Address Resolution, 74-75 Neighbor Unreachability Detection, 76-77 privacy addresses, 75-76 router discovery, 70-71 need for, 50 packet header format, 58-60

prefixes, 52 redistribution with route tags, 759-760 RIPng, 212 configuring, 224-232 next-hop route entries, 214 route summarization, 235 route filtering, 704-705 routing with IS-IS, 560 static routes, configuring, 90-94 unspecified addresses, 52 ipv6 cef command, 123 ipv6 nd prefix command, 71 IPv6 Prefix field (RIPng messages), 214 ipv6 route command, 123 ipv6 unicast-routing command, 123 IS (intermediate system), 515 IS-IS (intermediate System-to-Intermediate System), 513 adjacencies, 517 troubleshooting, 607-610 areas, 516 authentication, configuring, 587-591 extensions 3-way handshaking, 555 domain-wide prefix distribution, 556-557 Dynamic Hostname Exchange, 562 IPv6 routing, 560 mesh groups, 566–571 Multi Topology routing, 562–564 wide metrics, 558 flooding delay, 571-572 controlling, 572-573 IPv4, configuring, 574-579 IPv6, configuring, 591-595 layered network architecture, 521 subnetwork dependent functions, 521-526 subnetwork independent functions, 526-534 link-state database displaying, 529-530 troubleshooting, 607, 610-614 LSPs, 546 fields, 546-547 Inter-Domain Routing Protocol Information TLV, 551

Intermediate System Neighbors TLV, 549 IP External Reachability TLV, 551 IP Internal Reachability TLV, 550-551 TLVs, 547-548 multiple area addresses, configuring, 581-584 multiple L1 areas, configuring, 604-606 multiple topology mode, configuring, 596-598 neighbor table, displaying, 523 NETs, 519 format, 519-520 selecting, 520 on NBMA networks, troubleshooting, 615-619 **PDUs** format, 534 header fields, 535-536 Hello PDU format, 539 Hello PDUs, 541-545 IS-IS LSPs, 546-551 IS-IS Sequence Number PDU format, 552-553 TLV fields, 536-539 redistribution into RIP/RIPng, 663-669 route leaking, configuring, 598-603 route summarization, configuring, 585-587 router types, configuring, 579-581 similarities with OSPF, 514 SNPs, 527 SPF efficiency, improving, 573-574 System ID, 519 troubleshooting, 606 virtual link support, 518 isis lsp-interval command, 572 **IS-IS Sequence Number PDUs**, 552 LSP Entries TLV, 553

J–K

Jacobson, Van, 145

Kahn, Bob, 5, 49 key chains, configuring for RIPv2 authentication, 223 keywords for ACL configuration, 796–797

L1 LSPs, TLVs, 547 L1 routers, 517 L1/L2 routers, 517 L2 LSPs, TLVs, 548 L2 routers, 517 LAN Hellos, 540 layered network architecture, IS-IS, 521-534 Level 3 Routing, 162 linear sequence number space, 149–150 link costs, 155 Link LSAs, 489, 491 Link State Acknowledgment packets (OSPF), 402 link state refresh process, 376 Link State Request packets (OSPF), 400 Link State Update packets (OSPF), 401 link-local unicast addresses, 55 links, OSPF, 344 link-state advertisements, see LSAs link-state database, 147, 154-156, 336, 363, 374 IS-IS displaying, 529-530 troubleshooting, 607, 610-614 LSA group pacing, 377 link-state routing protocols, 146, 262 areas. 160-162 Dijkstra's algorithm, 156–157 router adaptation, 157-159 flooding, 147 sequence numbers, 148–153 IS-IS. See IS-IS LSAs. 146-147 aging process, 153–154 OSPF. See OSPF neighbor discovery, 147 route filtering, 702 LIRs (Local Internet Registries), 54 load (IGRP), 259 load balancing, 137, 175 unequal-cost, EIGRP configuration, 299-302 load sharing CEF, 103-104 configuring, 102 maximum paths, EIGRP configuration, 302-304 per destination, 103-105, 301

per packet enabling, 104 process switching, 105-106 Loading state (OSPF neighbors), 354 local computations, 273 local unicast addresses, 55 lollipop-shaped sequence number space, 152-153 lookups classless, 682 recursive, 107-109 loopback interfaces, 337, 340 LSAs (link-state advertisements), 146-147, 336, 402, 702 acknowledgments, 359 during flooding process, 364-366 aging process, 153-154 ASBR Summary LSAs, 382 Autonomous System External LSAs, 408-409 External Attributes LSAs, 385 filtering, OSPF configuration, 441 flooding, 147, 363, 366 checksum, 366 sequence numbers, 148-150, 152-153 Group Membership LSAs, 385 group pacing, 377 header format, 403 Network LSAs, 379-381, 406 Network Summary LSAs, 381-382, 407-408 NSSA External LSAs, 385, 409 Opaque LSAs, 385 Options field, 410 OSPFv3, 481-483 format, 484 Inter-Area AS-External LSAs. 488–489 Inter-Area Prefix LSAs, 486–487 Inter-Area Router LSAs, 487 Intra-Area Prefix LSAs, 491–493 Link LSAs, 489-491 Network LSAs, 486 Router LSAs, 484-486 Router LSAs, 378-379, 403-406 sequence numbers, 367 types of, 377 LSP Entries TLV, 553 lsp-gen-interval command, 572 LSPs ATT, 518 flooding delays, 571–573 controlling, 572-573

Μ

MAC addresses, ARP, 31 MAC-to-EUI64 conversion, 72-73 masks, 176. See also subnet masks octet boundaries, 25-27 MaxAge timer. link state refresh. 376 maximum-paths command, 393 MD5, 211 mechanical protocols (TCP/IP), 6 medium internetworks, 18 medium networks, 18 mesh groups, 566-571 messages ICMP, Echo Request/Reply, 39-40 NDP, 65 OSPFv3, 479-480 RIP, 172-175 RIPng, 213-214 RIPv2, 201-204 Metric field RIP. 173 RIPng, 214 metric weights command, 268 metrics, 84, 133. See also administrative distance and redistribution. 633 bandwidth, 134-135 cost, 135, 155, 345, 389 delay, 135 **EIGRP**, 270 delay, 268 FC. 267 FD, 267, 270 feasible successors, 267 variance. 300 hop-count, 134 **IGRP**, 255 default metric, calculating, 260-261 load, 259 modifying, 256 reliability, 259 redistribution, configuring, 643-644 reliability, 135 RIP, 170, 187-190 RIPng, adjusting, 233-235 triggered updates, 144

metric-style wide command, 560 MF bit (More Fragments), 11 microflows, 59 migrating to new routing protocols, 711-716 minimizing impact of updates on RIP. 190-193 minimumLSPTransmissionInterval, 528 misconfigured OSPF summarization, troubleshooting, 463-466 missing EIGRP neighbors, troubleshooting, 318-323 missing route table entries, 83 modifying cost metric, 345 IGRP default metrics, 256-257 IGRP default timers, 255 RouterDeadInterval, 338 More Fragments (MF) bit. 11 MOSPF (Multicast OSPF), 385 MT (Multi Topology) routing, 562-564 MTU (Maximum Transmission Unit), 10 IP packets, 10 multiaccess, 446 multicast addresses, 56-57 multicast flow timer, 265 multiple area addresses, configuring on IS-IS, 581-584 multiple EIGRP processes, configuring, 305–306 multiple L1 areas, IS-IS configuration, 604-606 multiple topology mode, IS-IS configuration, 596-598 mutual redistribution, 657, 701 at multiple redistribution points, 716-722

Ν

NA (Neighbor Advertisement) messages, 65 format, 68 named ACLs, 780, 797 NAT (Network Address Translation), 49 NBMA networks, 340 IS-IS, troubleshooting, 615–619 OSPF, configuring, 446–454, 500–505 NDP (Neighbor Discovery Protocol), 64–65 address autoconfiguration, MAC-to-EUI64 conversion, 71–73 Duplicate Address Detection, 73–74 messages, 65–66 Neighbor Address Resolution, 74–75 neighbor discovery, 70–71 Neighbor Unreachability Detection, 76–77 privacy addresses, 75–76 Neighbor Address Resolution, 74–75 neighbor command, 193

neighbor state machine (OSPF), 353-357 neighbor table, 337 EIGRP. 266 Neighbor Unreachability Detection, 76–77 neighbors, 138 adjacencies formation of, 351 troubleshooting, 456-458 discovery/recovery adjacencies, 147 EIGRP. 265-266 EIGRP, adjacencies, 267 IS-IS, 522-523 **OSPF**, 350 adjacency building process, 358-362 data structure, 351-353 input events, 356-357 **NETs (Network Entity Titles)** format, 519 selecting, 520 network area command, 412-413 network command, 178, 194 Network LSAs, 379, 406, 486 Network Summary LSAs, 382, 407–408 Next Header field (IPv6 packets), 60 Next Hop field (RIPv2), 203 next-hop addresses on replaced routers, troubleshooting, 116-120 next-hop route entries (RIPng), 214 NLA (Next-Level Aggregator), 53 no ip proxy-arp command, 36 no ip redirects command, 40 nonperiodic updates, 262 not-so-stubby areas, 387-389 NPDUs (Network Protocol Data Units), 515 NS (Neighbor Solicitation) messages, 65 NS messages, format, 67 NSSA External LSAs, 385, 409 NSSAs (not-so-stubby areas), 388-389 configuring, 428-434 null interface, 656

numbering ACL filter layers, 778–780 numbering systems binary, 769–770 hexadecimal, 769–773 place values, 769

0

octets, 770-773 binary, 770 boundary subnet masks, 25-27 hexadecimal, 771-772 subnetting, 26 **ODR** (On-Demand Routing) CDP, 680-681 configuring, 697 redistribution, 697 offset lists, RIP, 189 offset-list command, 187, 194 OL (Overload) bit, 528 opaque LSAs, 385 operation of OSPFv3, 477 Operation field (ARP packets), 33-34 operators Boolean AND function, 21, 784-785 Boolean OR function, 784 optical protocols, 6 **Options field** IP packets, 14-16 LSAs, 410 **TCP.44 OSPF** (Open Shortest Path First). See also OSPFv3 ABRs. 369 address summarization, configuring, 435-440 adjacencies, 336-337 formation of, decision points, 357 troubleshooting, 456-458 areas, 367 Area ID. 368 backbone, 369 maximum size of, 369 not-so-stubby areas, 387-389 partitioned areas, 371 path types, 391 stub areas. 386 totally stubby areas, 387 traffic types, 369

area-wide problems, troubleshooting, 459 **ASBRs**, 370 authentication, 393 configuring, 441-444 backbone routers, 370 BDRs. 342 election process, 342-344 broadcast networks, 339 configuring, 411-413 on NBMA networks, 446-454 over demand circuits. 454-455 cost metric, modifying, 345 DD packets, 358 Domain Name Service lookups, configuring, 417-418 DRs. 341 election process, 342-344 features of, 335 Hello packets, 338-339 Hello protocol, 338 interface state machine, 348-349 input events, 350 interfaces, data structure, 344-348 internal routers, 369 isolated areas, troubleshooting, 460-463 link state database, 374 LSA group pacing, 377 link state refresh process, 376 link-state database, 336, 363 links, 344 loopback interfaces, 337 LSAs, 402 ASBR Summary LSAs, 382 Autonomous System External LSAs, 408-409 External Attributes LSAs. 385 filtering, 441 flooding process, 363 Group Membership LSAs, 385 group pacing, 377 header format, 403 Network LSAs, 379-381, 406 Network Summary LSAs, 381–382, 407-408 NSSA External LSAs, 385, 409 Opaque LSAs, 385 Options field, 410

Router LSAs, 378-379, 403-406 sequence numbers, 367 types of, 377 metrics, cost, 345, 389 misconfigured summarization, troubleshooting, 463-466 **MOSPF. 385** NBMA networks, 340 neighbor table, 337 neighbors, 350 data structure. 351-353 input events, 356-357 state machine, 353-357 NSSAs, 388-389 configuring, 428-434 over demand circuits, 393 oversubscription, 394 packets, 395-396 Database Description packets, 399–400 header format, 396-398 Hello packets, 398-399 Link State Acknowledgment packets, 402 Link State Request packets, 400 Link State Update packets, 401 point-to-multipoint networks, 340 point-to-point networks, 339 PollInterval, 351 presumption of reachability, 394 pseudonodes, 341 redistribution into EIGRP, configuring, 646-651 reference bandwidth, 345 refresh process versus IS-IS Update process, 526 route table entries, lookups, 393 Router IDs, 337 configuring, 415-417 RouterDeadInterval, 338 routing table entries destination types, 390-391 path types, 391-392 secondary addresses, configuring, 418-422 similarities with IS-IS, 514 stub areas, configuring, 423-426 stub networks, 340 totally stubby areas, configuring, 426, 428 transit networks, 340

troubleshooting, 455-456 virtual links, 340, 373 configuring, 374, 444-445 **OSPFv3, 477** configuring, 494-497 Frame-Relay mapping, 506-509 LSAs. 481-483 AS-External LSAs, 488-489 format, 484 Inter-Area Prefix LSAs, 486-487 Inter-Area Router LSAs, 487 Intra-Area Prefix LSAs, 491-493 Link LSAs, 489-491 Network LSAs, 486 Router LSAs, 484, 486 messages, 479-480 multiple instances on a link, configuring, 499 on NBMA networks, configuring, 500-505 operation, 477 redistribution into RIPng, 657-663 stub areas configuring, 497-498 troubleshooting, 506 versus OSPFv2, 478-479 out keyword, 706 output-delay command, 193-194 oversubscription, 394

Ρ

packet filtering routers, 800 packets, 34 ARP, 30-34 Hardware Address Length field, 33 Hardware Type field, 33 Operation field, 33–34 Protocol Address Length field, 33 EIGRP header format, 288-289 Hello, 265 sequence numbers, 264 TLVs, 289-293 fragments, processing through ACLs, 787 Hello (OSPF), 338-339 ICMP, 37-39 Echo Reply, 39 Echo Request, 39

redirect, 40 Router Advertisement, 40 Router Selection, 40 IP.7 flags, 10 Fragment Offset field, 11 Header Checksum field, 13 header length, 8 identifiers, 10 Options field, 14–16 Protocol field, 13 TOS (Type of Service), 8 total length, 10 TTL field, 12 IPv6, 58 Destination Address field, 60 Flow Label field, 59 Hop Limit field, 60 Next Header field, 60 Payload Length field, 60 Source Address field, 60 Traffic Class field, 59 LSAs, 402 acknowledgment during flooding process, 364-366 ASBR Summary LSAs. 382 AS-External LSAs, 488-489 Autonomous System External LSAs, 408-409 External Attributes LSAs, 385 Group Membership LSAs, 385 header format, 403 Inter-Area Prefix LSAs, 486-487 Inter-Area Router LSAs, 487 Intra-Area Prefix LSAs, 491-493 Link LSAs. 489-491 Network LSAs, 379-381, 406, 486 Network Summary LSAs, 381-382, 407-408 NSSA External LSAs, 385, 409 Opaque LSAs, 385 Options field, 410 OSPFv3, 481-484 Router LSAs, 378-379, 403-406, 484-486 sequence numbers, 367 types of, 377

OSPF. 395-396 Database Description, 358 Database Description packets, 399-400 header format, 396-398 Hello packets, 398–399 Link State Acknowledgment packets, 402 Link State Request packets, 400 Link State Update packets, 401 PDUs. See PDUs (Protocol Data Units) Padding TLV, 543 parameters of extended IP ACLs, 786-787 of reflexive ACLs, 794 Partial Route Calculation, 573 partial updates, 262 partitioned areas, 371 passive interfaces, configuring, 181-182 passive state, 273 passive-interface command, 182, 194 path types (OSPF), 391-392 Payload Length field (IPv6 packets), 60 P-bit, 388 PDUs (Protocol Data Units), 515 format, 534 header fields, 535-536 Hello PDUs Area Addresses TLV, 542-543 Authentication Information TLV, 544 fields, 541 format, 539 Intermediate System Neighbors TLV, 543 IP Interface Address TLV, 545 Padding TLV, 543 Protocols Supported TLV, 545 IS-IS LSPs. 546 fields. 546-547 Inter-Domain Routing Protocol Information TLV, 551 Intermediate System Neighbors TLV, 549 IP External Reachability TLV, 551 IP Internal Reachability TLV, 550-551 TLVs, 547-548 IS-IS Sequence Number PDU format, 552 LSP Entries TLV, 553 TLV fields, 536-539 per destination load sharing, 105, 301 CEF, 103-104

per packet load sharing enabling, 104 process switching, 105-106 periodic updates, 138 Perlman, Radia, 152, 514 PHB (Per-Hop Behavior), 9 physical layer (TCP/IP), 6 place values of numbering systems, 769 placement of ACLs, 799 point-to-multipoint networks, 340 point-to-point connections, TCP, 41 point-to-point Hellos, 540 point-to-point networks, 339 policy routing, 731 and OoS, 744-747 and redistribution, 747-751 case study, 737-40 match commands, 733 set commands, 734 standard IP access lists, case study, 740-743 PollInterval, 351 port numbers, 42 ports sockets, 43 **TCP**, 43 Prefix Length field (RIPng messages), 214 prefix lists, 798 preparing for CCIE exam, 803-804 certification path, 805 exam day, 807 hands-on experience, 805 study materials, 805-807 training classes, 804 presumption of reachability, 394 privacy addresses, 75-76 procedural protocols, 6 process domains, 252 process switching, 105-106 promiscuous ARP, 35-36 Protocol Address Length field (ARP packets), 33 protocol conflicts, troubleshooting, 112, 115-116 Protocol field, 13 protocol migration, case study, 711-716 protocol-dependent modules, 264 **Protocols Supported TLV, 545** proxy ARP, 35-36 resolving protocol conflicts, 115

pseudonodes, 341 PSNPs (Partial SNPs), 527 552

Q-R

O Count. 266 **OoS and policy routing**, 744–747 queries, EIGRP, 264 query origin flags, 275 RA (Router Advertisement) messages, 65-66 RARP (Reverse ARP), 36 recursive table lookups, 107-109 Redirect messages, 65 format, 69 redirects (ICMP), 40 redistribute connected command, 665 redistribute eigrp command, 754 redistribution administrative distances, 633-639 and policy routing, 747-751 and summarization, 652-657 case study, 708-710 classless to classful protocols, 639-640 unmatching masks, 641–642 configuring, 642 conflicting metrics, 633 convergence after router reboot, 635-637 EIGRP into OSPF, 656 configuring, 646-651 IGRP into RIP, configuring, 645-646 IPv6 addresses with route maps, 759-760 IS-IS into RIP/RIPng, 663-669 match commands, 733 metrics, configuring, 643-644 mutual redistribution, 701 at multiple redistribution points, 716-722 of default routes, 693 of default static routes, 684-686 of ODR-discovered routes, 697 of static routes, 669-671 into dynamic routing protocols, 632 of static routes into OSPF, 631 OSPFv3 into RIPng, 657-663

route feedback, 701 route tagging, 752-758 tagged routes, filtering, 757 routing loops, 636-639 set commands, 733 SIN routing, 632 reference bandwidth, 345 reflexive ACLs, 794 example, 795-796 parameters, 794 reliability as IGRP metric, 135, 258-259 reliable multicast, 264 remarks, adding to ACLs, 783-784 replaced routers, troubleshooting next-hop addresses, 116-120 replies EIGRP. 264 gratuitous ARP, 36 ICMP, 39 RIP. 170 representation of IPv6 addresses, 50 double colon, 51 prefixes, 52 Request messages (RIP), 170, 174–175 requests **ARP. 30** EIGRP, 264 gratuitous ARP, 36 ICMP, 39 RIP, 170 Reserved field, TCP, 43 Response messages, RIP, 170 reverse ARP, 36 reverse routes, 141 **RFCs, ICMP-related, 37 RIB** (routing information base). See route tables RIP (Routing Information Protocol), 169, 172. See also RIPng; RIPv1; RIPv2 classful routing, 175-178 subnetting, 176 summarization, 177 configuring, 178-180 discontiguous subnets, 184-187 metrics, 187 equal-cost load balancing, 175

hop counts, 170 messages, 172-173 metrics, configuring, 187-190 offset lists, 189 passive interfaces, configuring, 181-182 redistribution into IGRP, configuring, 645-646 redistribution into IS-IS, 663-669 replies, 170 Request messages, 174-175 requests, 170 silent hosts, 172 similarities to IGRP, 251 timers, 170-172 triggered updates, 172 troubleshooting, 193 updates minimizing impact of, 190-193 unicast, configuring, 182-184 **RIP JITTER variable, 170 RIPng** (Routing Information Protocol next generation), 212 authentication, 213 configuring, 224-232 global parameters, configuring, 232-233 message format, 213-214 metrics, adjusting, 233-235 misconfigured VLSM, troubleshooting, 236-242 next-hop route entries, 214 processes, displaying, 228 redistribution into IS-IS. 663-669 into OSPFv3. 657-663 route summarization, 235 RIPv1, compatibility with RIPv2, 205 **RIPv2, 201** authentication, 210-212 configuring, 222-224 compability switches, 215-217 compatibility with RIPv1, 205 configuring, 214 messages, 202-204 misconfigured VLSM, troubleshooting, 236-242 similarity to RIPng, 213 summarization, 220-222 VLSM, 218-220

RIRs (Regional Internet Registries), 54 route feedback, 701 route filtering, 701 case study, 708-709 filtering by routing process, case study, 710 specific routes, filtering, 703-708 tagged routes, filtering, 757 route flapping, 135 route invalidation timers, 140-141 route leaking, 556, 601 IS-IS configuration, 598-603 route lookups, classless, 205-206 route maps, 731 configuring, 734, 736 editing, 735 redistribution of IPv6 addresses, 759-760 sequence number, configuring, 734–735 route redistribution. See redistribution route summarization. See summarization route tables. 81 administrative distance, 98 columns, 82 entries debugging, 96 of static routes, 89 floating static routes, IPv6, 100-101 metrics, 84 missing entries, 83 static routes configuring, 84–94 creating alternative routes, 96–97 floating static routes, 97–100 load sharing, configuring, 102–104 recursive table lookups, 107-109 summarizing, 95 troubleshooting, 109-112 Route Tag field (RIPng messages), 214 Route Tag field (RIPv2), 202 route tagging, 722, 752-758 Router Advertisement packets (ICMP), 40 router command, 179 Router IDs, 337 configuring, 415-417 Router LSAs, 378, 403-406, 484-486 router odr command, 697-698 router preferences, setting with administrative distance, 722-723

router rip command, 178, 194 Router Selection packets (ICMP), 40 RouterDeadInterval, 338 routers

boundary routers, 177–178 configuring on IS-IS, 579–581 IS-IS designated routers, 523–524, 526 hold time, 522 System ID, 519

"routing by rumor," 137–140 routing domains versus process domains, 252 Routing Information Protocol. *See* RIP routing loops

counting to infinity, 143-144 in redistributed protocol environments, 636-639 troubleshooting, 114 routing policies, 701 routing protocols classless, 206 redistribution into classful domains, 639-642 distance vector, 137 asynchronous updates, 145-146 characteristics of, 138–139 counting to infinity, 143-144 holddown timers, 144-145 route invalidation timers, 140-141 routing by rumor, 139-140 split horizon, 141 triggered updates, 144 link state, 146 areas, 160 autonomous systems, 160–162 Dijkstra's algorithm, 156–159 flooding, 147-153 LSAs, 146-147 neighbor discovery, 147 metrics, 133 bandwidth, 134-135 cost, 135 delay, 135 hop count, 134 reliability, 135 selecting, 162-164

routing table entries (OSPF) destination types, 390–391 lookups, 393 path types, 391–392 RS (Router Solicitation) messages, 65–67 RTO (retransmission timeout), 265–266 RTP (Reliable Transport Protocol), 264

S

Scholten, C.S., 266 secondary addresses OSPF configuration, 418-422 RIP, 187 security, authentication configuring on EIGRP, 316-317 configuring on IS-IS, 587-591 OSPF configuration, 393, 441-444 RIPv2, 210-212, 222-224 selecting NETs. 520 routing protocols, 162-164 Sequence Number field (TCP), 43 sequence numbers, 148-149, 366-367, 734-735, 781, 786 circular sequence number space, 150 EIGRP. 264 linear sequence number space, 149-150 lollipop-shaped sequence number space, 152 - 153**TCP.43** sequentiality of access list filters, importance of, 778 set ip next-hop verify-availability command, 738 shortest path first protocols. See link-state routing protocols show arp command, 34 show cdp command, 90 show cdp neighbor detail command, 123 show clns is-neighbors command, 608 show clns is-neighbors detail command, 597 show interface command, 256 show ip access-list command, 800 show ip accounting access-violations command, 801 show ip cef command, 123 show ip eigrp topology command, 268

show ip osfp interface command, 344 show ip ospf database command, 374 show ip ospf database nssa-external command, 409 show ip ospf neighbor command, 351-352 show ip route command, 83, 123 show ipv6 cef command, 123 show ipv6 cef detail command, 123 show ipv6 interface command, 123 show ipv6 rip command, 228 show ipv6 route command, 123 show isis database command, 529 SIA (stuck-in-active), 274 troubleshooting, 324-327 silent hosts, 172 Simple Internet Protocol (SIP), 8 SIN (ships in the night) routing, 632 SIP (Simple Internet Protocol), 8 site-local unicast addresses, 55 sizing IP packet headers, 8 sleeptime, IGRP, 255 small internetworks, 18 SNAP (subnetwork access protocol), 681 ARP encapsulation, 34 SNPA (Subnetwork Point of Attachment), 515 sockets. 43 solicited-node multicast addresses, 73 Source Address field (IPv6 packets), 60 source ports, TCP, 43 sources of invalid updates, 210 SPF efficiency, improving on IS-IS networks, 573-574 split horizon, 141 disabling, 722 resolving routing loops in redistributed environments, 637-639 with poisoned reverse, 142, 172 spoofing attacks, 799 SRTT (smooth round-trip time), 265 standard IP ACLs, 782–784 Boolean AND/OR functions, 784 inverse masks, 785 placement of, 799 policy routing configuration, 740-742 static default routes, 682 "don't care" bits, 683 static routes administrative distance, 98 configuring, 84

failed routes, tracing, 109-112 floating static routes, creating, 97-100 IPv4, configuring, 85-89 IPv6 configuring, 90–94 floating static routes, 100–101 troubleshooting on replaced routers, 116-120 load sharing CEF, 103-104 configuring, 102 per destination, 103 per packet, 105-106 policy routes, 731 policy routing match commands, 733 set commands, 734 protocol conflicts, resolving, 112, 115-116 recursive table lookups, 107-109 redistribution, 669-671 redistribution into dynamic routing protocols, 632 redistribution into OSPF, 631 summarizing, 95 troubleshooting, 109 static routing creating alternative routes, 96-97 per destination load sharing, 105 stub areas, 386, 497-498 configuring, 423-426 stub networks, 340 stub routers, 678 configuring on EIGRP, 309-315 ODR, 680 unreachable destinations, 678 stuck-in-active EIGRP neighbors, troubleshooting, 323-327 study materials for CCIE exam, 805-807 subinterfaces, 208 subnet, 177 subnet hiding, 177 Subnet ID field, 53 Subnet Mask field (RIPv2), 203 subnet masks, 22-24 octect boundaries, 25-27 troubleshooting, 29 unmatching, advertising, 641-642 VLSM, 206-209

subnets, 22-24, 27-28, 180

bitcount format, 24 classful routing protocols, 23 designing, 24-25 discontiguous, 85, 178 summarizing RIPv2 routes across, 220 - 222dotted decimal format, 24 hexadecimal format, 24 IP addresses, 24 number of required hosts, calculating, 25 RIP, classful routing, 176 subnetting, VLSM and RIPv2 routing, 218-220 troubleshooting, 236-242 subnetwork dependent functions of IS-IS lavered network architecture, 521 Decision process, 531-534 designated routers, 523-524, 526 neighbors, 522-523 Update process, 526-530 Subnetwork Independent sublaver (IS-IS), 521 sub-subnetting, 208 summarization, 677 address aggregation, 293-296 CIDR. 296-297 **EIGRP. 655** in redistributed environments, 652-657 interface-specific, 653 null interfaces, 657 of RIPv2 routes, disabling, 221 OSPF configuring, 435-440 troubleshooting, 463-466 RIP. 177 RIPng, 235 summary addresses, 677 summary routes, 94 summary-address command, 652 supernetting, 95 System ID (IS-IS), 519 system routes, 252

Т

TCP (Transmission Control Protocol), 41-44 ACLs, 790 header information, 42 **TCP/IP** (Transmission Control Protocol/Internet Protocol), 5 application layer, 6 ARP. 33-34 proxy ARP, 36 data link layer, 6 host-to-host layer, 6, 41 TCP. 41-42. 44 UDP, 44-45 ICMP Echo Requests/Replies, 39 Internet layer, 6 physical layer, 6 three-way handshaking, 555 timers EIGRP, multicast flow timer, 265 holddown timers, 144-145 IGRP, 254-255 OSPF, group pacing timer, 377 RIP. 170-172 expiration timer, 171 route invalidation, 140-141 timers active time command, 275 timers basic command, 194 timing jitter, 145 TLA (Top Level Aggregator), 53 TLV (Type/Length/Value) fields, 70 general fields, 289 IP External Routes TLV, 291-293 IP Internal Reachability, U/D bit, 556 IP Internal Routes TLV, 290-291 IP-specific fields, 290 of IS-IS PDUs, 536-539 Area Addresses TLVs, 542–543 Authentication Information TLV, 544 Intermediate System Neighbors TLVs, 543 IP Interface Address TLV, 545 Padding TLV. 543 Protocols Supported TLV, 545

of IS-IS LSPs, 547-548 Inter-Domain Routing Protocol Information, 551 Intermediate System Neighbors, 549 IP External Reachability, 551 IP Internal Reachability, 550-551 topological table, contents of, 268 totally stubby areas, 387 configuring, 426, 428 trace command, 12 tracing failed routes, 109-112 IPv6, 120-122 traffic, load balancing, 137 Traffic Class field (IPv6 packets), 59 training classes for CCIE exam, 804 transit networks, 340 transition technologies, 58 triggered updates, 144 RIP, 172 troubleshooting **EIGRP. 317** missing neighbors, 318-323 stuck-in-active neighbors, 323-327 IS-IS, 606 adjacencies, 607-610 link-state database, 607, 610-614 on NBMA networks, 615-619 OSPF, 455-456 adjacencies, 456-458 area-wide problems, 459 isolated areas, 460-463 misconfigured summarization, 463-466 OSPFv3, Frame-Relay mapping, 506-509 RIP, 193 RIPng, misconfigured VLSM, 236–242 RIPv2, misconfigured VLSM, 236-242 static routes, 109 failed routes, 109–112 protocol conflicts, 112, 115-116 subnet masks, 29 TTL (Time to Live) field, 12 Type 1 external paths, 392 Type 2 external paths, 392 types of LSAs, 377 ASBR Summary LSAs, 382 External Attributes LSAs, 385 Group Membership LSAs, 385 Network LSAs, 379-381

Network Summary LSAs, 381–382 NSSA External LSAs, 385 Opaque LSAs, 385 Router LSAs, 378–379 **types of traffic in OSPF areas, 369**

U

U/D (Up/Down) bit, 556 **UDP** (User Datagram Protocol) ACLs, 791 header information, 44-45 unequal-cost load balancing, EIGRP configuration, 299-302 unequal-cost load sharing, 102 unicast addresses, 174 global addresses, 53 updates, configuring, 182-184 unreachable networks, 144 unspecified addresses, 52 Update process (IS-IS), 526-530 update timers, RIP, 172 updates EIGRP, 264 invalid, sources of, 210 minimizing impact of, 190-193 nonperiodic, 262 RIP, 172 uptime, 266 **Urgent Pointer field, TCP, 44** User Datagram Protocol. See UDP

V

variables, RIP_JITTER, 170 variance command, 300 verifying EIGRP stub router configuration, 311 Version field RIP, 173 RIPv2, 202 versions of IP, 8 viewing IS-IS link-state database, 529–530 IS-IS neighbor table, 523

virtual links, 340, 373

configuring, 374 IS-IS support, 518 OSPF, configuring, 444–445 VLSM (variable-length subnet masking), 206–209 and RIPv2 routing, 218–220 troubleshooting, 236–242

W-X-Y-Z

which-route command, 534 wide metrics, 558 Window Size field, TCP header, 43 windowing, TCP, 42